MIRA LAGO WEST COMMUNITY DEVELOPMENT DISTRICT

AGENDA PACKAGE

Monday, December 2, 2024, at 7:00 p.m. Meeting to be held at:

SouthShore Regional Library 15816 Beth Shields Way Ruskin, FL 33573



313 Campus St. Celebration, FL 34747 (407) 566-1935

Mira Lago West Community Development District

Board of Supervisors

Lennie Fine, Chairman Hector Ortiz, Vice Chairman Jennifer Parra, Assistant Secretary Sam Schmieder, Assistant Secretary Staff:

Jennifer Goldyn, Regional Director Kristee Cole, District Manager Scott Steady, District Counsel Stephen Brletic, District Engineer Matt Jones, Crosscreek Environmental

Meeting Agenda Monday, December 2, 2024 – 7:00 p.m.

1.	Call to Order and Roll Call
2.	Audience Comments on Agenda Items – Three- (3) Minute Time Limit
3.	Staff Reports
	A. Aquatic Maintenance Report
	B. Landscape Report
	C. District Counsel
	D. District Engineer
	E. District Manager
4.	Business Items
	A. Ratification of Stabilization and Restoration for Pond 8 Proposal
	B. Ratification of EGIS Insurance Proposal
	C. Ratification of Fiscal Year 2023 Final Audit
	D. Consideration of Resolution 2025-01, Designating Officers
5.	Business Administration
	A. Consideration of the Regular Meeting Minutes from August 5, 2024
	B. Consideration of July, August, September, and October 2024 Check Register Page 62
	C. Review of July, August, September, and October 2024 Financial Statements Page 124
6.	Supervisor Requests
7.	Adjournment

The next meeting is scheduled for Monday, March 3, 2025

MIRA LAGO WEST

Lake Report



Completed October 31th, 2024

By: Matt Jones



Pond 1



Pond 1 is healthy and thriving. No shoreline grasses or algae present. I did see a small amount of submersed vegetation that will be treated next visit. The fountain is working properly, and the water levels are back to normal.

Pond 2



No algae, shoreline grasses, or submersed vegetation present. The fountain was working properly and the water level looked normal.

Pond 3



Pond 3 looks great. No shoreline grasses or algae present.

Pond 4



No algae or shoreline grasses present. Overall, in great shape.

Pond 5



The alligator weed has been treated and is dead/dying. There are some submersed vegetation present that will be treated next visit.

Area 6





Area 6 looks healthy and thriving.

Pond 7





Small amount of algae present. No submersed vegetation present. There were some shoreline grasses that will be treated next visit. The fountain was also turned off while on-site, but I believe it was before the timer kicks on.

Pond 8





Water levels were above the mean high water mark. This is to be expected after the back to back hurricanes. No algae, submersed, or shoreline grasses present.

Pond 9



The area has grown in with beneficials as designed. Overall, in great shape.

Crosscreek Environmental Inc.

111 61st Street East Palmetto, FL 34221 admin@crosscreekenv.com

Date	Estimate #
10/14/2024	12323
PO#	

Name / Address

Mira Lago West CDD c/o Inframark 501 S. Falkenburg Rd, Unit C-3 Tampa, FL 33619

* Estimate Good For 30 Days

Description	Qty	Rate	Total
Pond #8 (1828 Mira Lago Circle) - Approximately 58 linear feet			
Stabilization & Restoration of eroded shoreline areas per previous onsite work	58	84.00	4,872.00
Scope Includes: * Backfill with compacted fill dirt to match exsisting slope utilizing pond sediment &			
menzi machine * Installation of 6-8" limestone rip rap on pond side of sloped fill dirt (approximately 1			
cubic yd per 4 linear ft) * Securing of rip rap utilizing adequate filter fabric * Securing of compacted fill dirt with coconut mesh matting			
* Sodding of all disturbed with sod to matching existing slope			
30% deposit due prior to commencement of work. Amount to be deducted from final invoice.			
**It will be the Owners responsibility to keep sod watered once Contract Work has been completed.			

Please sign and return if accepted Kristee Cols

Total

\$4,872.00

** All warranties exclude acts of God.

** There is a 3.5% fee for all payments made via credit card.

** All contracts over \$10,000.00 will receive a notice to owner (NTO).

Phone # (941) 479-7811

Fax # (941) 479-7812





Egis Insurance & Risk Advisors

Is pleased to provide a

Proposal of Insurance Coverage for:

Mira Lago West Community Development District

Please review the proposed insurance coverage terms and conditions carefully.

Written request to bind must be received prior to the effective date of coverage.

The brief description of coverage contained in this document is being provided as an accommodation only and is not intended to cover or describe all Coverage Agreement terms. For more complete and detailed information relating to the scope and limits of coverage, please refer directly to the Coverage Agreement documents. Specimen forms are available upon request.

About FIA

Florida Insurance Alliance ("FIA"), authorized and regulated by the Florida Office of Insurance Regulation, is a non-assessable, governmental insurance Trust. FIA was created in September 2011 at a time when a large number of Special Taxing Districts were having difficulty obtaining insurance.

Primarily, this was due to financial stability concerns and a perception that these small to mid-sized Districts had a disproportionate exposure to claims. Even districts that were claims free for years could not obtain coverage. FIA was created to fill this void with the goal of providing affordable insurance coverage to Special Taxing Districts. Today, FIA proudly serves and protects nearly 1,000 public entity members.

Competitive Advantage

FIA allows qualifying Public Entities to achieve broad, tailored coverages with a cost-effective insurance program. Additional program benefits include:

- Insure-to-value property limits with no coinsurance penalties
- First dollar coverage for "alleged" public official ethics violations
- Proactive in-house claims management and loss control department
- Risk management services including on-site loss control, property schedule verification and contract reviews
- Complimentary Property Appraisals
- Online Risk Management Education & Training portal
- Online HR & Benefits Support portal
- HR Hotline
- Safety Partners Matching Grant Program

How are FIA Members Protected?

FIA employs a conservative approach to risk management. Liability risk retained by FIA is fully funded prior to the policy term through member premiums. The remainder of the risk is transferred to reinsurers. FIA's primary reinsurers, Lloyds of London and Hudson Insurance Company, both have AM Best A XV (Excellent) ratings and surplus of \$2Billion or greater.

In the event of catastrophic property losses due to a Named Storm (i.e., hurricane), the program bears no risk as all losses are passed on to the reinsurers.

What Are Members Responsible For?

As a non-assessable Trust, our members are only responsible for two items:

- Annual Premiums
- Individual Member Deductibles

FIA Bylaws prohibit any assessments or other fees.

Additional information regarding FIA and our member services can be found at www.fia360.org.

Quotation being provided for:

Mira Lago West Community Development District c/o Inframark Management Services - Celebration 313 Campus Street Celebration, FL 34747

Term: October 1, 2024 to October 1, 2025

Quote Number: 100124634

PROPERTY COVERAGE

SCHEDULE OF COVERAGES AND LIMITS OF COVERAGE

COVERED PROPERTY	
Total Insured Values –Building and Contents – Per Schedule on file totalling	Not Included
Loss of Business Income	Not Included
Additional Expense	Not Included
Inland Marine	
Scheduled Inland Marine	Not Included

It is agreed to include automatically under this Insurance the interest of mortgagees and loss payees where applicable without advice.

	<u>Valuation</u>	<u>Coinsurance</u>
Property	Replacement Cost	None
Inland Marine	Actual Cash Value	None

DEDUCTIBLES:	Not Applicable	Per Occurrence, All other Perils, Building & Contents and	
		Extensions of Coverage.	
	Not Applicable	Total Insured Values per building, including vehicle	
		values, for "Named Storm" at each affected location	
		throughout Florida subject to a minimum of Not	
		Applicable per occurrence, per Named Insured.	
	Per Attached Schedule	Inland Marine	

Special Property Coverages			
<u>Coverage</u>	<u>Deductibles</u>	<u>Limit</u>	
Earth Movement	Not Applicable	Not Included	
Flood	Not Applicable	Not Included	
Boiler & Machinery	Not Applicable	Not Included	
TRIA		Not Included	

^{*}Except for Zones A & V see page 8 (Terms and Conditions) excess of NFIP, whether purchased or not

TOTAL PROPERTY PREMIUM

Not Included

Extensions of Coverage

If marked with an "X" we will cover the following EXTENSIONS OF COVERAGE under this Agreement, These limits of liability do not increase any other applicable limit of liability.

(X)	Code	Extension of Coverage	Limit of Liability
	А	Accounts Receivable	\$500,000 in any one occurrence
	В	Animals	\$1,000 any one Animal \$5,000 Annual Aggregate in any one agreement period
	С	Buildings Under Construction	As declared on Property Schedule, except new buildings being erected at sites other than a covered location which is limited to \$250,000 estimated final contract value any one construction project.
	D	Debris Removal Expense	\$250,000 per insured or 25% of loss, whichever is greater
	E	Demolition Cost, Operation of Building Laws and Increased Cost of Construction	\$500,000 in any one occurrence
	F	Duty to Defend	\$100,000 any one occurrence
	G	Errors and Omissions	\$250,000 in any one occurrence
	Н	Expediting Expenses	\$250,000 in any one occurrence
	1	Fire Department Charges	\$50,000 in any one occurrence
	J	Fungus Cleanup Expense	\$50,000 in the annual aggregate in any one occurrence
	К	Lawns, Plants, Trees and Shrubs	\$50,000 in any one occurrence
	L	Leasehold Interest	Included
	М	Air Conditioning Systems	Included
	N	New locations of current Insureds	\$1,000,000 in any one occurrence for up to 90 days, except 60 days for Dade, Broward, Palm Beach from the date such new location(s) is first purchased, rented or occupied whichever is earlier. Monroe County on prior submit basis only
	0	Personal property of Employees	\$500,000 in any one occurrence
	Р	Pollution Cleanup Expense	\$50,000 in any one occurrence
	Q	Professional Fees	\$50,000 in any one occurrence
	R	Recertification of Equipment	Included
	S	Service Interruption Coverage	\$500,000 in any one occurrence
	Т	Transit	\$1,000,000 in any one occurrence
	U	Vehicles as Scheduled Property	Included
	V	Preservation of Property	\$250,000 in any one occurrence
	W	Property at Miscellaneous Unnamed Locations	\$250,000 in any one occurrence
	Х	Piers, docs and wharves as Scheduled Property	Included on a prior submit basis only

Υ	Glass and Sanitary Fittings Extension	\$25,000 any one occurrence
Z	Ingress / Egress	45 Consecutive Days
AA	Lock and Key Replacement	\$2,500 any one occurrence
BB	Awnings, Gutters and Downspouts	Included
СС	Civil or Military Authority	45 Consecutive days and one mile

CRIME COVERAGE

<u>Description</u> Forgery and Alteration	<u>Limit</u> Not Included	<u>Deductible</u> Not Included
Theft, Disappearance or Destruction	Not Included	Not Included
Computer Fraud including Funds Transfer Fraud	Not Included	Not Included
Employee Dishonesty, including faithful performance, per loss	Not Included	Not Included

AUTOMOBILE COVERAGE

Coverages	Covered Autos	Limit	Premium
Covered Autos Liability	8,9	\$1,000,000	Included
Personal Injury Protection	N/A		Not Included
Auto Medical Payments	N/A		Not Included
Uninsured Motorists including Underinsured Motorists	N/A		Not Included
Physical Damage Comprehensive Coverage	N/A	Actual Cash Value Or Cost Of Repair, Whichever Is Less, Minus Applicable Deductible (See Attached Schedule) For Each Covered Auto, But No Deductible Applies To Loss Caused By Fire or Lightning. See item Four for Hired or Borrowed Autos.	Not Included
Physical Damage Specified Causes of Loss Coverage	N/A	Actual Cash Value Or Cost Of Repair, Whichever Is Less, Minus Applicable Deductible (See Attached Schedule) For Each Covered Auto For Loss Caused By Mischief Or Vandalism See item Four for Hired or Borrowed Autos.	Not Included
Physical Damage Collision Coverage	N/A	Actual Cash Value Or Cost Of Repair, Whichever Is Less, Minus Applicable Deductible (See Attached Schedule) For Each Covered Auto See item Four for Hired or Borrowed Autos.	Not Included
Physical Damage Towing And Labor	N/A	\$0 For Each Disablement Of A Private Passenger Auto	Not Included

GENERAL LIABILITY COVERAGE (Occurrence Basis)

Bodily Injury and Property Damage Limit \$1,000,000

Personal Injury and Advertising Injury Included

Products & Completed Operations Aggregate Limit Included

Employee Benefits Liability Limit, per person \$1,000,000

Herbicide & Pesticide Aggregate Limit \$1,000,000

Medical Payments Limit \$5,000

Fire Damage Limit Included

No fault Sewer Backup Limit \$25,000/\$250,000

General Liability Deductible \$0

PUBLIC OFFICIALS AND EMPLOYMENT PRACTICES LIABILITY (Claims Made)

Public Officials and Employment Practices Liability Limit Per Claim \$1,000,000

Aggregate \$2,000,000

Public Officials and Employment Practices Liability Deductible \$0

Supplemental Payments: Pre-termination \$2,500 per employee - \$5,000 annual aggregate. Non-Monetary \$100,000 aggregate.

Cyber Liability sublimit included under POL/EPLI

Media Content Services Liability
Network Security Liability
Privacy Liability
First Party Extortion Threat
First Party Crisis Management
First Party Business Interruption

Limit: \$100,000 each claim/annual aggregate

Fraudulent Instruction: \$25,000



PREMIUM SUMMARY

Mira Lago West Community Development District c/o Inframark Management Services - Celebration 313 Campus Street Celebration, FL 34747

Term: October 1, 2024 to October 1, 2025

Quote Number: 100124634

PREMIUM BREAKDOWN

TOTAL PREMIUM DUE	\$6,866
Deadly Weapon Protection Coverage	Not Included
Public Officials and Employment Practices Liability	\$3,270
General Liability	\$3,596
Auto Physical Damage	Not Included
Hired Non-Owned Auto	Included
Automobile Liability	Not Included
Crime	Not Included
Property (Including Scheduled Inland Marine)	Not Included

IMPORTANT NOTE

Defense Cost - Outside of Limit, Does Not Erode the Limit for General Liability, Public Officials Liability, and Employment related Practices Liability.

Deductible does not apply to defense cost. Self-Insured Retention does apply to defense cost.

Additional Notes:

(None)



PARTICIPATION AGREEMENT Application for Membership in the Florida Insurance Alliance

The undersigned local governmental entity, certifying itself to be a public agency of the State of Florida as defined in Section 163.01, Florida Statutes, hereby formally makes application with the Florida Insurance Alliance ("FIA") for continuing liability and/or casualty coverage through membership in FIA, to become effective 12:01 a.m., 10/01/2024, and if accepted by the FIA's duly authorized representative, does hereby agree as follows:

- (a) That, by this reference, the terms and provisions of the Interlocal Agreement creating the Florida Insurance Alliance are hereby adopted, approved and ratified by the undersigned local governmental entity. The undersigned local governmental entity certifies that it has received a copy of the aforementioned Interlocal Agreement and further agrees to be bound by the provisions and obligations of the Interlocal Agreement as provided therein;
- (b) To pay all premiums on or before the date the same shall become due and, in the event Applicant fails to do so, to pay any reasonable late penalties and charges arising therefrom, and all costs of collection thereof, including reasonable attorneys' fees;
- (c) To abide by the rules and regulations adopted by the Board of Directors;
- (d) That should either the Applicant or the Fund desire to cancel coverage; it will give not less than thirty (30) days prior written notice of cancellation;
- (e) That all information contained in the underwriting application provided to FIA as a condition precedent to participation in FIA is true, correct and accurate in all respects.

Mira Lago West Community Development District

(Name of Local Governmental Entity)	
By: Pocusigned by:	Lennie Fine
C1983B093F5D4F3 Signature	Print Name
Witness By: Enste Cole	Kristee Cole
Signature	Print Name
IS HEREBY APPROVED FOR MEMBERSHIP IN THIS FUND, AND COVER By:	RAGE IS EFFECTIVE October 1, 2024
Бу	
	Administrator

Mira Lago West Community Development District

ANNUAL FINANCIAL REPORT

September 30, 2023

Mira Lago West Community Development District

ANNUAL FINANCIAL REPORT

September 30, 2023

TABLE OF CONTENTS

	Number
REPORT OF INDEPENDENT AUDITORS	1-3
MANAGEMENT'S DISCUSSION AND ANALYSIS	4-9
BASIC FINANCIAL STATEMENTS: Government-wide Financial Statements: Statement of Net Position Statement of Activities Fund Financial Statements: Balance Sheet – Governmental Funds Reconciliation of Total Governmental Fund Balances to Net Position of Governmental Activities Statement of Revenues, Expenditures and Changes in Fund	10 11 12 13
Balances – Governmental Funds Reconciliation of the Statement of Revenues, Expenditures and Changes in Fund Balances of Governmental Funds to the Statement of Activities Statement of Revenues, Expenditures and Changes in Fund Balances – Budget and Actual – General Fund	14 15 16
Notes to Financial Statements	17-26
INDEPENDENT AUDITORS' REPORT ON INTERNAL CONTROL OVER FINANCIA REPORTING AND ON COMPLIANCE AND OTHER MATTERS BASED ON AN AUDIT OF FINANCIAL STATEMENTS PERFORMED IN ACCORDANCE WITH GOVERNMENT AUDITING STANDARDS	L 27-28
MANAGEMENT LETTER	29-31
INDEPENDENT ACCOUNTANTS' REPORT/COMPLIANCE WITH SECTION 218.415, FLORIDA STATUTES	32

REPORT OF INDEPENDENT AUDITORS

To the Board of Supervisors Mira Lago West Community Development District Hillsborough County, Florida

Report on Audit of the Financial Statements

Opinion

We have audited the financial statements of the governmental activities and each major fund of Mira Lago West Community Development District (the "District"), as of and for the year ended September 30, 2023, and the related notes to financial statements, which collectively comprise the District's basic financial statements as listed in the table of contents.

In our opinion, the accompanying financial statements present fairly, in all material respects, the respective financial position of the governmental activities and each major fund of Mira Lago West Community Development District as of September 30, 2023, and the respective changes in financial position and the budgetary comparison for the General Fund for the year then ended in accordance with accounting principles generally accepted in the United States of America.

Basis for Opinion

We conducted our audits in accordance with auditing standards generally accepted in the United States of America (GAAS), and the standards applicable to financial audits contained in *Government Auditing Standards*, issued by the Comptroller General of the United States. Our responsibilities under those standards are further described in the Auditor's Responsibilities for the Audit of the Financial Statements section of our report. We are required to be independent of the District and to meet our other ethical responsibilities, in accordance with the relevant ethical requirements relating to our audits. We believe that the audit evidence we have obtained is sufficient and appropriate to provide a basis for our audit opinion.

Responsibilities of Management for the Financial Statements

Management is responsible for the preparation and fair presentation of these financial statements in accordance with accounting principles generally accepted in the United States of America; and for the design, implementation, and maintenance of internal control relevant to the preparation and fair presentation of financial statements that are free from material misstatement, whether due to fraud or error.

To the Board of Supervisors
Mira Lago West Community Development District

In preparing the financial statements, management is required to evaluate whether there are conditions or events, considered in the aggregate, that raise substantial doubt about the District's ability to continue as a going concern for one year beyond the financial statement date, including currently known information that may raise substantial doubt thereafter.

Auditor's Responsibility for the Audit of the Financial Statements

Our objectives are to obtain reasonable assurance about whether the financial statements as a whole are free from material misstatement, whether due to fraud or error, and to issue an auditor's report that includes our opinion. Reasonable assurance is a high level of assurance but is not absolute assurance and therefore, is not a guarantee that an audit conducted in accordance with GAAS and *Government Auditing Standards* will always detect a material misstatement when it exists. The risk of not detecting a material misstatement resulting from fraud is higher than for one resulting from error, as fraud may involve collusion, forgery, intentional omissions, misrepresentations, or the override of internal control. Misstatements are considered material if there is a substantial likelihood that, individually or in the aggregate, they would influence the judgment made by a reasonable user based on the financial statements.

In performing an audit in accordance with GAAS and Government Auditing Standards, we:

- Exercise professional judgement and maintain professional skepticism throughout the audit.
- Identify and assess the risks of material misstatement of the financial statements, whether
 due to fraud or error, and design and perform audit procedures responsive to those risks.
 Such procedures include examining on a test basis, evidence regarding the amounts and
 disclosures in the financial statements.
- Obtain an understanding of internal control relevant to the audit in order to design audit
 procedures that are appropriate in the circumstances, but not for the purpose of
 expressing an opinion on the effectiveness of the District's internal control. Accordingly,
 no such opinion is expressed.
- Evaluate the appropriateness of accounting policies used and the reasonableness of significant accounting estimates made by management, as well as evaluate the overall presentation of the financial statements.
- Conclude whether, in our judgement, there are conditions or events, considered in the aggregate, that raise substantial doubt about the District's ability to continue as a going concern for a reasonable period of time.

We are required to communicate with those charged with governance regarding, among other matters, the planned scope and timing of the audit, significant audit findings, and certain internal control related matters that we identified during the audit.

To the Board of Supervisors
Mira Lago West Community Development District

Required Supplementary Information

Accounting principles generally accepted in the United States of America require that Management's Discussion and Analysis be presented to supplement the basic financial statements. Such information is the responsibility of management and, although not a part of the basic financial statements, is required by the *Governmental Accounting Standards Board* who considers it to be an essential part of financial reporting for placing the basic financial statements in an appropriate operational, economic, or historical context. We have applied certain limited procedures to the required supplementary information in accordance with auditing standards generally accepted in the United States of America, which consisted of inquiries of management about the methods of preparing the information and comparing the information for consistency with management's responses to our inquiries, the basic financial statements, and other knowledge obtained during our audit of the basic financial statements. We do not express an opinion or provide any assurance on the information because the limited procedures do not provide us with sufficient evidence to express an opinion or provide any assurance.

Other Reporting Required by Government Auditing Standards

In accordance with *Government Auditing Standards*, we have also issued a report dated August XX, 2024 on our consideration of the District's internal control over financial reporting and on our tests of its compliance with certain provisions of laws, regulations and contracts.

The purpose of that report is to describe the scope of our testing of internal control over financial reporting and compliance and the results of that testing, and not to provide an opinion on the effectiveness of the District's internal control over financial reporting or on compliance. That report is an integral part of an audit performed in accordance with *Government Auditing Standards* in considering Mira Lago West Community Development District's internal control over financial reporting and compliance.

Berger, Toombs, Elam, Gaines & Frank Certified Public Accountants PL Fort Pierce, Florida

August XX, 2024

Management's discussion and analysis of Mira Lago West Community Development District's (the "District") financial performance provides an objective and easily readable analysis of the District's financial activities. The analysis provides summary financial information for the District and should be read in conjunction with the District's financial statements.

OVERVIEW OF THE FINANCIAL STATEMENTS

The District's basic financial statements comprise three components; 1) Government-wide financial statements, 2) Fund financial statements, and 3) Notes to financial statements. The Government-wide financial statements present an overall picture of the District's financial position and results of operations. The Fund financial statements present financial information for the District's major funds. The Notes to financial statements provide additional information concerning the District's finances.

The Government-wide financial statements are the **statement of net position** and the **statement of activities**. These statements use accounting methods similar to those used by private-sector companies. Emphasis is placed on the net position of governmental activities and the change in net position. Governmental activities are primarily supported by special assessments.

The **statement of net position** presents information on all assets and liabilities of the District, with the difference between assets and liabilities reported as net position. Net position is reported in three categories; 1) net investment in capital assets, 2) restricted, and 3) unrestricted. Assets, liabilities, and net position are reported for all Governmental activities.

The **statement of activities** presents information on all revenues and expenses of the District and the change in net position. Expenses are reported by major function and program revenues relating to those functions are reported, providing the net cost of all functions provided by the District. To assist in understanding the District's operations, expenses have been reported as governmental activities. Governmental activities financed by the District include general government, physical environment, and debt service.

Fund financial statements present financial information for governmental funds. These statements provide financial information for the major funds of the District. Governmental fund financial statements provide information on the current assets and liabilities of the funds, changes in current financial resources (revenues and expenditures), and current available resources.

OVERVIEW OF THE FINANCIAL STATEMENTS (CONTINUED)

Fund financial statements include a balance sheet and a statement of revenues, expenditures and changes in fund balances for all governmental funds. A statement of revenues, expenditures, and changes in fund balances – budget and actual is provided for the District's General Fund. Fund financial statements provide more detailed information about the District's activities. Individual funds are established by the District to track revenues that are restricted to certain uses or to comply with legal requirements.

The government-wide financial statements and the fund financial statements provide different pictures of the District. The government-wide financial statements provide an overall picture of the District's financial standing. These statements are comparable to private-sector companies and give a good understanding of the District's overall financial health and how the District paid for the various activities, or functions, provided by the District. All assets of the District, including capital assets are reported in the **statement of net position**. All liabilities, including principal outstanding on bonds are included. The **statement of activities** includes depreciation on all long-lived assets of the District, but transactions between the different functions of the District have been eliminated in order to avoid "doubling up" the revenues and expenses. The fund financial statements provide a picture of the major funds of the District. In the case of governmental activities, outlays for long lived assets are reported as expenditures and long-term liabilities, such as general obligation bonds, are not included in the fund financial statements. To provide a link from the fund financial statements to the government-wide financial statements, reconciliations are provided from the fund financial statements to the government-wide financial statements.

Notes to financial statements provide additional detail concerning the financial activities and financial balances of the District. Additional information about the accounting practices of the District, investments of the District, capital assets and long-term debt are some of the items included in the notes to financial statements.

Financial Highlights

The following are the highlights of financial activity for the year ended September 30, 2023:

- ◆ The District's total liabilities exceeded total assets and deferred outflows of resources by \$(1,319,569) (net position). Net investment in capital assets for the District was \$(732,128) and restricted net position was \$23,074. Unrestricted net position was \$(610,515).
- ♦ Revenues from governmental activities totaled \$452,531 while expenses from governmental activities totaled \$474,907.

OVERVIEW OF THE FINANCIAL STATEMENTS (CONTINUED)

Financial Analysis of the District

The following schedule provides a summary of the assets, deferred outflows of resources, liabilities and net position of the District and is presented by category for comparison purposes.

Net Position

	Governmental Activities			
	2023	2022		
Current assets	\$ 264,890	\$ 228,235		
Restricted assets	38,658	49,073		
Capital assets	1,035,953	1,231,982		
Total Assets	1,339,501	1,509,290		
Deferred outflows of resources	114,773	123,894		
Current liabilities	233,843	210,377		
Non-current liabilities	2,540,000	2,720,000		
Total Liabilities	2,773,843	2,930,377		
Net Position				
Net investment in capital assets	(732,128)	(649,352)		
Restricted for debt service	23,074	19,751		
Unrestricted	(610,515)	(667,592)		
Total Net Position	\$ (1,319,569)	\$ (1,297,193)		

The increase in current assets and current liabilities is the result of the increase in accounts payable in the current year.

The decrease in non-current liabilities is the result of principal payments on long-term debt in the current year.

The decrease in capital assets and net investment in capital assets is related to current year depreciation.

OVERVIEW OF THE FINANCIAL STATEMENTS (CONTINUED)

Financial Analysis of the District (Continued)

The following schedule provides a summary of the changes in net position of the District and is presented by category for comparison purposes.

Change In Net Position

	Governmental Activities			
	2023			2022
Program Revenues Charges for services General Revenues	\$	450,877	\$	437,561
Investment earnings		1,654		31
Total Revenues		452,531		437,592
Expenses General government Physical environment Interest and other charges Total Expenses		81,162 316,033 77,712 474,907		76,909 252,659 192,937 522,505
Change in Net Position		(22,376)		(84,913)
Net Position - Beginning of Year		(1,297,193)		(1,212,280)
Net Position - End of Year	\$	(1,319,569)	\$	(1,297,193)

The increase for charges for services is related to the increase in special assessments in the current year.

The increase in physical environment is related to the increase in lake and pond bank maintenance.

The decrease in interest and other charges is related to the bond refunding in the prior year.

OVERVIEW OF THE FINANCIAL STATEMENTS (CONTINUED)

Capital Assets Activity

The following schedule provides a summary of the District's capital assets as of September 30, 2023 and 2022:

	Governmental Activities				
Description		2023	2022		
Infrastructure	\$	3,179,885	\$ 3,179,885		
Improvements other than building		925,886	925,886		
Equipment		24,800	24,800		
Less: accumulated depreciation		(3,094,618)	(2,898,589)		
Governmental Activities Capital Assets	\$_	1,035,953	\$ 1,231,982		

The activity for the year consisted of \$196,029 in depreciation.

General Fund Budgetary Highlights

Budgeted governmental expenditures exceeded actual amounts primarily due to less lake/pond maintenance than anticipated.

The budget was amended for repair and maintenance costs that were higher than originally anticipated in the current year.

Debt Management

Governmental Activities debt includes the following:

♦ In March 2022, the District issued \$3,007,000 Capital Improvement Revenue Refunding Bonds, Series 2022, due on May 1, 2036 with a fixed interest rate of 2.43%. The Series 2022 Bonds were issued to refinance the Series 2016 Capital Improvement Revenue Refunding Bonds. The balance outstanding as of September 30, 2023 was \$2,720,000.

OVERVIEW OF THE FINANCIAL STATEMENTS (CONTINUED)

Economic Factors and Next Year's Budget

Mira Lago West Community Development District does not expect any economic factors to have any significant effect on the financial position or results of operations of the District in fiscal year 2024.

Request for Information

The financial report is designed to provide a general overview of Mira Lago West Community Development District's finances for all those with an interest. Questions concerning any of the information provided in this report or requests for additional information should be addressed to the Mira Lago West Community Development District, Inframark, LLC, 210 North University Drive, Suite 702, Coral Springs, Florida 33071.

Mira Lago West Community Development District STATEMENT OF NET POSITION September 30, 2023

		ernmental ctivities
ASSETS		
Current Assets		
Cash		\$ 260,566
Due from othe governments		3,589
Deposits		 735
Total Current Assets		 264,890
Non-Current Assets		
Restricted Assets		
Investments		38,658
Capital Assets		
Infrastructure		3,179,885
Improvements other than buildings		925,886
Equipment		24,800
Less: accumulated depreciation		 (3,094,618)
Total Non-Current Assets		1,074,611
Total Assets		 1,339,501
DEFERRED OUTFLOWS OF RESOURCES Deferred amount of refunding, net	w.	 114,773
LIABILITIES Current Liabilities		
Accounts payable and accrued expenses		26,303
Bonds payable		180,000
Accrued interest payable		 27,540
Total Current Liabilities		 233,843
Non-Current Liabilities		
Bonds payable		 2,540,000
Total Liabilities		 2,773,843
NET POSITION		
Net investment in capital assets		(732,128)
Restricted for debt service		23,074
Unrestricted		 (610,515)
Total Net Position		\$ (1,319,569)

Mira Lago West Community Development District STATEMENT OF ACTIVITIES For the Year Ended September 30, 2023

Functions/Programs	Ε	Expenses	Program Revenues Charges for ses Services		Net (Expenses) Revenues and Changes in Net Position Governmental Activities	
Governmental Activities General government Physical environment Interest and other charges Total Governmental Activities	\$	(81,162) (316,033) (77,712) (474,907)	\$	117,660 86,710 246,507 450,877	\$	36,498 (229,323) 168,795 (24,030)
General Revenues Investment income						1,654
Changes in Net Position					(22,376)	
	Net Position - Beginning of Year				(1,297,193)	
¥	Net F	osition - End of	Year		\$	(1,319,569)

Mira Lago West Community Development District BALANCE SHEET GOVERNMENTAL FUNDS September 30, 2023

	General	Debt Service	Total Governmental Funds
ASSETS			
Cash	\$ 260,566	\$ -	\$ 260,566
Due from other funds	-	11,956	11,956
Due from other governments	3,589	-	3,589
Deposits	735	-	735
Restricted assets			
Investments	-	38,658	38,658
Total Assets	\$ 264,890	\$ 50,614	\$ 315,504
LIABILITIES AND FUND BALANCES LIABILITIES Accounts payable and accrued expenses Due to other funds Total Liablities	\$ 26,303 11,956 38,259	\$ - - -	\$ 26,303 11,956 38,259
FUND BALANCES	735		735
Nonspendable - deposits Restricted:	733	•	733
Debt service	-	50,614	50,614
Unassigned	225,896	20,014	225,896
Total Fund Balances	226,631	50,614	277,245
Total Liabilities and Fund Balances	\$ 264,890	\$ 50,614	\$ 315,504
	, == .,==		

Mira Lago West Community Development District RECONCILIATION OF TOTAL GOVERNMENTAL FUND BALANCES TO NET POSITION OF GOVERNMENTAL ACTIVITIES September 30, 2023

Total Governmental Fund Balances

\$ 277,245

Amounts reported for governmental activities in the Statement of Net Position are different because:

Capital assets, infrastructure, \$3,179,885, improvements other than buildings, \$925,886, and equipment, \$24,800, net of accumulated depreciation, \$(3,094,618), used in governmental activities are not current financial resources, and therefore, are not reported at the fund level.

1,035,953

Long-term liabilities, bonds payable, are not due and payable in the current period, and therefore, are not reported at the fund level.

(2,720,000)

Deferred amount on refunding, net, is not a current financial use and therefore, is not reported at the fund level.

114,773

Accrued interest expense for long-term debt is not a current financial use, and therefore, is not reported at the fund level.

(27,540)

Net Position of Governmental Activities

\$ (1,319,569)

Mira Lago West Community Development District STATEMENT OF REVENUES, EXPENDITURES AND CHANGES IN FUND BALANCES – GOVERNMENTAL FUNDS For the Year Ended September 30, 2023

		Debt	Total Governmental
	General	Service	Funds
Revenues			
Special assessments	\$ 204,370	\$ 246,507	\$ 450,877
Investment income	247	1,407	1,654
Total Revenues	204,617	247,914	452,531
Expenditures			
Current			
General government	81,162	-	81,162
Physical environment	120,004	_	120,004
Debt service			
Principal	-	176,000	176,000
Interest	-	70,373	70,373
Total Expenditures	201,166	246,373	447,539
Net Change in Fund Balances	3,451	1,541	4,992
Fund Balances - Beginning of Year	223,180	49,073	272,253
Fund Balances - End of Year	\$ 226,631	\$ 50,614	\$ 277,245

Mira Lago West Community Development District RECONCILIATION OF THE STATEMENT OF REVENUES, EXPENDITURES AND CHANGES IN FUND BALANCES OF GOVERNMENTAL FUNDS TO THE STATEMENT OF ACTIVITIES For the Year Ended September 30, 2023

Net Change in Fund Balances - Total Governmental Funds	\$ 4,992
Amounts reported for governmental activities in the Statement of Activities are different because:	
Governmental funds report capital outlays as expenditures. However, in the Statement of Activities, the cost of those assets are allocated over their estimated useful lives as depreciation. This is the current year depreciation.	(196,029)
Bond principal payments are reported as an expenditure at the fund level, but are reported as a decrease to a liability at the government-wide level.	176,000
The deferred amount of refunding is treated as a deferred outflow at the government-wide level and amortized as interest over the life of the bond. This is the change in deferred amount on refunding in the current year.	(9,121)
In the Statement of Activities, interest is accrued on outstanding bonds; whereas at the governmental funds level, interest expenditures are reported when due. This is the change in accrued interest in the current period.	 1,782
Change in Net Position of Governmental Activities	\$ (22,376)

Mira Lago West Community Development District STATEMENT OF REVENUES, EXPENDITURES AND CHANGES IN FUND BALANCES – BUDGET AND ACTUAL – GENERAL FUND For the Year Ended September 30, 2023

	Original Budget	Final Budget	Actual	Fin F	iance with al Budget Positive legative)
Revenues					
Special assessments	\$ 197,397	\$ 197,397	\$ 204,370	\$	6,973
Investment income	 	 	247		247
TIID	107.007	407.007	004047		7.000
Total Revenues	 197,397	 197,397	 204,617		7,220
Expenditures Current					
General government	80,897	80,897	81,162		(265)
Physical environment	106,500	156,500	120,004		36,496
Capital outlay	10,000	10,000	-		10,000
		-			
Total Expenditures	197,397	247,397	 201,166		46,231
Net Changes in Fund Balances	-3	(50,000)	3,451		53,451
Fund Balances - Beginning of Year	 ~	 187,661	 223,180		35,519
Fund Balances - End of Year	\$ 	\$ 137,661	\$ 226,631	\$	88,970

See accompanying notes to financial statements.

NOTE A - SUMMARY OF SIGNIFICANT ACCOUNTING POLICIES

The financial statements of the District have been prepared in conformity with generally accepted accounting principles (GAAP) as applied to governmental units. The Governmental Accounting Standards Board (GASB) is the accepted standard-setting body for establishing governmental accounting and financial reporting principles. The District's more significant accounting policies are described below.

1. Reporting Entity

The District was established on December 21, 2004, pursuant to the Uniform Community Development District Act of 1980, Chapter 190, Florida Statutes, as amended (the "Act"), by Hillsborough County Ordinance #04-49 as a Community Development District. The District was established for the purposes of financing and managing the acquisition, construction, maintenance and operation of the infrastructure necessary for community development within its jurisdiction. The District is authorized to issue bonds for the purpose, among others, of financing, funding, planning, establishing, acquiring, constructing district roads, landscaping, and other basic infrastructure projects within or outside the boundaries of the Mira Lago West Community Development District. The District is governed by a five member Board of Supervisors who are elected on an at large basis by resident electors of the District. The District operates within the criteria established by Chapter 190, Florida Statutes.

As required by GAAP, these financial statements present the Mira Lago West Community Development District (the primary government) as a stand-alone government. The reporting entity for the District includes all functions of government in which the District's Board exercises oversight responsibility including, but not limited to, financial interdependency, selection of governing authority, designation of management, significant ability to influence operations and accountability for fiscal matters.

Based upon the application of the above-mentioned criteria as set forth by the Governmental Accounting Standards Board, the District has identified no component units.

2. Measurement Focus and Basis of Accounting

The basic financial statements of the District are composed of the following:

- Government-wide financial statements
- Fund financial statements
- Notes to financial statements

NOTE A – SUMMARY OF SIGNIFICANT ACCOUNTING POLICIES (CONTINUED)

2. Measurement Focus and Basis of Accounting (Continued)

a. Government-wide Financial Statements

The government-wide financial statements are reported using the economic resources measurement focus and the accrual basis of accounting. Government-wide financial statements report all non-fiduciary information about the reporting government as a whole. These statements include all the governmental activities of the primary government. The effect of interfund activity has been removed from these statements.

Governmental activities are supported by special assessments and interest. Program revenues are netted with program expenses in the statement of activities to present the net cost of each program.

Amounts paid to acquire capital assets are capitalized as assets, rather than reported as an expenditure. Proceeds of long-term debt are recorded as liabilities in the government-wide financial statements, rather than as an other financing source.

Amounts paid to reduce long-term indebtedness of the reporting government are reported as a reduction of the related liability, rather than as an expenditure.

b. Fund Financial Statements

The underlying accounting system of the District is organized and operated on the basis of separate funds, each of which is considered to be a separate accounting entity. The operations of each fund are accounted for with a separate set of self-balancing accounts that comprise its assets, liabilities, fund equity, revenues and expenditures or expenses, as appropriate. Governmental resources are allocated to and accounted for in individual funds based upon the purposes for which they are to be spent and the means by which spending activities are controlled.

Fund financial statements for the primary government's governmental funds are presented after the government-wide financial statements. These statements display information about major funds individually.

NOTE A – SUMMARY OF SIGNIFICANT ACCOUNTING POLICIES (CONTINUED)

2. Measurement Focus and Basis of Accounting (Continued)

b. Fund Financial Statements (Continued)

Governmental Funds

The District classifies fund balance according to Governmental Accounting Standards Board Statement 54 – Fund Balance Reporting and Governmental Fund Type Definitions. The Statement requires the fund balance for governmental funds to be reported in classifications that comprise a hierarchy based primarily on the extent to which the government is bound to honor constraints on the specific purposes for which amounts in those funds can be spent.

The District has various policies governing the fund balance classifications.

Nonspendable Fund Balance – This classification consists of amounts that cannot be spent because they are either not in spendable form or are legally or contractually required to be maintained intact.

Restricted Fund Balance – This classification includes amounts that can be spent only for specific purposes stipulated by constitution, external resource providers, or through enabling legislation.

Assigned Fund Balance – This classification consists of the Board of Supervisors' intent to be used for specific purposes, but are neither restricted nor committed. The assigned fund balances can also be assigned by the District's management company.

Unassigned Fund Balance – This classification is the residual classification for the government's general fund and includes all spendable amounts not contained in the other classifications. Unassigned fund balance is considered to be utilized first when an expenditure is incurred for purposes for which amounts in any of those unrestricted fund balance classifications could be used.

Fund Balance Spending Hierarchy – For all governmental funds except special revenue funds, when restricted, committed, assigned, and unassigned fund balances are combined in a fund, qualified expenditures are paid first from restricted or committed fund balance, as appropriate, then assigned and finally unassigned fund balances.

NOTE A – SUMMARY OF SIGNIFICANT ACCOUNTING POLICIES (CONTINUED)

2. Measurement Focus and Basis of Accounting (Continued)

b. Fund Financial Statements (Continued)

Governmental Funds (Continued)

Governmental fund financial statements are reported using the current financial resources measurement focus and the modified accrual basis of accounting. Revenues are considered to be available when they are collected within the current period or soon thereafter to pay liabilities of the current period. For this purpose, the District considers revenues to be available if they are collected within 60 days of the end of the current fiscal period.

Expenditures generally are recorded when a liability is incurred, as under accrual accounting. Interest associated with the current fiscal period is considered to be an accrual item and so has been recognized as revenue of the current fiscal period.

Under the current financial resources measurement focus, only current assets and current liabilities are generally included on the balance sheet. The reported fund balance is considered to be a measure of "available spendable resources".

Governmental fund operating statements present increases (revenues and other financing sources) and decreases (expenditures and other financing uses) in net current assets. Accordingly, they are said to present a summary of sources and uses of "available spendable resources" during a period.

Because of their spending measurement focus, expenditure recognition for governmental fund types excludes amounts represented by non-current liabilities. Since they do not affect net current assets, such long-term amounts are not recognized as governmental fund type expenditures or fund liabilities.

Amounts expended to acquire capital assets are recorded as expenditures in the year that resources are expended, rather than as fund assets. The proceeds of long-term debt are recorded as an other financing source rather than as a fund liability.

Debt service expenditures are recorded only when payment is due.

3. Basis of Presentation

a. Governmental Major Funds

<u>General Fund</u> – The General Fund is the District's primary operating fund. It accounts for all financial resources of the general government, except those required to be accounted for in another fund.

NOTE A – SUMMARY OF SIGNIFICANT ACCOUNTING POLICIES (CONTINUED)

3. Basis of Presentation (Continued)

a. Governmental Major Funds (Continued)

<u>Debt Service Fund</u> – Accounts for debt service requirements to retire the special assessment bonds which were used to finance the construction of District infrastructure improvements. The bonds are secured by a first lien on and pledge of the Special Assessment Revenues and pledged Funds.

b. Non-current Governmental Assets/Liabilities

GASB Statement 34 requires that non-current governmental assets, such as land and improvements, and non-current governmental liabilities, such as general obligation bonds and due to developer be reported in the governmental activities column in the government-wide Statement of Net Position.

4. Assets, Deferred Outflows of Resources, Liabilities, and Net Position

a. Cash and Investments

Florida Statutes require state and local governmental units to deposit monies with financial institutions classified as "Qualified Public Depositories," a multiple financial institution pool whereby groups of securities pledged by the various financial institutions provide common collateral from their deposits of public funds. This pool is provided as additional insurance to the federal depository insurance and allows for additional assessments against the member institutions, providing full insurance for public deposits.

The District is authorized to invest in those financial instruments as established by Section 218.415, Florida Statutes. The authorized investments consist of:

- 1. Direct obligations of the United States Treasury;
- 2. The Local Government Surplus Funds Trust or any intergovernmental investment pool authorized pursuant to the Florida Interlocal Cooperative Act of 1969;
- 3. Interest-bearing time deposits or savings accounts in authorized qualified public depositories;
- 4. Securities and Exchange Commission, registered money market funds with the highest credit quality rating from a nationally recognized rating agency.

Cash equivalents include time deposits and all highly liquid debt instruments with original maturities of three months or less and held in a qualified public depository as defined by Section 280.02, Florida Statutes.

NOTE A – SUMMARY OF SIGNIFICANT ACCOUNTING POLICIES (CONTINUED)

4. Assets, Deferred Outflows of Resources, Liabilities, and Net Position (Continued)

b. Restricted Net Position

Certain net position of the District is classified as restricted on the statement of net position because its use is limited either by law through constitutional provisions or enabling legislation; or by restrictions imposed externally by creditors. In a fund with both restricted and unrestricted net position, qualified expenses are considered to be paid first from restricted net position and then from unrestricted net position.

c. Capital Assets

Capital assets, which include land, improvements other than buildings, and equipment, are reported in the governmental activities column.

The District defines capital assets as assets with an initial, individual cost of \$5,000 or more and an estimated useful life in excess of two years. The valuation basis for all assets is historical cost.

The costs of normal maintenance and repairs that do not add to the value of the asset or materially extend its useful life are not capitalized.

Major outlays for capital assets and improvements are capitalized as projects are constructed.

Depreciation of capital assets is computed and recorded by utilizing the straight-line method. Estimated useful lives of the various classes of depreciable capital assets range from 5 to 25 years.

d. Deferred Outflows of Resources

Deferred outflows of resources is the consumption of net position by the government that is applicable to a future reported period. Deferred amount on refunding is amortized and recognized as a component of interest expense over the life of the bond.

e. Budgets

Budgets are prepared and adopted after public hearings for the governmental funds, pursuant to Chapter 190, Florida Statutes. The District utilizes the same basis of accounting for budgets as it does for revenues and expenditures in its various funds. The legal level of budgetary control is at the fund level. All budgeted appropriations lapse at year end. Formal budgets are adopted for the general and debt service funds. As a result, deficits in the budget columns of the accompanying financial statements may occur.

NOTE B - CASH AND INVESTMENTS

All deposits are held in qualified public depositories and are included on the accompanying balance sheet as cash and investments.

Custodial Credit Risk - Deposits

Custodial credit risk is the risk that in the event of a bank failure, the District's deposits may not be returned to it. The District does not have a formal deposit policy for custodial credit risk; however, they follow the provisions of Chapter 280, Florida Statutes, regarding deposits and investments. As of September 30, 2023, the District's bank balance was \$268,167 and the carrying value was \$260,566. Exposure to custodial credit risk was as follows. The District maintains all deposits in a qualified public depository in accordance with the provisions of Chapter 280, Florida Statutes, which means that all deposits are fully insured by Federal Depositors Insurance or collateralized under Chapter 280, Florida Statutes.

Investments

As of September 30, 2023, the District had the following investments and maturities:

Investment	<u>Maturities</u>	Fa	ir Value
U.S. Bank Managed Money Market	N/A	\$	38,658

The District categorizes its fair value measurements within the fair value hierarchy recently established by generally accepted accounting principles. The fair value is the price that would be received to sell an asset, or paid to transfer a liability, in an orderly transaction between market participants at the measurement date. The hierarchy is based on the valuation inputs used to measure the fair value of the asset. The District uses a market approach in measuring fair value that uses prices and other relevant information generated by market transactions involving identical or similar assets, liabilities, or groups of assets and liabilities.

Assets or liabilities are classified into one of three levels. Level 1 is the most reliable and is based on quoted price for identical assets, or liabilities, in an active market. Level 2 uses significant other observable inputs when obtaining quoted prices for identical or similar assets, or liabilities, in markets that are not active. Level 3 is the least reliable and uses significant unobservable inputs that uses the best information available under the circumstances, which includes the District's own data in measuring unobservable inputs.

The U.S. Bank Managed Money Market fund is considered a mutual fund asset type for applying the criteria noted in the paragraph above and is considered a level 1 asset.

Interest Rate Risk

The District does not have a formal investment policy that limits investment maturities as a means of managing its exposure to fair value losses arising from increasing interest rates.

NOTE B - CASH AND INVESTMENTS (CONTINUED)

Credit Risk

The District's investments in money markets and government loans are limited by state statutory requirements and bond compliance. The District has no investment policy that would further limit its investment choices

Concentration of Credit Risk

The District places no limit on the amount it may invest in any one fund. The investments in U.S. Bank Managed Money Market are 100% of the District's total investments.

The types of deposits and investments and their level of risk exposure as of September 30, 2023 were typical of these items during the fiscal year then ended. The District considers any decline in fair value for certain investments to be temporary.

NOTE C - CAPITAL ASSETS

Capital asset activity for the year ended September 30, 2023 was as follows:

	(Balance October 1, 2022	/	Additions	_Disp	osals	Se	Balance ptember 30, 2023
Governmental Activities:								
Capital assets, being depreciated:								
Infrastructure	\$	3,179,885	\$	*	\$	-	\$	3,179,885
Improvements other than buildings		925,886		-		-		925,886
Equipment		24,800		-	_	-		24,800
Total Capital Assets, Being Depreciated		4,130,571		-			_	4,130,571
Less accumulated depreciation for:								
Infrastructure		(2,330,855)		(158,994)		-		(2,489,849)
Improvements other than buildings		(542,934)		(37,035)		-		(579,969)
Equipment		(24,800)		-		-		(24,800)
Total Accumulated Depreciation		(2,898,589)		(196,029)		-		(3,094,618)
Total Capital Assets Depreciated, Net		1,231,982		(196,029)		-		1,035,953
Governmental Activities Capital Assets	\$	1,231,982	\$	(196,029)	\$		\$	1,035,953

Current year depreciation of \$196,029 was charged to physical environment.

NOTE D - INTERFUND BALANCES

Interfund balances at September 30, 2023, consisted for the following:

	Payable Fund				
Receivable Fund	General Fund				
Debt Service Fund	\$	11,956			

Interfund balances are related to amounts collected by the General Fund on behalf of the Debt Service Fund not yet remitted as of year-end.

NOTE E - LONG-TERM DEBT

Long-term debt is comprised of the following:

Capital Improvement Revenue Refunding Bonds – Series 2016

In March 2022, the District issued \$3,007,000 Capital Improvement Revenue Refunding Bonds, Series 2022, due on May 1, 2036 with a fixed interest rate of 2.43%. The Series 2022 Bonds were issued to refinance the Series 2016 Capital Improvement Revenue Refunding Bonds. Interest is to be paid semiannually on each May 1 and November 1.

Changes in long-term liability activity for the fiscal year ended September 30, 2023 were as follows:

	Balance					Balance
	October 1,				Se	ptember 30,
	 2022	Additions	R	eductions		2023
Governmental Activities						
Series 2022	\$ 2,896,000		\$	(176,000)	\$	2,720,000

The annual requirements to amortize the principal and interest of bonded debt outstanding as of September 30, 2023 are as follows:

Year Ending September 30,	Principal	 Interest	 Total
2024	\$ 180,000	\$ 66,096	\$ 246,096
2025	185,000	61,722	246,722
2026	189,000	57,227	246,227
2027	194,000	52,634	246,634
2028	199,000	47,920	246,920
2029-2033	1,067,000	164,852	1,231,852
2034-2036	 706,000	 34,579	740,579
Totals	\$ 2,720,000	\$ 485,030	\$ 3,205,030

NOTE E - LONG-TERM DEBT (CONTINUED)

Significant Bond Resolution Terms and Covenants

The bonds are subject to redemption at the option of the District prior to maturity. The bonds are also subject to extraordinary mandatory redemption prior to their selected maturity in the manner determined by the Bond Registrar if certain events occur as outlined in the Bond Indenture.

The Bond Indenture has certain restrictions and requirements relating principally to the use of proceeds to pay for the infrastructure improvements and the procedures to be followed by the District on assessments to property owners. The District agrees to levy special assessments in annual amounts adequate to provide payment of debt service.

NOTE F - SPECIAL ASSESSMENT REVENUES

Assessments are non-ad valorem assessments on benefited property within the District. Operation and Maintenance Assessments are based upon adopted budget and levied annually at a public hearing by the District. Debt Service Assessments are levied when bonds are issued and collected annually. The District may collect assessments directly or utilize the uniform method of collections (Chapter 197.3632, Florida Statutes). Direct collected assessments are due as determined by annual assessment resolution adopted by the Board of Supervisors. Assessments collected under the uniform method are due and payable on November 1 or as soon as the assessment roll is certified and delivered to the Tax Collector. Per Section 197.162, Florida Statutes, discounts are allowed for early payment at the rate of 4% in November, 3% in December, 2% in January, and 1% in February. Taxes paid in March are without discount.

NOTE G - RISK MANAGEMENT

The District is exposed to various risks of loss related to torts; theft of, damage to and destruction of assets; errors and omissions; and natural disasters. The District has obtained commercial insurance from independent third parties to mitigate the cost of these risks, coverage may not extend to all situations. The District has not filed any claims under this commercial coverage during the last three years.

INDEPENDENT AUDITORS' REPORT ON INTERNAL CONTROL OVER FINANCIAL REPORTING AND ON COMPLIANCE AND OTHER MATTERS BASED ON AN AUDIT OF FINANCIAL STATEMENTS PERFORMED IN ACCORDANCE WITH GOVERNMENT AUDITING STANDARDS

To the Board of Supervisors Mira Lago West Community Development District Hillsborough County, Florida

We have audited, in accordance with the auditing standards generally accepted in the United States of America and the standards applicable to financial audits contained in *Government Auditing Standards* issued by the Comptroller General of the United States, the financial statements, as listed in the table of contents, of Mira Lago West Community Development District, as of and for the year ended September 30, 2023, and the related notes to the financial statements, which collectively comprise the basic financial statements and have issued our report thereon dated August XX, 2024.

Report on Internal Control Over Financial Reporting

In planning and performing our audit, we considered Mira Lago West Community Development District's internal control over financial reporting (internal control) as a basis for designing audit procedures that are appropriate in the circumstances for the purpose of expressing our opinions on the financial statements, but not for the purpose of expressing an opinion on the effectiveness of Mira Lago West Community Development District's internal control. Accordingly, we do not express an opinion on the effectiveness of Mira Lago West Community Development District's internal control.

A deficiency in internal control exists when the design or operation of a control does not allow management or employees, in the normal course of performing their assigned functions, to prevent, or detect and correct misstatements on a timely basis. A material weakness is a deficiency, or combination of deficiencies, in internal control, such that there is a reasonable possibility that a material misstatement of the entity's financial statements will not be prevented or detected and corrected on a timely basis. A significant deficiency is a deficiency, or a combination of deficiencies, in internal control that is less severe than a material weakness, yet important enough to merit attention by those charged with governance.

Our consideration of internal control was for the limited purpose described in the first paragraph of this section and was not designed to identify all deficiencies in internal control that might be material weaknesses or significant deficiencies. Given these limitations, during our audit we did not identify any deficiencies in internal control that we consider to be material weaknesses. However, material weaknesses or significant deficiencies may exist that have not been identified.

To the Board of Supervisors
Mira Lago West Community Development District

Report on Compliance and Other Matters

As part of obtaining reasonable assurance about whether Mira Lago West Community Development District's financial statements are free of material misstatement, we performed tests of its compliance with certain provisions of laws, regulations, contracts, and grant agreements, noncompliance with which could have a direct and material effect on the determination of financial statement amounts. However, providing an opinion on compliance with those provisions was not an objective of our audit, and accordingly, we do not express such an opinion. The results of our tests disclosed no instances of noncompliance or other matters that are required to be reported under *Government Auditing Standards*.

Purpose of this Report

The purpose of this report is solely to describe the scope of our testing of internal control and compliance and the results of that testing, and not to provide an opinion on the effectiveness of the entity's internal control or on compliance. This report is an integral part of an audit performed in accordance with *Government Auditing Standards* in considering the entity's internal control and compliance. Accordingly, this communication is not suitable for any other purpose.

Berger, Toombs, Elam, Gaines & Frank Certified Public Accountants PL Fort Pierce, Florida

August XX, 2024

MANAGEMENT LETTER

To the Board of Supervisors Mira Lago West Community Development District Hillsborough County, Florida

Report on the Financial Statements

We have audited the financial statements of the Mira Lago West Community Development District as of and for the year ended September 30, 2023, and have issued our report thereon dated August XX, 2024.

Auditor's Responsibility

We conducted our audit in accordance with auditing standards generally accepted in the United States; the standards applicable to financial audits contained in *Government Auditing Standards*, issued by the Comptroller General of the United States and Chapter 10.550, Rules of the Florida Auditor General.

Other Reporting Requirements

We have issued our Independent Auditor's Report on Internal Control over Financial Reporting and on Compliance and Other Matters Based on an Audit of Financial Statements Performed in Accordance with *Government Auditing Standards* and our Independent Auditor's Report on an examination conducted in accordance with *AICPA Professionals Standards*, AT-C Section 315, regarding compliance requirements in accordance with Chapter 10.550, Rules of the Auditor General. Disclosures in those reports, which are dated August XX, 2024, should be considered in conjunction with this management letter.

Prior Audit Findings

Section 10.554(1)(i)1., Rules of the Auditor General, requires that we determine whether or not corrective actions have been taken to address findings and recommendations made in the preceding financial audit report. The were no findings or recommendations made in the preceding financial audit report.

Financial Condition and Management

Sections 10.554(1)(i)5.a. and 10.556(7), Rules of the Auditor General, require us to apply appropriate procedures and communicate the results of our determination as to whether or not Mira Lago West Community Development District has met one or more of the conditions described in Section 218.503(1), Florida Statutes, and to identify the specific conditions met. In connection with our audit, we determined that Mira Lago West Community Development District did not meet any of the conditions described in Section 218.503(1), Florida Statutes

To the Board of Supervisors Mira Lago West Community Development District

Pursuant to Sections 10.554(1)(i)5.c. and 10.556(8), Rules of the Auditor General, we applied financial condition assessment procedures for Mira Lago West Community Development District. It is management's responsibility to monitor the Mira Lago West Community Development District's financial condition; our financial condition assessment was based in part on the representations made by management and the review of the financial information provided by the same as of September 30, 2023.

Section 10.554(1)(i)2., Rules of the Auditor General, requires that we communicate any recommendations to improve financial management. In connection with our audit, we did not have any such recommendations.

Specific Information

The information provided below was provided by management and has not been audited; therefore, we do not express an opinion or provide any assurance on the information.

As required by Section 218.39(3)(c) and Section 218.32(1)(c), Florida Statutes, and Section 10.554(1)(i)6, Rules of the Auditor General, the Mira Lago West Community Development District reported:

- 1) The total number of district employees compensated in the last pay period of the District's fiscal year: 0
- 2) The total number of independent contractors to whom nonemployee compensation, defined as individuals or entities that receive 1099s, was paid in the last month of the District's fiscal year: 7
- 3) All compensation earned by or awarded to employees, whether paid or accrued, regardless of contingency: \$0
- 4) All compensation earned by or awarded to nonemployee independent contractors, defined as entities or individuals that receive 1099s, whether paid or accrued, regardless of contingency: \$12,305
- 5) Each construction project with a total cost of at least \$65,000 approved by the District that is scheduled to begin on or after October 1, 2022, together with the total expenditures for such project: None
- 6) A budget variance based on the budget adopted under Section 189.016(4), Florida Statutes, before the beginning of the fiscal year being reported if the District amends a final adopted budget under Section 189.016(6), Florida Statutes: The budget was amended, see below.

As required by Section 218.39(3)(c) and Section 218.32(1)(c), Florida Statutes, and Section 10.554(1)(i)8, Rules of the Auditor General, the Mira Lago West Community Development District reported:

- 1) The rate or rates of non-ad valorem special assessments imposed by the District: General Fund \$347 and Debt Service Fund \$395 \$474.
- 2) The amount of special assessments collected by or on behalf of the District: \$450,877.
- 3) The total amount of outstanding bonds issued by the District and the terms of such bonds. Series 2022 Bonds, \$2,720,000, matures May 2036.

To the Board of Supervisors Mira Lago West Community Development District

	Original Budget			Actual	Variance with Original Budget Positive (Negative)		
Revenues					_		
Special assessments	\$	197,397	\$	204,370	\$	6,973	
Investment earnings Total Revenues		197,397		247		7,220	
Expenditures Current							
General government		80,897		81,162		(265)	
Physical environment		106,500		120,004		(13,504)	
Capital outlay		10,000		_		10,000	
Total Expenditures		197,397		201,166		(3,769)	
Net changes in fund balance		-		3,451		3,451	
Fund Balances - October 1, 2022				223,180		223,180	
Fund Balances - September 30, 2023	\$		_\$_	226,631	\$	226,631	

Additional Matters

Section 10.554(1)(i)3., Rules of the Auditor General, requires us to communicate noncompliance with provisions of contracts or grant agreements, or abuse, that have occurred, or are likely to have occurred, that have an effect on the financial statements that is less than material but warrants the attention of those charged with governance. In connection with our audit, we noted no such findings.

Purpose of this Letter

Our management letter is intended solely for the information and use of the Legislative Auditing Committee, members of the Florida Senate and the Florida House of Representatives, the Florida Auditor General, Federal and other granting agencies, the Board of Supervisors, and applicable management, and is not intended to be and should not be used by anyone other than these specified parties.

Berger, Toombs, Elam, Gaines & Frank Certified Public Accountants PL Fort Pierce, Florida

August XX, 2024

INDEPENDENT ACCOUNTANTS' REPORT/COMPLIANCE WITH SECTION 218.415, FLORIDA STATUTES

To the Board of Supervisors Mira Lago West Community Development District Hillsborough County, Florida

We have examined Mira Lago West Community Development District's compliance with Section 218.415, Florida Statutes during the year ended September 30, 2023. Management is responsible for Mira Lago West Community Development District's compliance with those requirements. Our responsibility is to express an opinion on Mira Lago West Community Development District's compliance based on our examination.

Our examination was conducted in accordance with attestation standards established by the American Institute of Certified Public Accountants and, accordingly, included examining, on a test basis, evidence about Mira Lago West Community Development District 's compliance with those requirements and performing such other procedures as we considered necessary in the circumstances. We believe that our examination provides a reasonable basis for our opinion. Our examination does not provide a legal determination on Mira Lago West Community Development District 's compliance with the specified requirements.

In our opinion, Mira Lago West Community Development District complied, in all material respects, with the aforementioned requirements during the year ended September 30, 2023.

Berger, Toombs, Elam, Gaines & Frank Certified Public Accountants PL Fort Pierce, Florida

August XX, 2024

RESOLUTION 2025-01

A RESOLUTION OF THE BOARD OF SUPERVISORS DESIGNATING THE OFFICERS OF MIRA LAGO WEST COMMUNITY DEVELOPMENT DISTRICT AND PROVIDING FOR AN EFFECTIVE DATE.

WHEREAS Mira Lago West Community Development District (the "District"), is a local unit of special-purpose government created and existing pursuant to Chapter 190, Florida Statues; and

WHEREAS, the Board of Supervisors (hereinafter the "Board") now desires to designate the Officers of the District per Chapter 190, Florida Statutes.

NOW, THEREFORE, BE IT RESOLVED BY THE BOARD OF SUPERVISORS OF MIRA LAGO WEST COMMUNITY DEVELOPMENT DISTRICT:

1.	The following persons a	are elected to the offices shown to wit:			
		Chair			
		Vice-Chair			
	Jennifer Goldyn	Secretary			
	Stephen Bloom	Treasurer			
	Angel Montagna	Assistant Treasurer			
	Leah Popelka	Assistant Treasurer			
		Assistant Secretary			
		Assistant Secretary			
		Assistant Secretary			
	Kristee Cole	Assistant Secretary			
2.	This Resolution shall be	ecome effective immediately upon its adoption.			
PAS	SED AND ADOPTED th	is 2 nd day of December 2024.			
ATTEST:		MIRA LAGO WEST COMMUNITY DEVELOPMENT DISTRICT			
Name:		Name:			
	Assistant Secretary	Chair / Vice Chair of the Board of Supervisors			

MINUTES OF MEETING 1 2 3 Each person who decides to appeal any decision made by the Board with respect to any matter considered at the meeting is advised that the person may need to ensure that a 4 5 verbatim record of the proceedings is made, including the testimony and evidence upon 6 which such appeal is to be based. 7 8 MIRA LAGO WEST 9 COMMUNITY DEVELOPMENT DISTRICT 10 11 The Mira Lago West Community Development District regular meeting of the Board of Supervisors was held on Monday, August 5, 2024, at 7:00 p.m. at the SouthShore 12 13 Regional Library, 15816 Beth Shields Way, Ruskin, FL 33573. The following is the 14 agenda for this meeting. 15 16 Present and constituting a quorum were: 17 Lennie Fine **Board Supervisor, Chair** 18 19 Hector Ortiz **Board Supervisor. Vice Chair** Jennifer Parra **Board Supervisor, Asst. Secretary** 20 **Board Supervisor, Asst. Secretary** Sam Schmieder 21 22 23 Also present were: 24 25 **District Manager, Inframark** Kristee Cole Representative, CrossCreek 26 Matt Jones 27 28 FIRST ORDER OF BUSINESS **Call to Order** 29 30 Ms. Cole called the meeting to order at 7:00 p.m. 31 32 SECOND ORDER OF BUSINESS **Audience Comments** 33 on Agenda Items 34 There were no audience comments. 35 36 THIRD ORDER OF BUSINESS **Staff Reports** 37 38 A. Aquatic Maintenance Report 39 40 Mr. Jones updated the Board on his report and also noted that there were grass clippings in the pond. 41 42 43 Ms. Cole to reach out to PineLake regarding the grass clippings in the pond. 44 45 Mr. Fine would like CrossCreek to address the LED lights in the pond that he is unable to change with the controller. 46

47

MIRA LAGO WEST COMMUNITY DEVELOPMENT DISTRICT August 5, 2024 - Minutes of Meeting Page 2

	Mr. Jones will contact Mr. Fine regarding setting up a time to come out an address the area.
В.	Landscape Report
	Not present and no report.
C.	District Counsel
	Not present and no report.
D.	District Engineer
	Not present and no report.
E.	District Manager
	 Discussion Regarding Goals and Objectives Ms. Cole presented the Goals and Objectives to the Board.
	Ms. Cole presented Resolution 2024-07, Adopting Goals and Objectives to the Board which was provided at the meeting.
ado	a Motion from Mr. Schmieder, seconded by Ms. Parra, with all in favor, the Board pted Resolution 2024-07, Adopting the Goals and Objectives, for the Mira Lago st Community Development District.
	Ms. Cole announced that the next meeting will be held on December 2, 2024.
FOU	RTH ORDER OF BUSINESS Acceptance of Justin Goushaw's Resignation
Ms. (Cole announced for the record that seat 4 is vacant.
Jus	a Motion from Ms. Parra, seconded by Mr. Fine, with all in favor, the Board accepted tin Goushaw's Resignation, for the Mira Lago West Community Development trict.
FIFT	H ORDER OF BUSINESS Public Hearing on FY 24-25 Budget
	a Motion from Mr. Fine, seconded by Mr. Schmieder, with all in favor, the Board ened the Public Hearing on Fiscal Year 2024-2025 Final Budget, for the Mira Lago

79

West Community Development District.

MIRA LAGO WEST COMMUNITY DEVELOPMENT DISTRICT August 5, 2024 - Minutes of Meeting Page 3

On a Motion from Mr. Fine, seconded by Mr. Schmieder, with all in favor, the Board Closed the Public Hearing on Fiscal Year 2024-2025 Final Budget, for the Mira Lago West Community Development District.

80 81

1. Consideration of Resolution 2024-04, Adopting Final Budget for Fiscal Year 24-25

82 83

Ms. Cole presented Resolution 2024-04, Adopting the Final Budget for Fiscal Year 2024-2025 to the Board.

84 85

On a Motion from Mr. Fine, seconded by Mr. Ortiz, with all in favor, the Board adopted Resolution 2024-04, Adopting the Final Budget for Fiscal Year 2024-2025, for the Mira Lago West Community Development District.

86 87

SIXTH ORDER OF BUSINESS

Public Hearing on Levying O&M Assessments

88 89

On a Motion from Ms. Parra, seconded by Mr. Fine, with all in favor, the Board Opened the Public Hearing on Levying the O&M Assessments for Fiscal Year 2024-2025, for the Mira Lago West Community Development District.

90

On a Motion from Mr. Ortiz, seconded by Ms. Parra, with all in favor, the Board Closed the Public Hearing on Levying the O&M Assessments for Fiscal Year 2024-2025, for the Mira Lago West Community Development District.

91 92

1. Consideration of Resolution 2024-05, Levying O&M Assessments for FY 24-25

93 94

Ms. Cole presented Resolution 2024-05, Levying O&M Assessments for Fiscal Year 2024-2025 to the Board.

95 96

On a Motion from Mr. Schmieder, seconded by Ms. Parra, with all in favor, the Board adopted Resolution 2024-05, Levying O&M Assessments for Fiscal Year 2024-2025, for the Mira Lago West Community Development District.

97 98

SEVENTH ORDER OF BUSINESS

Consideration of Resolution 2024-06, Approving FY 24-25 Meeting Schedule

100 101

99

On a Motion from Mr. Ortiz, seconded by Ms. Parra, with all in favor, the Board adopted Resolution 2024-06, Adopting the Fiscal Year 2024-2025 Meeting Schedule, for the Mira Lago West Community Development District.

102 103

EIGHTH ORDER OF BUSINESS

Consideration of the Regular Meeting Minutes from the June 3, 2024

104 105

MIRA LAGO WEST COMMUNITY DEVELOPMENT DISTRICT August 5, 2024 - Minutes of Meeting Page 4

On a Motion from Mr. Ortiz, seconded by Ms. Parra, with all in favor, the Board approved the Regular Meeting Minutes from the June 3, 2024, for the Mira Lago West Community Development District.

106

NINTH ORDER OF BUSINESS	Review of May and June 2024 Check Register
On a Motion from Mr. Ortiz, seconded by Mapproved the Check Register, for the Mira La	· · · · · · · · · · · · · · · · · · ·
TENTH ORDER OF BUSINESS	Review of June 2024 Financial Statements
The Board reviewed the financials. Mr. Ortiz redepartment to further understand the financials	,
ELEVENTH ORDER OF BUSINESS	Supervisor Requests
Mr. Schmieder requested information on t documentation to the Board on how to register	
Ms. Parra requested that Ms. Cole obtain proponds to match the HOA signage.	posals for the posts for the signs around the
TWELFTH ORDER OF BUSINESS	Adjournment
On a Motion by Mr. Fine, seconded by Mr. Supervisors approved to adjourn the meeti Community Development District.	
Conveter / Assistant Conveter	Chairman / Vias Chairman
Secretary / Assistant Secretary	Chairman / Vice Chairman

MIRA LAGO WEST COMMUNITY DEVELOPMENT DISTRICT

Payment Register by Fund

For the Period from 07/01/2024 to 07/31/2024 (Sorted by Check / ACH No.)

Fund No.	Date	Payee	Invoice No.	Payment Description	Invoice / GL Description	G/L Account #	Amount Paid
GENE	RAL FUND	<u>) - 001</u>					
CHECK # 001	# 1093 07/08/24	INFRAMARK LLC	124821	MANAGEMENT FEE MAY 2024	ProfServ-Mgmt Consulting	531027-51201	\$3,292.00
CHECK	* 4004					Check Total	\$3,292.00
001	07/08/24	INFRAMARK LLC	126206	MANAGEMENT FEE JUNE 2024	ProfServ-Mgmt Consulting	531027-51201	\$3,292.00
OUEOK A	4 4005					Check Total	\$3,292.00
001	7 1095 07/08/24	INFRAMARK LLC	123356	Postage and Freight	Postage and Freight	541006-51301	\$3.20
						Check Total	\$3.20
001	1096 07/08/24	US BANK	7303872	FEES FOR SERIES 2022 REVENUE FUND	ProfServ-Trustee Fees	531045-51301	\$4,040.63
						Check Total	\$4,040.63
001	1097 07/15/24	CROSSCREEK ENVIROMENTAL INC	17573	Invoice 000278	JUNE POND MAINTENANCE	546995-53901	\$1,291.00
						Check Total	\$1,291.00
001	# 1098 07/15/24	PINE LAKE NURSERY INC	4471	Invoice 000279	MAINTENANCE - JUL'24	534050-53901	\$2,499.99
						Check Total	\$2,499.99
001	# DD1038 07/15/24	TECO ACH	062724-7989	Invoice 000276	SERVICE PERIOD 05/23 - 06/21/24	543006-53901	\$172.06
	·					Check Total	\$172.06
001	# DD1039 07/15/24	TECO ACH	062724-7815	Invoice 000277	SERVICE PERIOD 05/23 - 06/21/24	543006-53901	\$436.23
						Check Total	\$436.23
						Fund Total	\$15,027.11
SERIE	S 2022/20	016 DEBT SERVICE FUND - 2	<u>01</u>				
CHECK #							
201	07/30/24	US BANK	071724 - 2022 SERIES	Invoice 000283	TRANSFERT ASSESSMENTS-2022 SERIES FY23-24	131000-51301	\$5,893.55
						Check Total	\$5,893.55
						Fund Total	\$5,893.55

Total Checks Paid

\$20,920.66



INVOICE

2002 West Grand Parkway North Suite 100 Katy, TX 77449

BILL TO

Mira Lago West Community Development District 313 Campus St Celebration FL 34747-4982 United States INVOICE# #124821 CUSTOMER ID C4842 PO# DATE 5/7/2024 NET TERMS Net 30 DUE DATE 6/6/2024

Services provided for the Month of: May 2024

DESCRIPTION	QTY	UOM	RATE	MARKUP	AMOUNT
Administrative Fees	1	Ea	3,292.00		3,292.00
Subtotal					3,292.00

Subtotal	\$3,292.00
Tax	\$0.00
Total Due	\$3,292.00

Remit To: Inframark LLC, PO BOX 733778, Dallas, Texas, 75373-3778

To pay by Credit Card, please contact us at 281-578-4299, 9:00am - 5:30pm EST, Monday – Friday. A surcharge fee may apply.

To pay via ACH or Wire, please refer to our banking information below:
Account Name: INFRAMARK, LLC
ACH - Bank Routing Number: 111000614 / Account Number: 912593196
Wire - Bank Routing Number: 021000021 / SWIFT Code: CHASUS33 / Account Number: 912593196

Please include the Customer ID and the Invoice Number on your form of payment.



INVOICE

2002 West Grand Parkway North Suite 100 Katy, TX 77449

BILL TO

Mira Lago West Community Development District 313 Campus St Celebration FL 34747-4982 United States INVOICE# #126206 CUSTOMER ID C4842 PO# DATE 6/3/2024 NET TERMS Net 30 DUE DATE 7/3/2024

Services provided for the Month of: June 2024

DESCRIPTION	QTY	UOM	RATE	MARKUP	AMOUNT
Administrative Fees	1	Ea	3,292.00		3,292.00
Subtotal					3,292.00

\$3,292.00	Subtotal
\$0.00	Tax
\$3,292.00	Total Due

Remit To: Inframark LLC, PO BOX 733778, Dallas, Texas, 75373-3778

To pay by Credit Card, please contact us at 281-578-4299, 9:00am - 5:30pm EST, Monday – Friday. A surcharge fee may apply.

To pay via ACH or Wire, please refer to our banking information below:
Account Name: INFRAMARK, LLC
ACH - Bank Routing Number: 111000614 / Account Number: 912593196
Wire - Bank Routing Number: 021000021 / SWIFT Code: CHASUS33 / Account Number: 912593196

Please include the Customer ID and the Invoice Number on your form of payment.



INVOICE

2002 West Grand Parkway North Suite 100 Katy, TX 77449

BILL TO

Mira Lago West Community Development District 313 Campus St Celebration FL 34747-4982 United States INVOICE# #123356 CUSTOMER ID C4842 PO# DATE
4/26/2024

NET TERMS

Net 30

DUE DATE
5/26/2024

Services provided for the Month of: March 2024

DESCRIPTION	QTY	UOM	RATE	MARKUP	AMOUNT
Mgmt Svcs - Postage	1	Ea	3.20		3.20
Subtotal					3.20

\$3.20	Subtotal
Tax \$0.00	Tax
Superagraphy \$3.20	Total Due

Remit To: Inframark LLC, PO BOX 733778, Dallas, Texas, 75373-3778

To pay by Credit Card, please contact us at 281-578-4299, 9:00am - 5:30pm EST, Monday – Friday. A surcharge fee may apply.

To pay via ACH or Wire, please refer to our banking information below:
Account Name: INFRAMARK, LLC
ACH - Bank Routing Number: 111000614 / Account Number: 912593196
Wire - Bank Routing Number: 021000021 / SWIFT Code: CHASUS33 / Account Number: 912593196

Please include the Customer ID and the Invoice Number on your form of payment.





MK-WI-S300 GCFS 1555 N. Rivercenter Drive, Suite 300 Milwaukee, WI 53212

7303872

իսկիկիկիկիիիկիկիկին ուրկինիրն այլիրիրկ

000002170 02 SP 106481023668239 P

Mira Lago West CDD ATTN District Manager 210 N University Drive Suite 702 Coral Springs, FL 33071





Corporate Trust Services EP-MN-WN3L 60 Livingston Ave. St. Paul, MN 55107 Invoice Number: Account Number: Invoice Date: Direct Inquiries To: Phone: 7303872 266155000 04/25/2024 Duffy, Leanne M (407)-835-3807

Mira Lago West CDD
ATTN District Manager
210 N University Drive
Suite 702
Coral Springs, FL 33071
United States
MIRA LAGO WEST COMMUNITY DEVELOPMENT DISTRICT CAPITAL IMPROVEMENT REVENUE
REFUNDING BOND, SERIES 2022 REVENUE FUND

The following is a statement of transactions pertaining to your account. For further information, please review the attached.

STATEMENT SUMMARY

PLEASE REMIT BOTTOM COUPON PORTION OF THIS PAGE WITH CHECK PAYMENT OF INVOICE.

TOTAL AMOUNT DUE \$4,040.63

All invoices are due upon receipt.

Please detach at perforation and return bottom portion of the statement with your check, payable to U.S. Bank.

MIRA LAGO WEST COMMUNITY DEVELOPMENT DISTRICT CAPITAL IMPROVEMENT REVENUE REFUNDING BOND, SERIES 2022 REVENUE FUND

Invoice Number: 7303872 Account Number: 266155000 Current Due: \$4,040.63

Direct Inquiries To: Duffy, Leanne M Phone: (407)-835-3807

Wire Instructions:

U.S. Bank ABA # 091000022 Acct # 1-801-5013-5135 Trust Acct # 266155000 Invoice # 7303872 Attn: Fee Dept St. Paul Please mail payments to: U.S. Bank CM-9690 PO BOX 70870 St. Paul, MN 55170-9690





Corporate Trust Services EP-MN-WN3L 60 Livingston Ave. St. Paul, MN 55107

Invoice Number: Invoice Date: Account Number: Direct Inquiries To: Phone: 7303872 04/25/2024 266155000 Duffy, Leanne M (407)-835-3807

MIRA LAGO WEST COMMUNITY DEVELOPMENT DISTRICT CAPITAL IMPROVEMENT REVENUE REFUNDING BOND, SERIES 2022 REVENUE FUND

Accounts Included 266155000

266155001

266155002

266155003

In This Relationship:

Detail of Current Charges	Volume	Rate	Portion of Year	Total Fees
04200 Trustee	1.00	3,750.00	100.00%	\$3,750.00
Subtotal Administration Fees - In Advance	ce 04/01/2024 - 03/31/2025	5		\$3,750.00
Incidental Expenses 04/01/2024 to 03/31/2025	3,750.00	0.0775		\$290. 6 3
Subtotal Incidental Expenses				\$290.63
TOTAL AMOUNT DUE				\$4,040.63



ENVIRONMENTAL

Crosscreek Environmental Inc.

111 61st Street East Palmetto, FL 34221

Invoice

Date 6/17/2024 **Invoice #** 17573

www.crosscreekenvironmental.com

Bill	T
------	---

Mira Lago West CDD c/o Inframark 501 S. Falkenburg Rd, Unit C-3 Tampa, FL 33619

Project Info	
Current Month Maintenance	

P.O. #

Terms Net 30

Phone # (941) 479-7811

Fax # (941) 479-7812

Due Date 7/17/2024

Description	Amou	nt		
Monthly stormwater pond maintenance of nuisance and exotic vegetation located within perimeter of the nine (9) ponds onsite. Treatments to occur once a month for a total of twelve (12) visits per year.				
Maintenance services to include the following: * Algae control * Floating vegetation control * Shoreline vegetation control * Submersed vegetation control * Aquatics consulting * Management reporting * Littoral shelf maintenance * Lifetime warranty on all erosion control work as long as Crosscreek Environmental is the onsite vendor.				
Pond #4 Monthly application of larvacide to surface of pond to help control midge flies. Applications to be done during normal vegetation management treatment events.				
Total maintenance cost = \$1,210/Month (\$14,520 Annually) plus \$81.00 a month for pond	#4			
No price increases to monthly maintenance cost for 2022 & 2023, Possible price increase for 2024 not to exceed 3%				
If the customer is not satisfied with the aquatic service provided, and the state of the aquatic management area declines due to Crosscreek Environmental Inc. negligence, the customer l right to cancel the service with no less than 30 days written notice to Crosscreek Environme	nas full			
	Subtotal	\$1,291.00		
Thank you for your business	Sales Tax (0.0%)	\$0.00		
	Total	\$1,291.00		
Crosscreek Environmental Inc.	Payments/Credits	\$0.00		
Crosscreek Environmental Inc.	Balance Due	\$1,291.00		

admin@crosscreekenv.com



12980 Tarpon Springs Road Odessa, FL 33556

pinelakellc.com

INVOICE

Date	Invoice No.
06/30/24	4471
Terms	Due Date
Net 30	07/30/24

BILL TO

Jennifer Goldyn Inframark 313 Campus Street Celebration, FL 33071

PROPERTY

Mira Lago West CDD Mira Lago West Circle Ruskin, FL 33570

Amount Due	Enclosed
\$2,499.99	

Please detach top portion and return with your payment.

QTY	'ITEM	UNIT PRICE	EXT PRICE	SALES TAX	LINE TOTAL
	#2640 - Mira Lago West CDD Maintenance 2024 July 2024		\$2,499.99	\$0.00	\$2,499.99
	Total		\$2,499.99	\$0.00	\$2,499.99



Amount Due by July 18, 2024

MIRA LAGO WEST COMMUNITY

704 YORK DALE DR, B PMP RUSKIN, FL 33570-3212

Statement Date: June 27, 2024

Amount Due:

Your Energy Insight

period last year.

previous period.

\$172.06

Due Date: July 18, 2024 Account #: 211008707989

Your average daily kWh used was 15.15% higher than the same

Your average daily kWh used was 0% higher than it was in your

DO NOT PAY. Your account will be drafted on July 18, 2024

Account Summary

Monthly Usage (kWh)

Feb

1300

1040

780

520

260

Jan

\$172.06
-\$173.22
\$173.22

Amount not paid by due date may be assessed a late payment charge and an additional deposit.

2024

Dec

Scan here to view your account online.

USE ANY OPTION BELOW: Log into TECOaccount.com

- Report and check status at TampaElectric.com/OutageMap
- Text OUT to 27079*
 - · Call 877-588-1010**
 - * If we don't recognize your number, register at TECOaccount.com.
 - ** 12-digit account number and zlo code required.

Learn about your newly redesigned bill and get deeper insights about your usage by visiting TECOaccount.com

Jun

Jul

Aug



Маг

Pay your bill online at TampaElectric.com

Oct

Nov

See reverse side of your paystub for more ways to pay.

Go Paperless, Go Green! Visit TampaElectric.com/Paperless to enroll now.

May

To ensure prompt credit, please return stub portion of this bill with your payment. Account #: 211008707989 **Due Date:** July 18, 2024

Amount Due:

Payment Amount: \$=

637803980287

Your account will be drafted on July 18, 2024

\$172.06

Mail payment to: **TECO** P.O. BOX 31318 TAMPA, FL 33631-3318



00004123 FTECO106272423502510 00000 01 00000000 4123 004 MIRA LAGO WEST COMMUNITY 210 N UNIVERSITY DRIVE, 702 **CORAL SPRINGS, FL 33071-7320**



Service For:

704 YORK DALE DR B PMP, RUSKIN, FL 33570-3212

Account #: 211008707989 Statement Date: June 27, 2024 Charges Due: July 18, 2024

Meter Read

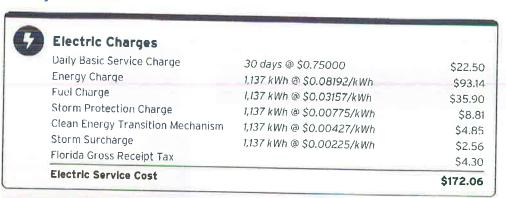
Meter Location: # B Pmp

Service Period: May 23, 2024 - Jun 21, 2024

Rate Schedule: General Service - Non Demand

Meter Number	Read Date	Current Reading	Previous =	Total Used	Multiplier	Billing Period
1000689095	06/21/2024	52,125	50,988	1,137 kWh	1	30 Days


Charge Details



Total Current Month's Charges

\$172.06

Avg kWh Used Per Day



Important Messages

Removing Your Envelope. We've noticed that you have been paying your bill electronically lately. To help cut down on clutter and waste, we are no longer including a remittance envelope with your bill. Should you want to mail in your payment, you can request a payment envelope by calling 813-223-0800 or simply use a regular envelope and address it to TECO P.O. Box 31318, Tampa, Florida 33631-3318.

For more information about your bill and understanding your charges, please visit TampaElectric.com

Ways To Pay Your Bill



Bank Draft

Visit TECOaccount.com for free recurring or one time payments via checking or savings account.



Toll Free:

In-Person

Find list of



Mail A Check

TECO P.O. Box 31318 Tampa, FL 33631-3318 Mail your payment in the enclosed envelope.

All Other

P.O. Box 111 Tampa, FL 33601-0111

Contact Us

Online

TampaElectric.com Phone:

Commercial Customer Care: 866-832-6249

Residential Customer Care: 813-223-0800 (Hillsborough)

863-299-0800 (Polk County) 888-223-0800 (All Other Counties) Hearing Impaired/TTY:

7-1-1

Power Outage: 877-588-1010

Energy-Saving Programs:

813-275-3909

Credit or Debit Card Pay by credit Card

using KUBRA EZ-Pay at TECOaccount.com. Convenience fee will be charged.



Phone

866-689-6469

Correspondences: Tampa Electric

Please Note: If you choose to pay your bill at a location not listed on our website or provided by Tampa Electric, you are paying someone who is not authorized to act as a payment agent at Tampa Electric. You bear the risk that this unauthorized party will relay the payment to Tampa Electric and do so in a timely fashion. Tampa Electric is not responsible for payments made to unauthorized agents, including their failure to deliver or timely deliver the payment to us. Such failures may result in late payment

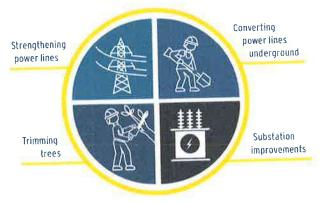


To continue providing 99.98 percent service reliability in blue skies and gray, Tampa Electric works year-round to strengthen our system against extreme weather events, such as hurricanes and tropical storms.

To deliver always-on power, we invest in technologies and enhancements that:

- Enable the automatic and remote restoration of service without sending a crew into the field.
- Upgrade critical energy management systems to ensure safe and reliable electric delivery.
- Restore power faster and with less overall cost through our Storm Protection Plan.

Our Storm Protection Plan includes:









Amount Due by July 18, 2024

MIRA LAGO WEST COMMUNITY

402 19TH ST NW RUSKIN, FL 33570-2960 Statement Date: June 27, 2024

Amount Due:

\$436.23

Due Date: July 18, 2024 Account #: 211008707815

DO NOT PAY. Your account will be drafted on July 18, 2024

Account Summary

\$436.23
\$436.23
-\$445.50
\$445.50

Amount not paid by due date may be assessed a late payment charge and an additional deposit.

2023 2024 Monthly Usage (kWh) 4200 3360 2520 1680 840 Oct Nov Dec Jun Jul Aug May Feb Mar Apr

Your Energy Insight



Your average daily kWh used was 2.94% higher than the same period last year.



Your average daily kWh used was .94% lower than it was in your previous period.



Scan here to view your account online.



USE ANY OPTION BELOW:

- Log into TECOaccount.com
- · Report and check status at TampaElectric.com/OutageMap
- Text OUT to 27079*
- Call 877-588-1010***
- * If we don't recognize your number, register at TECOaccount.com.
- ** 12-digit account number and zip code required.

Learn about your newly redesigned bill and get deeper insights about your usage by visiting TECOaccount.com



To ensure prompt credit, please return stub portion of this bill with your payment.

Account #: 211008707815 Due Date: July 18, 2024

Amount Due:

\$436.23

Payment Amount: \$

637803980286

Your account will be drafted on July 18, 2024

Mail payment to:

TECO P.O. BOX 31318 TAMPA, FL 33631-3318









MIRA LAGO WEST COMMUNITY 210 N UNIVERSITY DRIVE, 702 CORAL SPRINGS, FL 33071

Pay your bill online at TampaElectric.com

Go Paperless, Go Green! Visit TampaElectric.com/Paperless to enroll now.

See reverse side of your paystub for more ways to pay.



Service For:

402 19TH ST NW RUSKIN, FL 33570-2960 Account #: 211008707815 Statement Date: June 27, 2024 Charges Due: July 18, 2024

Meter Read

Service Period: May 23, 2024 - Jun 21, 2024

Rate Schedule: General Service - Non Demand

Meter Number	Read Date	Current Reading	Previous Reading	Total Used	Multiplier	Billing Period
1000811522	06/21/2024	14,876	11,723	3,153 kWh	1	30 Days

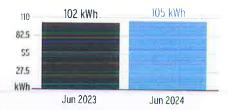
Charge Details

Electric Charges		
Dally Basic Service Charge Energy Charge Fuel Charge	30 days @ \$0.75000 3,153 kWh @ \$0.08192/kWh	\$22.50 \$258.29
Storm Protection Charge	3,153 kWh @ \$0.03157/kWh 3,153 kWh @ \$0.00775/kWh	\$99.54 \$24.44
Clean Energy Transition Mechanism Storm Surcharge	3,153 kWh @ \$0.00427/kWh 3,153 kWh @ \$0.00225/kWh	\$13.46 \$7.09
Florida Gross Receipt Tax Electric Service Cost		\$10.91 \$436.23

Total Current Month's Charges

\$436.23

Avg kWh Used Per Day



Important Messages

Removing Your Envelope. We've noticed that you have been paying your bill electronically lately. To help cut down on clutter and waste, we are no longer including a remittance envelope with your bill. Should you want to mail in your payment, you can request a payment envelope by calling 813-223-0800 or simply use a regular envelope and address it to TECO P.O. Box 31318, Tampa, Florida 33631-3318.

For more information about your bill and understanding your charges, please visit TampaElectric.com

Ways To Pay Your Bill



Bank Draft

Visit TECOaccount.com for free recurring or one time payments via checking or savings account.



In-Person Find list of

Payment Agents at TampaElectric.com



Mail A Check

TECO P.O. Box 31318 Tampa, FL 33631-3318 Mail your payment in the enclosed envelope.

All Other Correspondences:

Tampa Electric P.O. Box 111 Tampa, FL 33601-0111

Contact Us

Online:

TampaElectric.com Phone: Commercial Customer Care: 866-832-6249

Residential Customer Care: 813-223-0800 (Hillsborough)

863-299-0800 (Polk County) 888-223-0800 (All Other Counties) Hearing Impaired/TTY:

7-1-1

Power Outage: 877-588-1010

Energy-Saving Programs: 813-275-3909

Credit or Debit Card

Pay by credit Card using KUBRA EZ-Pay at TECOaccount.com. Convenience fee will be charged.



Phone

Toll Free: 866-689-6469

Please Note: If you choose to pay your bill at a location not listed on our website or provided by Tampa Electric, you are paying someone who is not authorized to act as a payment agent at Tampa Electric. You bear the risk that this unauthorized party will relay the payment to Tampa Electric and do so in a timely fashion. Tampa Electric is not responsible for payments made to unauthorized agents, including their failure to deliver or timely deliver the payment to us. Such failures may result in late payment charges to your account or service disconnection.

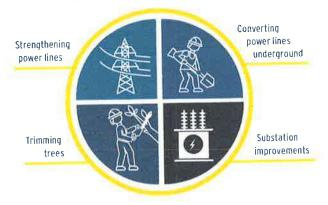


To continue providing 99.98 percent service reliability in blue skies and gray, Tampa Electric works year-round to strengthen our system against extreme weather events, such as hurricanes and tropical storms.

To deliver always-on power, we invest in technologies and enhancements that:

- Enable the automatic and remote restoration of service without sending a crew into the field.
- Upgrade critical energy management systems to ensure safe and reliable electric delivery.
- Restore power faster and with less overall cost through our Storm Protection Plan.

Our Storm Protection Plan includes:







CHECK REQUEST FORM

District Name:	Mira Lago West
Date:	17-Jul-24
Invoice Number:	071724 - 2022 Series
Please issue a check to:	Mira Lago West
Vendor Name:	Mira Lago West c/o US Bank
Vendor No.:	V00021
Check amount:	\$5,893.55
Please cut check from Acct. #:	Bank United GF # 9878
Please code to:	201-131000-1000
Check Description/Reason:	Transfer Assessments - 2022 Series FY23-24
Mailing instructions:	Send to US Bank via FedEx and include letter.
Due Date for Check:	ASAP
Requestor:	John Khatiblou
Manager's Approval:	
Date:	

Mira Lago West CDD

Community Development District 210 North University Drive, Suite 702 Coral Springs, Florida 33071 (954) 603-0033 / fax (954) 345-1292

July 17, 2024

U.S. Bank N.A - CDD Lockbox Svcs 122657 EP-MN-01LB 1200 Energy Park Drive St Paul, MN 55108

Re: Assessments Collections

To whom it may concern

Enclosed please find a check in the amount of \$ representing tax receipts collected for Mira Lago West CDD.

5,893.55

Please deposit these funds into the 2022 Revenue Fund (266155000)

Should you have any questions, please contact the District's Accountant, John Khatiblou John.Khatiblou@Inframark.com

Sincerely,

Mira Lago West CDD Community Development District

John Khatiblou

John Khatiblou District Accountant

MIRA LAGO WEST COMMUNITY DEVELOPMENT DISTRICT

Payment Register by Fund

For the Period from 08/01/2024 to 08/31/2024 (Sorted by Check / ACH No.)

Fund No.	Date	Payee	Invoice No.	Payment Description	Invoice / GL Description	G/L Account #	Amount Paid
GENE	RAL FU	IND - 001					
	# 100003 08/15/24	PINE LAKE NURSERY INC	4620	Invoice 000292	MAINTENANCE	534050-53901	\$2,499.99
OUEOK	# 400004					Check Total	\$2,499.99
001	# 100004 08/26/24	CROSSCREEK ENVIROMENTAL INC	18124	AUG 2024 STORMWATER MAINT	Aquatic Maintenance	546995-53901	\$1,291.00
OUE OIL	" 40000					Check Total	\$1,291.00
	# 100005 08/26/24	INFRAMARK LLC	#129902	Invoice 000296	JUNE 2024 POSTAGE MGMNT SVCS	549900-53901	\$2.56
						Check Total	\$2.56
	# 100006 08/30/24	INFRAMARK LLC	#130341	JULY 2024 MGMNT SVCS - POSTAGE	JULY 2024 MGMN SVCS POSTAGE	549900-53901	\$4.48
						Check Total	\$4.48
CHECK 001		HECTOR ORTIZ	080624	Invoice 000289	BOARD PAY 8/6/24	511001-51101	\$200.00
						Check Total	\$200.00
001 001	08/14/24	INFRAMARK LLC INFRAMARK LLC	128887 130524	JULY 2024 MGMT FEES Invoice 000293	ProfServ-Mgmt Consulting MANAGEMENT FEE MAY 2024	531027-51201 531027-51201	\$3,292.00 \$3,292.00
						Check Total	\$6,584.00
001		JENNIFER RAE PARRA	080624	Invoice 000288	BOARD PAY 8/11/24	511001-51101	\$200.00
						Check Total	\$200.00
001		LENNIE FINE	080624	Invoice 000290	BOARD PAY 8/6/24	511001-51101	\$200.00
						Check Total	\$200.00
001		SIMON J. SCHMIEDER	080624	Invoice 000294	BOARD PAY 8/6/24	511001-51101	\$200.00
						Check Total	\$200.00
	# DD1040 08/19/24	TECO ACH	072924-7815	Invoice 000287	BILL PRD 6/22-7/23/24	543006-53901	\$461.49
						Check Total	\$461.49
	# DD1041 08/19/24	TECO ACH	072924-7989	Invoice 000291	BILLPRD 6/22-7/23/24	543006-53901	\$181.47
						Check Total	\$181.47

MIRA LAGO WEST COMMUNITY DEVELOPMENT DISTRICT

Payment Register by Fund

For the Period from 08/01/2024 to 08/31/2024 (Sorted by Check / ACH No.)

Fu No	I Data	Payee	Invoice No.	Payment Description	Invoice / GL Description	G/L Account #	Amount Paid
						Fund Total	\$11,824.99

Total Checks Paid \$11,824.99



12980 Tarpon Springs Road Odessa, FL 33556

pinelakellc.com

INVOICE

Date	Invoice No.
07/31/24	4620
Terms	Due Date
Net 30	08/30/24

BILL TO

Jennifer Goldyn Inframark 313 Campus Street Celebration, FL 33071

PROPERTY

Mira Lago West CDD Mira Lago West Circle Ruskin, FL 33570

Amount Due	Enclosed
\$2,499.99	

Please detach top portion and return with your payment.

QTY	'ITEM	UNIT PRICE	EXT PRICE	SALES TAX	LINE TOTAL
	#2640 - Mira Lago West CDD Maintenance 2024 August 2024		\$2,499.99	\$0.00	\$2,499.99
	Total		\$2,499.99	\$0.00	\$2,499.99

Crosscreek Environmental Inc.

111 61st Street East Palmetto, FL 34221

Invoice

Date 8/19/2024 **Invoice #** 18124

Bill To
Mira Lago West CDD c/o Inframark 501 S. Falkenburg Rd, Unit C-3 Tampa, FL 33619

Project Info	
Current Month Maintenanc	e

P.O. # **Terms**

Net 30

Due Date

9/18/2024

Description	Amo	unt
Monthly stormwater pond maintenance of nuisance and exotic vegetation located woof the nine (9) ponds onsite. Treatments to occur once a month for a total of twelve (year.		1,291.00
Maintenance services to include the following: * Algae control * Floating vegetation control * Shoreline vegetation control * Submersed vegetation control * Aquatics consulting * Management reporting * Littoral shelf maintenance * Lifetime warranty on all erosion control work as long as Crosscreek Environmental vendor.	l is the onsite	
Pond #4		
Monthly application of larvacide to surface of pond to help control midge flies. Appl done during normal vegetation management treatment events.	lications to be	
$Total\ maintenance\ cost = \$1,\!210/Month\ (\$14,\!520\ Annually)\ plus\ \$81.00\ a\ month\ followed by the property of the prop$	or pond #4	
No price increases to monthly maintenance cost for 2022 & 2023, Possible price in not to exceed $3\%^{}$	ncrease for 2024	
If the customer is not satisfied with the aquatic service provided, and the state of the management area declines due to Crosscreek Environmental Inc. negligence, the cus right to cancel the service with no less than 30 days written notice to Crosscreek Environmental Inc.	stomer has full	
	Subtotal	\$1,291.00
Thank you for your business	Sales Tax (0.0%)	\$0.00
Thank you for your business	Total	\$1,291.00
	Payments/Credits	\$0.00
Crosscreek Environmental Inc.		



INVOICE

2002 West Grand Parkway North Suite 100 Katy, TX 77449

BILL TO

Mira Lago West Community Development District 313 Campus St Celebration FL 34747-4982 United States #129902

CUSTOMER ID

C4842

PO#

DATE
7/31/2024

NET TERMS
Net 30

DUE DATE
8/30/2024

Services provided for the Month of: June 2024

DESCRIPTION	QTY	UOM	RATE	MARKUP	AMOUNT
Postage 001-541006-51301-5000	1	Ea	2.56		2.56
Subtotal					2.56

Subtotal	\$2.56
Тах	\$0.00
Total Due	\$2.56

Remit To: Inframark LLC, PO BOX 733778, Dallas, Texas, 75373-3778

To pay by Credit Card, please contact us at 281-578-4299, 9:00am - 5:30pm EST, Monday – Friday. A surcharge fee may apply.

To pay via ACH or Wire, please refer to our banking information below:
Account Name: INFRAMARK, LLC
ACH - Bank Routing Number: 111000614 / Account Number: 912593196
Wire - Bank Routing Number: 021000021 / SWIFT Code: CHASUS33 / Account Number: 912593196

Please include the Customer ID and the Invoice Number on your form of payment.



INVOICE

2002 West Grand Parkway North Suite 100 Katy, TX 77449

BILL TO

Mira Lago West Community Development District 313 Campus St Celebration FL 34747-4982 United States #130341

CUSTOMER ID

C4842

PO#

DATE 8/2/2024 NET TERMS Net 30 DUE DATE 9/1/2024

Services provided for the Month of: July 2024

DESCRIPTION	QTY	UOM	RATE	MARKUP	AMOUNT
Mgmt Svcs - Postage	1	Ea	4.48		4.48
Subtotal					4.48

Subtotal	\$4.48
Tax	\$0.00
Total Due	\$4.48

Remit To: Inframark LLC, PO BOX 733778, Dallas, Texas, 75373-3778

To pay by Credit Card, please contact us at 281-578-4299, 9:00am - 5:30pm EST, Monday – Friday. A surcharge fee may apply.

To pay via ACH or Wire, please refer to our banking information below:
Account Name: INFRAMARK, LLC
ACH - Bank Routing Number: 111000614 / Account Number: 912593196
Wire - Bank Routing Number: 021000021 / SWIFT Code: CHASUS33 / Account Number: 912593196

Please include the Customer ID and the Invoice Number on your form of payment.

Board of Supervisors

	District Name: Mira Lago West CDD			
	Board Meeting Date:	Auç	gust 6, 2024	
	Name	In Attendance Please X	Paid	
1	Hector Ortiz	Х	\$200.00	
	Kristee Cole		8/6/2024	
	District Manager Signature	Dat	te	



INVOICE

2002 West Grand Parkway North Suite 100 Katy, TX 77449

BILL TO

Mira Lago West Community Development District 313 Campus St Celebration FL 34747-4982 United States INVOICE# #128887 CUSTOMER ID C4842 PO# DATE
7/31/2024

NET TERMS
Net 30

DUE DATE
8/30/2024

Services provided for the Month of: July 2024

DESCRIPTION	QTY	UOM	RATE	MARKUP	AMOUNT
Administrative Fees	1	Ea	3,292.00		3,292.00
Subtotal					3,292.00

\$3,292.00	Subtotal
\$0.00	Tax
\$3,292.00	Total Due

Remit To: Inframark LLC, PO BOX 733778, Dallas, Texas, 75373-3778

To pay by Credit Card, please contact us at 281-578-4299, 9:00am - 5:30pm EST, Monday – Friday. A surcharge fee may apply.

To pay via ACH or Wire, please refer to our banking information below:
Account Name: INFRAMARK, LLC
ACH - Bank Routing Number: 111000614 / Account Number: 912593196
Wire - Bank Routing Number: 021000021 / SWIFT Code: CHASUS33 / Account Number: 912593196

Please include the Customer ID and the Invoice Number on your form of payment.



INVOICE

2002 West Grand Parkway North Suite 100 Katy, TX 77449

BILL TO

Mira Lago West Community Development District 313 Campus St Celebration FL 34747-4982 United States INVOICE# #130524 CUSTOMER ID C4842 PO# DATE 8/2/2024 NET TERMS Net 30 DUE DATE 9/1/2024

Services provided for the Month of: August 2024

DESCRIPTION	QTY	UOM	RATE	MARKUP	AMOUNT
Administrative Fees	1	Ea	3,292.00		3,292.00
Subtotal					3,292.00

\$3,292.00	Subtotal
\$0.00	Tax
\$3,292.00	Total Due

Remit To: Inframark LLC, PO BOX 733778, Dallas, Texas, 75373-3778

To pay by Credit Card, please contact us at 281-578-4299, 9:00am - 5:30pm EST, Monday – Friday. A surcharge fee may apply.

To pay via ACH or Wire, please refer to our banking information below:
Account Name: INFRAMARK, LLC
ACH - Bank Routing Number: 111000614 / Account Number: 912593196
Wire - Bank Routing Number: 021000021 / SWIFT Code: CHASUS33 / Account Number: 912593196

Please include the Customer ID and the Invoice Number on your form of payment.

Board of Supervisors

Board Meeting Date: August 6, 2024	
In Attendance Name Please X Paid	
1 Jennifer Parra X \$200.00	
	0/000 1
Kristee Cole8/District Manager SignatureDate	6/2024

Board of Supervisors

	District Name:	Mira Lago West CDD	Mira Lago West CDD				
	Board Meeting Date:	A	August 6, 2024				
	Name	In Attendance Please X	Paid				
1	Lennie Fine	X	\$200.00				
	Kristee Cole	<u> </u>	Noto	8/6/2024			
	District Manager Signature	L	ate				

Board of Supervisors

	District Name:	Mira Lago West CDD	Mira Lago West CDD			
	Board Meeting Date:	A	ugust 6, 2024			
	Name	In Attendance Please X	Paid			
1	Sam Schmieder	Х	\$200.00			
	Kristee Cole	· -		8/6/2024		
	District Manager Signature	D	ate			



MIRA LAGO WEST COMMUNITY

402 19TH ST NW RUSKIN, FL 33570-2960 Statement Date: July 29, 2024

Amount Due: \$461.49

Due Date: August 19, 2024 **Account #:** 211008707815

DO NOT PAY. Your account will be drafted on August 19, 2024

Account Summary

Amount Due by August 19, 2024	\$461.49
Current Month's Charges	\$461.49
Previous Amount Due Payment(s) Received Since Last Statement	\$436.23 -\$436.23

Amount not paid by due date may be assessed a late payment charge and an additional deposit.

Your Energy Insight



Your average daily kWh used was **2.97% higher** than the same period last year.

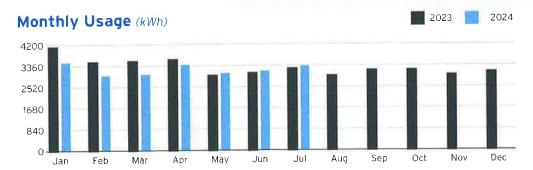


Your average daily kWh used was .95% lower than it was in your previous period.



Scan here to view your account online.





Learn about your newly redesigned bill and get deeper insights about your usage by visiting TECOaccount.com



To ensure prompt credit, please return stub portion of this bill with your payment.

Account #: 211008707815

Account #: 211008707815 **Due Date:** August 19, 2024

Pay your bill o

Pay your bill online at TampaElectric.com

See reverse side of your paystub for more ways to pay.

Go Paperless, Go Green! Visit TampaElectric.com/Paperless to enroll now.

Amount Due: \$461.49

Payment Amount: \$_____

625458339928

Your account will be drafted on August 19, 2024

Mail payment to: TECO P.O. BOX 31318 TAMPA, FL 33631-3318



MIRA LAGO WEST COMMUNITY 210 N UNIVERSITY DRIVE, 702 CORAL SPRINGS, FL 33071



Service For: 402 19TH ST NW RUSKIN, FL 33570-2960

Account #: 211008707815 Statement Date: July 29, 2024 Charges Due: August 19, 2024

Meter Read

Service Period: Jun 22, 2024 - Jul 23, 2024

Rate Schedule: General Service - Non Demand

Meter Number	Read Date	Current Reading	Previous Reading	Total Used	Multiplier	Billing Period
1000811522	07/23/2024	18,210	14,876	3,334 kWh	1	32 Days

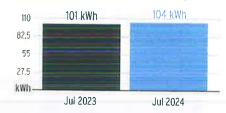
Charge Details

	Electric Service Cost		\$11.54
	Florida Gross Receipt Tax	3,334 KWII @ \$0.00223/KWII	\$7.50
	Storm Surcharge	3,334 kWh @ \$0.00225/kWh	,
	Clean Energy Transition Mechanism	3,334 kWh @ \$0.00427/kWh	\$14.24
	Storm Protection Charge	3,334 kWh @ \$0.00775/kWh	\$25.84
	Fuel Charge	3,334 kWh @ \$0.03157/kWh	\$105.25
	Energy Charge	3,334 kWh @ \$0.08192/kWh	\$273.12
	Daily Basic Service Charge	32 days @ \$0.75000	\$24.00
7	Electric Charges		

Total Current Month's Charges

\$461.49

Avg kWh Used Per Day



Important Messages

Removing Your Envelope. We've noticed that you have been paying your bill electronically lately. To help cut down on clutter and waste, we are no longer including a remittance envelope with your bill. Should you want to mail in your payment, you can request a payment envelope by calling 813-223-0800 or simply use a regular envelope and address it to TECO P.O. Box 31318, Tampa, Florida 33631-3318.

For more information about your bill and understanding your charges, please visit TampaElectric.com

Ways To Pay Your Bill



Bank Draft

Visit **TECOaccount.com** for free recurring or one time payments via checking or savings account.

Credit or Debit Card

Pay by credit Card

using KUBRA EZ-Pay

Convenience fee will

be charged.

at TECOaccount.com.



In-Person

Find list of
Payment Agents at
TampaElectric.com



Mail A Check

Payments:

TECO P.O. Box 31318 Tampa, FL 33631-3318 Mail your payment in the enclosed envelope.

0

Phone

Toll Free: 866-689-6469

All Other Correspondences: Tampa Electric

Contact Us

Online:

TampaElectric.com

Phone:

Commercial Customer Care: 866-832-6249

Residential Customer Care: 813-223-0800 (Hillsborough)

863-299-0800 (Polk County) 888-223-0800 (All Other Counties) Hearing Impaired/TTY:

7-1-1

Power Outage: 877-588-1010

Energy-Saving Programs:

813-275-3909

Please Note: If you choose to pay your bill at a location not listed on our website or provided by Tampa Electric, you are paying someone who is not authorized to act as a payment agent at Tampa Electric. You bear the risk that this unauthorized party will relay the payment to Tampa Electric and do so in a timely fashion. Tampa Electric is not responsible for payments made to unauthorized agents, including their failure to deliver or timely deliver the payment to us. Such failures may result in late payment charges to your account or service disconnection.

WHY IS MY SUMMER ELECTRIC BILL HIGHER?

It can be a combination of things, including insulation and window coverings - but the biggest culprit is typically air conditioning.

78 +

The hotter it is outside, the harder your A/C is working and the more it costs you.

You may have heard that setting your thermostat at 78 degrees can reduce your electric bill – it can! While 78 is great, your A/C still has to run longer and harder to keep up as the summer starts to sizzle.

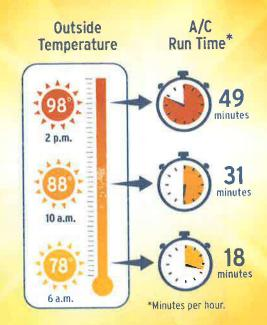
The chart at right shows how much your A/C runs on a hot summer day.

To help you save, we've developed a webpage loaded with tips and tricks.

Scan QR code or go to:

TampaElectric.com/SummerBills





Based on a 1,700 sq. ft. home with a 13 SEER 3-ton A/C unit set at 78°.






Scammers are calling. DON'T BE A VICTIM.

- Scammers can alter caller ID numbers to make it look like TECO is calling.
- We will never ask you to purchase a prepaid card or download a payment app.
- · Know what you owe. Reference your most recent bill or log in to your online account.
- If you think a call is a scam, hang up.

To learn more, or to report a scam, visit TampaElectric.com/Scam



Our outage map and electronic notifications make it easy to see and report outages and get the information you need to plan.



Stay up to date on your electric service with these convenient options.



Sign up at TECOaccount.com





Go to or STATUS to 27079* TampaElectric.com/Outage



Call us at 877-588-1010**

Visit TampaElectric.com/Outage



Do you rely on electrically powered medical equipment? Enroll in Medical Watch at TampaElectric.com/MedicalWatch.



^{*}If the number you text from is not recognized, you will need to register for an online account to report outages and get notification. **12-digit account number and zip code required.



MIRA LAGO WEST COMMUNITY

704 YORK DALE DR, B PMP RUSKIN, FL 33570-3212

\$181.47 Amount Due:

Statement Date: July 29, 2024

Due Date: August 19, 2024

Your Energy Insight

period last year.

previous period.

Account #: 211008707989

Your average daily kWh used was 5.13% lower than the same

Your average daily kWh used was 2.63% lower than it was in your

DO NOT PAY. Your account will be drafted on August 19, 2024

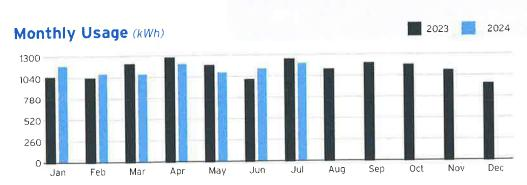
Account Summary

Amount Due by August 19, 2024	\$181.47
Current Month's Charges	\$181.47
Previous Amount Due Payment(s) Received Since Last Statement	\$172.06 -\$172.06
Current Service Period: June 22, 2024 - July 23, 2024	

Amount not paid by due date may be assessed a late payment charge and an additional deposit.

Scan here to view your account online.





Learn about your newly redesigned bill and get deeper insights about your usage by visiting TECOaccount.com



Pay your bill online at TampaElectric.com

See reverse side of your paystub for more ways to pay.

Go Paperless, Go Green! Visit TampaElectric.com/Paperless to enroll now.



00004196 FTECO107292423290510 00000 01 00000000 4196 004 MIRA LAGO WEST COMMUNITY 210 N UNIVERSITY DRIVE, 702 CORAL SPRINGS, FL 33071-7320

\$181.47 Amount Due: Payment Amount: \$_

625458339929

Your account will be drafted on August 19, 2024

Account #: 211008707989 Due Date: August 19, 2024

Mail payment to: **TECO** P.O. BOX 31318 TAMPA, FL 33631-3318

To ensure prompt credit, please return stub portion of this bill with your payment.



Service For:

704 YORK DALE DR B PMP, RUSKIN, FL 33570-3212 Account #: 211008707989 Statement Date: July 29, 2024 Charges Due: August 19, 2024

Meter Read

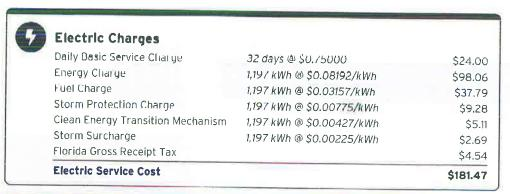
Meter Location: # B Pmp

Service Period: Jun 22, 2024 - Jul 23, 2024

Rate Schedule: General Service - Non Demand

Meter Number	Read Date	Current Reading	Previous Reading	Total Used	Multiplier	Billing Period
1000689095	07/23/2024	53,322	52,125	1,197 kWh	1	32 Days


Charge Details



Total Current Month's Charges

\$181.47

Avg kWh Used Per Day



Important Messages

Removing Your Envelope. We've noticed that you have been paying your bill electronically lately. To help cut down on clutter and waste, we are no longer including a remittance envelope with your bill. Should you want to mail in your payment, you can request a payment envelope by calling 813-223-0800 or simply use a regular envelope and address it to TECO P.O. Box 31318, Tampa, Florida 33631-3318.

For more information about your bill and understanding your charges, please visit TampaElectric.com

Ways To Pay Your Bill



Bank Draft

savings account.

Pay by credit Card

using KUBRA EZ-Pay

at TECOaccount.com.

Visit **TECOaccount.com** for free recurring or one time payments via checking or

Credit or Debit Card



In-Person

Find list of Payment Agents at TampaElectric.com



Mail A Check

Payments:

TECO P.O. Box 31318 Tampa, FL 33631-3318 Mail your payment in the enclosed envelope.

All Other

P.O. Box 111

Tampa, FL 33601-0111

Contact Us

Online:

TampaElectric.com

Phone:

Commercial Customer Care: 866-832-6249

Residential Customer Care:

813-223-0800 (Hillsborough) 863-299-0800 (Polk County) 888-223-0800 (All Other Counties) Hearing Impaired/TTY:

7-1-1

Power Outage: 877-588-1010

Energy Saving Programs:

813-275-3909

Convenience fee will be charged.



Phone

Toll Free: 866-689-6469

-6469 Correspondences: Tampa Electric

Please Note: If you choose to pay your bill at a location not listed on our website or provided by Tampa Electric, you are paying someone who is not authorized to act as a payment agent at Tampa Electric. You bear the risk that this unauthorized party will relay the payment to Tampa Electric and do so in a timely fashion. Tampa Electric is not charges to your account or service disconnection.

WHY IS MY SUMMER ELECTRIC BILL HIGHER?

It can be a combination of things, including insulation and window coverings - but the biggest culprit is typically air conditioning.

The hotter it is outside, the harder your A/C is working and the more it costs you.

You may have heard that setting your thermostat at 78 degrees can reduce your electric bill – it can! While 78 is great, your A/C still has to run longer and harder to keep up as the summer starts to sizzle.

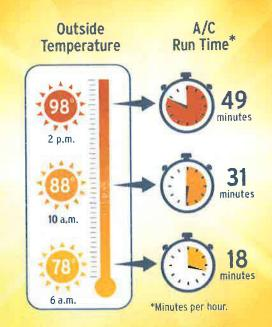
The chart at right shows how much your A/C runs on a hot summer day.

To help you save, we've developed a webpage loaded with tips and tricks.

Scan OR code or go to:

TampaElectric.com/SummerBills





Based on a 1,700 sq. ft. home with a 13 SEER 3-ton A/C unit set at 78°.






Scammers are calling. DON'T BE A VICTIM.

- Scammers can alter caller ID numbers to make it look like TECO is calling.
- We will never ask you to purchase a prepaid card or download a payment app.
- Know what you owe. Reference your most recent bill or log in to your online account.
- If you think a call is a scam, hang up.

To learn more, or to report a scam, visit TampaElectric.com/Scam



Our outage map and electronic notifications make it easy to see and report outages and get the information you need to plan.



Stay up to date on your electric service with these convenient options.



Sign up at TECOaccount.com



Text OUT, UPDATE



or STATUS to 27079* TampaElectric.com/Outage



Call us at 877-588-1010**

Visit TampaElectric.com/Outage



Do you rely on electrically powered medical equipment? Enroll in Medical Watch at TampaElectric.com/MedicalWatch.



^{*}If the number you text from is not recognized, you will need to register for an online account to report outages and get notification. **12-digit account number and zip code required.

MIRA LAGO WEST COMMUNITY DEVELOPMENT DISTRICT

Payment Register by Fund

For the Period from 09/01/2024 to 09/30/2024 (Sorted by Check / ACH No.)

Fund No.	Date	Payee	Invoice No.	Payment Description	Invoice / GL Description	G/L Account #	Amount Paid
<u>GENE</u>	RAL FU	ND - 001					
CHECK : 001	# 100007 09/19/24	INFRAMARK LLC	#132218	AUG 2024 POSTAGE MGMNT SVC	AUG 2024 POSTAGE	549900-53901	\$2.02
001	09/19/24	INFRAMARK LLC	#132435	SEPT 2024 ADMIN FEES	MANAGEMENT FEE SEPT 2024	531027-51201	\$3,292.00
CHECK	# 100008					Check Total	\$3,294.02
001	09/19/24	CROSSCREEK ENVIROMENTAL INC	18515	SEPT 2024 STORMWATER POND MAINT	Aquatic Maintenance	546995-53901	\$1,291.00
CHECK	# 100009					Check Total	\$1,291.00
001	09/19/24	PINE LAKE NURSERY INC	4806	SEPT 2024 MAINT	MAINTENANCE SEPT 2024	534050-53901	\$2,499.99
CHECK	# 100010					Check Total	\$2,499.99
001	09/26/24	BERGER, TOOMBS, ELAM, GAINES & FRANK	368593	AUDIT FY23	AUDIT FY 09/30/23	532002-51301	\$3,250.00
CHECK	# DD1042					Check Total	\$3,250.00
001		TECO ACH	082724-7989 ACH	SVC PRD 07/24/24-08/21/24	Electricity - General	543006-53901	\$165.79
CHECK	# DD1043					Check Total	\$165.79
001	09/17/24	TECO ACH	082724-7815	SVC PRD 07/24/24-08/21/24	Electricity - General	543006-53901	\$429.04
						Check Total	\$429.04
						Fund Total	\$10,929.84
						Total Checks Paid	\$10,929.84



INVOICE

2002 West Grand Parkway North Suite 100 Katy, TX 77449

BILL TO

Mira Lago West Community Development District 313 Campus St Celebration FL 34747-4982 United States INVOICE# #132218 CUSTOMER ID C4842 PO# DATE
9/4/2024

NET TERMS

Net 30

DUE DATE
10/4/2024

Services provided for the Month of: August 2024

DESCRIPTION	QTY	UOM	RATE	MARKUP	AMOUNT
Postage 001-541006-51301-5000	1	Ea	2.02		2.02
Subtotal					2.02

\$2.02	Subtotal
\$0.00	Tax
\$2.02	Total Due

Remit To: Inframark LLC, PO BOX 733778, Dallas, Texas, 75373-3778

To pay by Credit Card, please contact us at 281-578-4299, 9:00am - 5:30pm EST, Monday – Friday. A surcharge fee may apply.

To pay via ACH or Wire, please refer to our banking information below:
Account Name: INFRAMARK, LLC
ACH - Bank Routing Number: 111000614 / Account Number: 912593196
Wire - Bank Routing Number: 021000021 / SWIFT Code: CHASUS33 / Account Number: 912593196

Please include the Customer ID and the Invoice Number on your form of payment.



INVOICE

2002 West Grand Parkway North Suite 100 Katy, TX 77449

BILL TO

Mira Lago West Community Development District 313 Campus St Celebration FL 34747-4982 United States #132435

CUSTOMER ID

C4842

PO#

DATE
9/5/2024

NET TERMS
Net 30

DUE DATE
10/5/2024

Services provided for the Month of: September 2024

DESCRIPTION	QTY	UOM	RATE	MARKUP	AMOUNT
Administrative Fees	1	Ea	3,292.00		3,292.00
Subtotal					3,292.00

\$3,292.00	Subtotal
\$0.00	Tax
\$3,292.00	Total Due

Remit To: Inframark LLC, PO BOX 733778, Dallas, Texas, 75373-3778

To pay by Credit Card, please contact us at 281-578-4299, 9:00am - 5:30pm EST, Monday – Friday. A surcharge fee may apply.

To pay via ACH or Wire, please refer to our banking information below:
Account Name: INFRAMARK, LLC
ACH - Bank Routing Number: 111000614 / Account Number: 912593196
Wire - Bank Routing Number: 021000021 / SWIFT Code: CHASUS33 / Account Number: 912593196

Please include the Customer ID and the Invoice Number on your form of payment.

ENVIRONMENTAL

Crosscreek Environmental Inc.

111 61st Street East Palmetto, FL 34221

Invoice

Date 9/16/2024 **Invoice #** 18515

M' - I IAI - I CDD		
Mira Lago West CDD c/o Inframark 501 S. Falkenburg Rd, Unit C-3 Tampa, FL 33619	nit C-3	

Project Info
Current Month Maintenance

P.O. # Terms

Net 30

Due Date

10/16/2024

Description	Amour	nt
Monthly stormwater pond maintenance of nuisance and exotic vegetation located within pe of the nine (9) ponds onsite. Treatments to occur once a month for a total of twelve (12) visi year.		1,291.00
Maintenance services to include the following: * Algae control * Floating vegetation control * Shoreline vegetation control * Submersed vegetation control * Aquatics consulting * Management reporting * Littoral shelf maintenance * Lifetime warranty on all erosion control work as long as Crosscreek Environmental is the evendor.	onsite	
Pond #4 Monthly application of larvacide to surface of pond to help control midge flies. Applications done during normal vegetation management treatment events.	s to be	
Total maintenance cost = \$1,210/Month (\$14,520 Annually) plus \$81.00 a month for pond	#4	
**No price increases to monthly maintenance cost for 2022 & 2023, Possible price increase not to exceed 3% **	for 2024	
If the customer is not satisfied with the aquatic service provided, and the state of the aquatic management area declines due to Crosscreek Environmental Inc. negligence, the customer right to cancel the service with no less than 30 days written notice to Crosscreek Environmental Inc.	has full	
	Subtotal	\$1,291.00
Thank you for your business	Sales Tax (0.0%)	\$0.00
	Total	\$1,291.00
Crosscreek Environmental Inc.	Payments/Credits	\$0.00
Clossiteer Environmental Inc.	Balance Due	\$1,291.00



12980 Tarpon Springs Road Odessa, FL 33556

pinelakellc.com

INVOICE

Date	Invoice No.
08/30/24	4806
Terms	Due Date
Net 30	09/29/24

BILL TO

Jennifer Goldyn Inframark 313 Campus Street Celebration, FL 33071

PROPERTY

Mira Lago West CDD Mira Lago West Circle Ruskin, FL 33570

Amount Due	Enclosed
\$2,499.99	

Please detach top portion and return with your payment.

QTY	/ ITEM	UNIT PRICE	EXT PRICE	SALES TAX	LINE TOTAL
	#2640 - Mira Lago West CDD Maintenance 2024 September 2024		\$2,499.99	\$0.00	\$2,499.99
	Total		\$2,499,99	\$0.00	\$2,499,99



Certified Public Accountants PL

600 Citrus Avenue Suite 200 Fort Pierce, Florida 34950

772/461-6120 FAX: 772/468-9278



MIRA LAGO WEST COMMUNITY DEVELOPMENT DISTRICT 3434 COLWELL AVENUE SUITE 200 TAMPA, FL 33614

Invoice No. Date Client No.

368593 08/25/2024 20664

Services rendered in connection with the audit of the Basic Financial Statements as of and for the year ended September 30, 2023.

Total Invoice Amount

3,250.00

You can pay online at: https://treasurecoastcpas.com or

Scan to Pay

Berger, Toombs, Elam, Gaines, Frank, McGulre & Gonano CPAs PL Involce Payment



O CPACHARGE

We accept major credit cards. A 3% fee will be applied.

Please enter client number on your check. Finance charges are calculated on balances over 30 days old at an annual percentage rate of 18%.



MIRA LAGO WEST COMMUNITY

704 YORK DALE DR, B PMP RUSKIN, FL 33570-3212

Statement Date: August 27, 2024

Amount Due:

Your Energy Insight

previous period.

last year.

\$165.79

Due Date: September 17, 2024 Account #: 211008707989

Your average daily kWh used was 0% higher than the same period

Your average daily kWh used was 2.7% higher than it was in your

> Scan here to view your account online.

DO NOT PAY. Your account will be drafted on September 17, 2024

Account Summary

Amount Due by September 17, 2024	\$165.79
Current Month's Charges	\$165.79
Previous Amount Due Payment(s) Received Since Last Statement	\$181.47 -\$181.47
Current Service Period: July 24, 2024 - August 21, 2024	

Amount not paid by due date may be assessed a late payment charge and an additional deposit.

Go paperless and get payment reminders

so you never lose

track of your bill.

TampaElectric.com/Paperless

Monthly Usage (kWh) 1300 1040 780 520 260 Sep Aua May Jan

Learn about your newly redesigned bill and get deeper insights about your usage by visiting TECOaccount.com



Pay your bill online at TampaElectric.com See reverse side of your paystub for more ways to pay.

Go Paperless, Go Green! Visit TampaElectric.com/Paperless to enroll now.

00004124 FTECO108272423365110 00000 01 00000000 4124 004 MIRA LAGO WEST COMMUNITY 210 N UNIVERSITY DRIVE, 702 CORAL SPRINGS, FL 33071-7320

Due Date: September 17, 2024 \$165.79 **Amount Due:** Payment Amount: \$_

618050963289

Your account will be drafted on September 17, 2024

Account #: 211008707989

Mail payment to: **TECO** P.O. BOX 31318 TAMPA, FL 33631-3318

To ensure prompt credit, please return stub portion of this bill with your payment.

Make check payable to: TECO Please write your account number on the memo line of your check.



Service For: 704 YORK DALE DR B PMP, RUSKIN, FL 33570-3212

Account #: 211008707989 Statement Date: August 27, 2024 Charges Due: September 17, 2024

Meter Read

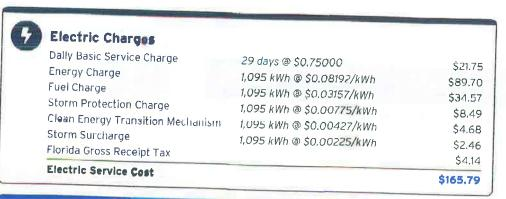
Meter Location: # B Pmp

Service Period: Jul 24, 2024 - Aug 21, 2024

Rate Schedule: General Service - Non Demand


				 o mon bemana		
Meter Number	Read Date	Current Reading	Previous Reading	Total Used	Multiplier	Billing Period
1000689095	08/21/2024	54,417	53,322	1,095 kWh	1	29 Days
		11477			1	5, 50,5

Charge Details



Total Current Month's Charges \$165.79

Avg kWh Used Per Day



Important Messages

Removing Your Envelope. We've noticed that you have been paying your bill electronically lately. To help cut down on clutter and waste, we are no longer including a remittance envelope with your bill. Should you want to mail in your payment, you can request a payment envelope by calling 813-223-0800 or simply use a regular envelope and address it to TECO P.O. Box 31318, Tampa, Florida 33631-3318.

Quarterly fuel source update

Tampa Electric's diverse fuel mix for the 12-month period ending June 2024 includes 80% natural gas, 9% solar, 8% purchased power, and 3% coal.

For more information about your bill and understanding your charges, please visit TampaElectric.com

Ways To Pay Your Bill



Bank Draft

Visit TECOeccount.com for free recurring or one time payments via checking or savings account.

Credit or Debit Card

Pay by credit Card

using KUBRA EZ-Pay

at TECOaccount.com.

Convenience fee will

be charged.



In-Person

Find list of Payment Agents at TampaElectric.com



Mall A Check

Payments:

TECO P.O. Box 31318 Tampa, FL 33631-3318 Mail your payment in the enclosed envelope.



Phone Toll Free:

866-689-6469

All Other Correspondences:

Tampa Electric P.O. Box 111 Tampa, FL 33601-0111

Contact Us

Online:

TampaElectric.com Phone:

Commercial Customer Care: 866-832-6249

Residential Customer Care: 813-223-0800 (Hillsborough) 863-299-0800 (Polk County) 888-223-0800 (All Other Counties)


Hearing Impaired/TTY: 7-1-1

Power Outage: 877-588-1010

Energy-Saving Programs: 813-275-3909

Please Note: If you choose to pay your bill at a location not listed on our website or provided by Tampa Electric, you are paying someone who is not authorized to act as a payment agent at Tampa Electric. You bear the risk that this unauthorized party will relay the payment to Tampa Electric and do so in a timely fashion. Tampa Electric is not responsible for payments made to unauthorized agents, including their failure to deliver or timely deliver the payment to us. Such failures may result in late payment charges to your account or service disconnection.

POWER OUT?



Protect yourself and your loved ones during storm season. Visit **TampaElectric.com/StormCenter** for resources.

 Message and data rates may apply. Please have your 12-digit account number and zip code ready for new registrations.





Text OUT, UPDATE or STATUS to 27079*



Call **877-588-1010** and add to your contacts for future use.



Go to and bookmark
TampaElectric.com/Outage



Scan this code to our outage map



Stay up to date on outages.Sign up for outage notifications at **TECOaccount.com**







MIRA LAGO WEST COMMUNITY

402 19TH ST NW RUSKIN, FL 33570-2960 Statement Date: August 27, 2024

Amount Due:

\$429.04

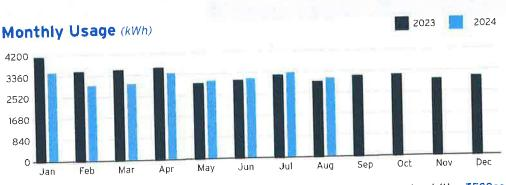
Due Date: September 17, 2024 Account #: 211008707815

DO NOT PAY. Your account will be drafted on September 17, 2024

Account Summary

Amount Due by September 17, 2024	\$429.04
Current Month's Charges	\$429.04
Previous Amount Due Payment(s) Received Since Last Statement	\$461.49 -\$461.49
Current Service Period: July 24, 2024 - August 21, 2024	

Amount not paid by due date may be assessed a late payment charge and an additional deposit.



Your Energy Insight



Your average daily kWh used was **4.9% higher** than the same period last year.



Your average daily kWh used was 2.88% higher than it was in your previous period.



Scan here to view your account online.



Go paperless and get payment reminders so you never lose track of your bill.



TampaElectric.com/Paperless

Learn about your newly redesigned bill and get deeper insights about your usage by visiting TECOaccount.com



To ensure prompt credit, please return stub portion of this bill with your payment. Account #: 211008707815

Due Date: September 17, 2024

Pay your bill online at TampaElectric.com See reverse side of your paystub for more ways to pay.

Go Paperless, Go Green! Visit TampaElectric.com/Paperless to enroll now.

\$429.04 **Amount Due:** Payment Amount: \$_

618050963288

Your account will be drafted on September 17, 2024

Mail payment to: **TECO** P.O. BOX 31318 TAMPA, FL 33631-3318



MIRA LAGO WEST COMMUNITY 210 N UNIVERSITY DRIVE, 702 CORAL SPRINGS, FL 33071



Service For:402 19TH ST NW
RUSKIN, FL 33570-2960

Account #: 211008707815 Statement Date: August 27, 2024 Charges Due: September 17, 2024

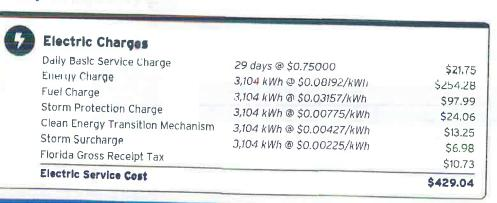
Meter Read

Service Period: Jul 24, 2024 - Aug 21, 2024

Rate Schedule: General Service - Non Demand


Meter Number	Read Date	Current Reading	Previous Reading	- Total Used	Multiplier	Billing Period
1000811522	08/21/2024	21,314	18,210	3,104 kWh	1	29 Days

Charge Details



Total Current Month's Charges \$429.04

Avg kWh Used Per Day



Important Messages

Removing Your Envelope. We've noticed that you have been paying your bill electronically lately. To help cut down on clutter and waste, we are no longer including a remittance envelope with your bill. Should you want to mail in your payment, you can request a payment envelope by calling 813-223-0800 or simply use a regular envelope and address it to TECO P.O. Box 31318, Tampa, Florida 33631-3318.

Quarterly fuel source update

Tampa Electric's diverse fuel mix for the I2-month period ending June 2024 includes 80% natural gas, 9% solar, 8% purchased power, and 3% coal.

For more information about your bill and understanding your charges, please visit TampaElectric.com

Ways To Pay Your Bill



Bank Draft

Visit **TECOaccount.com** for free recurring or one time

free recurring or one time payments via checking or savings account.



using KUBRA EZ-Pay at **TECOaccount.com**. Convenience fee will be charged.



In-Person

Find list of
Payment Agents at
TampaElectric.com

TampaElectric.com

Phone Toll Free: 866-689-6469

Mail A Check

Payments: TECO

P.O. Box 31318 Tampa, Fl. 33631-3318 Mail your payment in the enclosed envelope.

All Other
Correspondences:

Tampa Electric P.O. Box 111 Tampa, FL 33601-0111

Contact Us

Online:

TampaElectric.com

Phone:

Commercial Customer Care: 866-832-6249

Residential Customer Care: 813-223-0800 (Hillsborough)

813-223-0800 (Hillsborough) 863-299-0800 (Polk Countly) 888-223-0800 (All Other Countles) Hearing Impaired/TTY:

7-1-1

Power Outage: 877-588-1010 Energy-Saving Programs:

813-275-3909

Please Note: If you choose to pay your bill at a location not listed on our website or provided by Tampa Electric, you are paying someone who is not authorized to act as a payment agent at Tampa Electric. You bear the risk that this unauthorized party will relay the payment to Tampa Electric and do so in a timely fashion. Tampa Electric is not charges to your account or service disconnection.

POWER OUT?



Protect yourself and your loved ones during storm season. Visit **TampaElectric.com/StormCenter** for resources.

 Message and data rates may apply. Please have your 12-digit account number and zip code ready for new registrations.





Text OUT, UPDATE or STATUS to 27079*



Call **877-588-1010** and add to your contacts for future use.



Go to and bookmark
TampaElectric.com/Outage



Scan this code to our outage map



Stay up to date on outages.Sign up for outage notifications at **TECOaccount.com**





MIRA LAGO WEST COMMUNITY DEVELOPMENT DISTRICT

Payment Register by Fund

For the Period from 10/01/24 to 10/31/24 (Sorted by Check / ACH No.)

Fund No.	Date	Payee	Invoice No.	Payment Description	Invoice / GL Description	G/L Account #	Amount Paid
GENE	RAL F	<u>UND - 001</u>					
CHECK 001	# 100011	EGIS INSURANCE ADVISORS	24430	INSURANCE POLICY 100124634	INSURANCE POLICY 10/01/24-10/01/25	545002-51301	\$3,596.00
001		EGIS INSURANCE ADVISORS	24430	INSURANCE POLICY 100124634	INSURANCE POLICY	545008-51301	\$3,270.00
CHECK	# 100012					Check Total	\$6,866.00
001		OBSERVER MEDIA GROUP,INC.	24-02861H	LEGAL AD	LEGAL AD 09/20/24	548002-51301	\$70.00
CHECK	# 100013					Check Total	\$70.00
001	10/09/24	PINE LAKE NURSERY INC	5122	MAINTENANCE OCT 2024	Contracts-Landscape	534050-53901	\$2,499.99
	# 100014					Check Total	\$2,499.99
001	10/31/24	CROSSCREEK ENVIROMENTAL INC	18711	STORMWATER POND MAINT	Aquatic Maintenance	546995-53901	\$1,291.00
	# 100015	N/EDAMARY / LO				Check Total	\$1,291.00
001	10/31/24	INFRAMARK LLC	135436	OCT 2024 MGMNT SVCS	MANAGEMENT FEE OCT 2024	531027-51201	\$3,292.00
CHECK 001	# DD1044	TECO ACH	002724 7090 ACH	SVC PRD 08/22/24-09/23/24	Electricity - General	Check Total 543006-53901	\$3,292.00 \$150.91
001	10/18/24	TECO ACH	092724-7989 ACH	SVC PRD 08/22/24-09/23/24	Electricity - General	Check Total	\$150.91
CHECK 001	# DD1045	TECO ACH	092724-7815 ΔCH	SVC PRD 08/22/24-09/23/24	Electricity - General	543006-53901	\$491.74
001	.0,10,24	.200011	332727731371011	O.S. NO OGILLE I GOLGILA		Check Total	\$491.74
						_	\$14,661.64

Total Checks Paid \$14,661.64



Mira Lago West Community Development District c/o Inframark 313 Campus Street Celebration, FL 34747

INVOICE

Customer	Mira Lago West Community Development District
Acct #	498
Date	08/19/2024
Customer Service	Christina Wood
Page	1 of 1

Payment Information				
Invoice Summary	\$	6,866.00		
Payment Amount				
Payment for:	Invoice#24430			
100124634				

Thank You

Please detach and return with payment

Customer: Mira Lago West Community Development District

Invoice	Effective	Transaction	Description	Amount
24430	10/01/2024	Renew policy	Policy #100124634 10/01/2024-10/01/2025 Florida Insurance Alliance Package - Renew policy Due Date: 8/19/2024	Amount 6,866.00
		•		Total

Total 6,866.00

Thank You

FOR PAYMENTS SENT OVERNIGHT:

Bank of America Lockbox Services, Lockbox 748555, 6000 Feldwood Rd. College Park, GA 30349

Remit Payment To: Egis Insurance Advisors	(321)233-9939	Date
P.O. Box 748555	j	08/19/2024
Atlanta, GA 30374-8555	sclimer@egisadvisors.com	00/19/2024

Business Observer

1970 Main Street 3rd Floor Sarasota, FL 34236 , 941-906-9386 x322

INVOICE

Legal Advertising

Invoice # 24-02861H

Date 09/20/2024

Attn:

Mira Lago West CDD Inframark 210 N UNIVERSITY DR, SUITE 702 CORAL SPRINGS FL 33071 Please make checks payable to: (Please note Invoice # on check) Business Observer 1970 Main Street 3rd Floor Sarasota, FL 34236

Description

Amount

Serial # 24-02861H

Meeting Notice

\$70.00

RE: Mira Lago 2024/2025 Meeting Schedule Published: 9/20/2024

Important Message

Paid

Total

() **\$70.00**

Please include our Serial # on your check

Pay by credit card online: https://legals.

businessobserverfl.

Payment is expected within 30 days of the first publication date of your notice.

Attention: If you are a government agency and you believe that you qualify for a 15% discount to the second insertion of your notice per F.S. revision 50.061, please inform Kristen Boothroyd directly at 941-906-9386 x323.

NOTICE

The Business Observer makes every effort to ensure that its public notice advertising is accurate and in full compliance with all applicable statutes and ordinances and that its information is correct. Nevertheless, we ask that our advertisers scrutinize published ads carefully and alert us immediately to any errors so that we may correct them as soon as possible. We cannot accept responsibility for mistakes beyond bearing the cost of republishing advertisements that contain errors.

Business Observer

1970 Main Street 3rd Floor Sarasota, FL 34236 , 941-906-9386 x322

INVOICE

Legal Advertising

NOTICE OF PUBLIC MEETING DATES MIRA LAGO WEST COMMUNITY DEVELOPMENT DISTRICT

The Board of Supervisors of the Mira Lago West Community Development District will hold its regular meetings for Fiscal Year 2024/2025 at 7:00 PM at the South-Shore Regional Library, located at 15816 Beth Shields Way, Ruskin, Florida 33573 on the dates as follows:

December 2, 2024 March 3, 2025 June 2, 2025 August 4, 2025

The meetings will be open to the public and will be conducted in accordance with the provisions of Florida Law for Community Development Districts. Any meeting may be continued in progress without additional published notice to a time, date and location to be stated on the record at the meeting.

There may be occasions when one or more Supervisors will participate by telephone. At the above location will be present a speaker telephone so that any interested person can attend the meeting and be fully informed of the discussions taking place either in person or by telephone communication. The meeting may be continued in progress without additional notice to a time, date, and location stated on the record at the meeting.

Pursuant to provisions of the Americans with Disabilities Act, any person requiring special accommodations to participate in this meeting is asked to advise the District Office at (407) 566-1935, at least 48 hours before the meetings. If you are hearing or speech impaired, please contact the Florida Relay Service at (800) 955-8770, who can aid you in contacting the District Office.

A person who decides to appeal any decision made by the Board at the meeting with respect to any matter considered at the meeting is advised that person will need a record of the proceedings and that accordingly, the person may need to ensure that a verbatim record of the proceedings is made including the testimony and evidence upon which such appeal is to be based.

Kristee Cole District Manager September 20, 2024

24-02861H

Attention: If you are a government agency and you believe that you qualify for a 15% discount to the second insertion of your notice per F.S. revision 50.061, please inform Kristen Boothroyd directly at 941-906-9386 x323.

NOTICE

The Business Observer makes every effort to ensure that its public notice advertising is accurate and in full compliance with all applicable statutes and ordinances and that its information is correct. Nevertheless, we ask that our advertisers scrutinize published ads carefully and alert us immediately to any errors so that we may correct them as soon as possible. We cannot accept responsibility for mistakes beyond bearing the cost of republishing advertisements that contain errors.



12980 Tarpon Springs Road Odessa, FL 33556

pinelakellc.com

INVOICE

Date	Invoice No.
09/30/24	5122
Terms	Due Date
Net 30	10/30/24

BILL TO

Jennifer Goldyn Inframark 313 Campus Street

PROPERTY

Mira Lago West CDD Mira Lago West Circle

Amount Due	Enclosed
\$2,499.99	

Please detach top portion and return with your payment.

QTY ITEM	UNIT PRICE	EXT PRICE	SALES TAX	LINE TOTAL
#2640 - Mira Lago West CDD Maintenance 2024 October 2024		\$2,499.99	\$0.00	\$2,499.99
#2640 - Mira Lago West CDD Ma		\$2,499.99	\$0.00	\$2,499.99
Total		\$2,499.99	\$0.00	\$2,499.99

ENVIRONMENTAL

Crosscreek Environmental Inc.

111 61st Street East Palmetto, FL 34221

Invoice

Date 10/15/2024 **Invoice #** 18711

Bill To	
Mira Lago West CDD c/o Inframark 501 S. Falkenburg Rd, Unit C-3 Tampa, FL 33619	
w pwy con y	

Project Info	
Current Month Maintenance	

P.O. # Terms

Net 30

Due Date 11/14/2024

mine (9) ponds onsite. Treatments to occur once a month for a total of twelve (12) visits per year. Maintenance services to include the following: * Algae control * Floating vegetation control * Shoreline vegetation control * Shoreline vegetation control * Aquatics consulting * Management reporting * Littoral shelf maintenance * Lifetime warranty on all erosion control work as long as Crosscreek Environmental is the onsite vendor. Pond #4 Monthly application of larvacide to surface of pond to help control midge flies. Applications to be done during normal vegetation management treatment events. Total maintenance cost = \$1,210/Month (\$14,520 Annually) plus \$81.00 a month for pond #4 **No price increases to monthly maintenance cost for 2022 & 2023, Possible price increase for 2024 not to exceed 3%** If the customer is not satisfied with the aquatic service provided, and the state of the aquatic management area declines due to Crosscreek Environmental Inc. negligence, the customer has full right to cancel the service with no less than 30 days written notice to Crosscreek Environmental Inc. Subtotal \$1,291.0 Thank you for your business Subtotal \$1,291.0 Payments/Credits \$0.00 Crosscreek Environmental Inc.	Description	A	mount
* Algae control * Floating vegetation control * Shoreline vegetation control * Submersed vegetation control * Submersed vegetation control * Aquatics consulting * Management reporting * Littoral shelf maintenance * Lifetime warranty on all erosion control work as long as Crosscreek Environmental is the onsite vendor. Pond #4 Monthly application of larvacide to surface of pond to help control midge flies. Applications to be done during normal vegetation management treatment events. Total maintenance cost = \$1,210/Month (\$14,520 Annually) plus \$81.00 a month for pond #4 **No price increases to monthly maintenance cost for 2022 & 2023, Possible price increase for 2024 not to exceed 3%** If the customer is not satisfied with the aquatic service provided, and the state of the aquatic management area declines due to Crosscreek Environmental Inc. negligence, the customer has full right to cancel the service with no less than 30 days written notice to Crosscreek Environmental Inc. Subtotal \$1,291.0 Thank you for your business Sales Tax (0.0%) Total \$1,291.0 Payments/Credits \$0.0			1,291.00
Monthly application of larvacide to surface of pond to help control midge flies. Applications to be done during normal vegetation management treatment events. Total maintenance cost = \$1,210/Month (\$14,520 Annually) plus \$81.00 a month for pond #4 **No price increases to monthly maintenance cost for 2022 & 2023, Possible price increase for 2024 not to exceed 3%** If the customer is not satisfied with the aquatic service provided, and the state of the aquatic management area declines due to Crosscreek Environmental Inc. negligence, the customer has full right to cancel the service with no less than 30 days written notice to Crosscreek Environmental Inc. Subtotal \$1,291.0 Sales Tax (0.0%) \$0.0 Total \$1,291.0 Payments/Credits \$0.0	* Algae control * Floating vegetation control * Shoreline vegetation control * Submersed vegetation control * Aquatics consulting * Management reporting * Littoral shelf maintenance	onsite vendor.	
No price increases to monthly maintenance cost for 2022 & 2023, Possible price increase for 2024 not to exceed 3% If the customer is not satisfied with the aquatic service provided, and the state of the aquatic management area declines due to Crosscreek Environmental Inc. negligence, the customer has full right to cancel the service with no less than 30 days written notice to Crosscreek Environmental Inc. Subtotal \$1,291.0 Sales Tax (0.0%) \$0.0 Total \$1,291.0 Payments/Credits \$0.00	Monthly application of larvacide to surface of pond to help control midge flies. Application	s to be done	
If the customer is not satisfied with the aquatic service provided, and the state of the aquatic management area declines due to Crosscreek Environmental Inc. negligence, the customer has full right to cancel the service with no less than 30 days written notice to Crosscreek Environmental Inc. Subtotal \$1,291.0 Sales Tax (0.0%) \$0.0 Total \$1,291.0 Payments/Credits \$0.00	Total maintenance cost = \$1,210/Month (\$14,520 Annually) plus \$81.00 a month for pond	#4	
area declines due to Crosscreek Environmental Inc. negligence, the customer has full right to cancel the service with no less than 30 days written notice to Crosscreek Environmental Inc. Subtotal \$1,291.0 Sales Tax (0.0%) \$0.0 Total \$1,291.0 Payments/Credits \$0.00		for 2024 not to	
Thank you for your business Sales Tax (0.0%) \$0.0 Total \$1,291.0 Payments/Credits \$0.0	area declines due to Crosscreek Environmental Inc. negligence, the customer has full right	e management to cancel the	
Thank you for your business Total \$1,291.0 Payments/Credits \$0.0		Subtotal	\$1,291.00
Total \$1,291.0 Payments/Credits \$0.0	Thank you for your business	Sales Tax (0.0%)	\$0.00
Crosscreek Environmental Inc		Total	\$1,291.00
Crosscreek Environmental Inc. Balance Due \$1,291.0		Payments/Credits	\$0.00
	Crosscreek Environmental Inc.	Balance Due	\$1,291.00



INVOICE

2002 West Grand Parkway North Suite 100 Katy, TX 77449

BILL TO

Mira Lago West Community Development District 313 Campus St Celebration FL 34747-4982 United States INVOICE# 135436 CUSTOMER ID C4842

PO#

DATE
10/17/2024
NET TERMS
Net 30
DUE DATE
11/16/2024

Services provided for the Month of: October 2024

DESCRIPTION	QTY	UOM	RATE	MARKUP	AMOUNT
Administrative Fees	1	Ea	3,292.00		3,292.00
Subtotal					3,292.00

\$3,292.00	Subtotal
\$0.00	Tax
\$3,292.00	Total Due

Remit To: Inframark LLC, PO BOX 733778, Dallas, Texas, 75373-3778

To pay by Credit Card, please contact us at 281-578-4299, 9:00am - 5:30pm EST, Monday – Friday. A surcharge fee may apply.

To pay via ACH or Wire, please refer to our banking information below:
Account Name: INFRAMARK, LLC
ACH - Bank Routing Number: 111000614 / Account Number: 912593196
Wire - Bank Routing Number: 021000021 / SWIFT Code: CHASUS33 / Account Number: 912593196

Please include the Customer ID and the Invoice Number on your form of payment.



MIRA LAGO WEST COMMUNITY

704 YORK DALE DR. B PMP RUSKIN, FL 33570-3212

Statement Date: September 27, 2024

Amount Due:

\$150.91

Due Date: October 18, 2024 Account #: 211008707989

DO NOT PAY. Your account will be drafted on October 18, 2024

Account Summary

Monthly Usage (kWh)

Feb

Amount Due by October 18, 2024	\$150.91
Current Month's Charges	\$150.91
Payment(s) Received Since Last Statement	-\$165.79
Previous Amount Due	\$165.79
Current Service Period: August 22, 2024 - September 23, 2024	

Amount not paid by due date may be assessed a late payment charge and an additional deposit.

Your Energy Insight



Your average daily kWh used was 23.68% lower than the same period last year.



Your average daily kWh used was 23.68% lower than it was in your previous period.



Scan here to view your account online.





2023

Nov

Oct

Sep

Aug

Dec



TampaElectric.com/BizSavingsTips

Learn about your newly redesigned bill and get deeper insights about your usage by visiting TECOaccount.com

Jul

Jun



Mar

To ensure prompt credit, please return stub portion of this bill with your payment.

Account #: 211008707989 Due Date: October 18, 2024

Amount Due:

\$150.91

Payment Amount: \$

664964348786

Your account will be drafted on October 18, 2024

Mail payment to: **TECO** P.O. BOX 31318 TAMPA, FL 33631-3318





1300

1040 780

> 520 260

Pay your bill online at TampaElectric.com

May

Apr

See reverse side of your paystub for more ways to pay.

Go Paperless, Go Green! Visit TampaElectric.com/Paperless to enroll now.



MIRA LAGO WEST COMMUNITY 210 N UNIVERSITY DRIVE, 702 CORAL SPRINGS, FL 33071



Service For:

704 YORK DALE DR B PMP, RUSKIN, FL 33570-3212

Account #: 211008707989 Statement Date: September 27, 2024 Charges Due: October 18, 2024

Meter Read

Meter Location: # B Pmp

Service Period: Aug 22, 2024 - Sep 23, 2024

Rate Schedule: General Service - Non Demand

Meter Number	Read Date	Current Reading	- Previous = Reading =	Total Used	Multiplier	Billing Period
1000689095	09/23/2024	55,375	54,417	958 kWh	r	33 Days

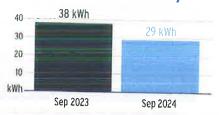
Charge Details



Total Current Month's Charges

\$150.91

Avg kWh Used Per Day



Important Messages

Removing Your Envelope. We've noticed that you have been paying your bill electronically lately. To help cut down on clutter and waste, we are no longer including a remittance envelope with your bill. Should you want to mail in your payment, you can request a payment envelope by calling 813-223-0800 or simply use a regular envelope and address it to TECO P.O. Box 31318, Tampa, Florida 33631-3318.

For more information about your bill and understanding your charges, please visit TampaElectric.com

Ways To Pay Your Bill



Bank Draft

Visit TECOaccount.com for free recurring or one time payments via checking or savings account.



In-Person

Find list of Payment Agents at TampaElectric.com



Mail A Check

Payments: TECO P.O. Box 31318 Tampa, FL 33631-3318

Mail your payment in

the enclosed envelope.

All Other

P.O. Box 111 Tampa, FL 33601-0111

Correspondences: Tampa Electric

Contact Us

Online:

TampaElectric.com

Phone:

Commercial Customer Care: 866-832-6249 Residential Customer Care:

813-223-0800 (Hillsborough) 863-299-0800 (Polk County) 888 223 0800 (All Other Countles) Hearing Impaired/TTY;

7-1-1

Power Outage: 877-588-1010

Energy-Saving Programs:

813-275-3909

Credit or Debit Card Pay by credit Card

using KUBRA EZ-Pav at TECOaccount.com. Convenience fee will

be charged.



Phone Toll Free:

866-689-6469

Please Note: If you choose to pay your bill at a location not listed on our website or provided by Tampa Electric, you are paying someone who is not authorized to act as a payment agent at Tampa Electric. You bear the risk that this unauthorized party will relay the payment to Tampa Electric and do so in a timely fashion. Tampa Electric is not responsible for payments made to unauthorized agents, including their failure to deliver or timely deliver the payment to us. Such failures may result in late payment



COUNT ON TAMPA ELECTRIC TO GET YOU THROUGH THE STORM.

We prepare for severe weather year-round by undergrounding vulnerable overhead lines, maintaining vegetation, hardening our infrastructure and modernizing our equipment to restore your power as safely and quickly as possible.

BE #STORMREADY:

To report an outage and get restoration updates:



Sign up at TECOaccount.com



Text OUT, UPDATE or **STATUS** to **27079***



Go to TampaElectric.com/Outage



Call us at 877-588-1010**

BE #STORMSAFE:



Avoid downed/damaged power lines. Move away. Call 911 then 877-588-1010.



Stay out of floodwaters. They can hide energized power lines.

BE #STORMWISE:



Scan code or visit TampaElectric.com/StormCenter for hurricane preparation tips, safety reminders and more.

For the most current information, follow us on:













MIRA LAGO WEST COMMUNITY

402 19TH ST NW RUSKIN, FL 33570-2960 Statement Date: September 27, 2024

\$491.74 Amount Due:

> Due Date: October 18, 2024 Account #: 211008707815

DO NOT PAY. Your account will be drafted on October 18, 2024

Account Summary

\$491.74
-\$429.04
\$429.04

Amount not paid by due date may be assessed a late payment charge and an additional deposit.

Your Energy Insight



Your average daily kWh used was 5.88% higher than the same period last year.



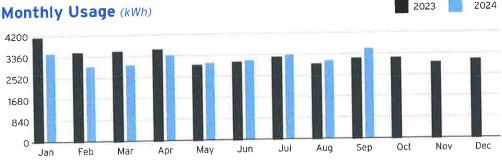
Your average daily kWh used was .93% higher than it was in your previous period.



Scan here to view your account online.



CAN SAVE with tips from our energy experts. TampaElectric.com/BizSavingsTips



Learn about your newly redesigned bill and get deeper insights about your usage by visiting TECOaccount.com

AN EMERA COMPANY

To ensure prompt credit, please return stub portion of this bill with your payment.

Account #: 211008707815 Due Date: October 18, 2024

Pay your bill online at TampaElectric.com See reverse side of your paystub for more ways to pay.

Go Paperless, Go Green! Visit TampaElectric.com/Paperless to enroll now.

00003706 FTECO109272423294110 00000 01 00000000 3706 004 MIRA LAGO WEST COMMUNITY 210 N UNIVERSITY DRIVE, 702 CORAL SPRINGS, FL 33071-7320

\$491,74 **Amount Due:** Payment Amount: \$_

664964348785

Your account will be drafted on October 18, 2024

Mail payment to: **TECO** P.O. BOX 31318 TAMPA, FL 33631-3318





Service For: 402 19TH ST NW RUSKIN, FL 33570-2960

Account #: 211008707815 Statement Date: September 27, 2024 Charges Due: October 18, 2024

Meter Read

Service Period: Aug 22, 2024 - Sep 23, 2024

Rate Schedule: General Service - Non Demand

Meter Number	Read Date	Current Reading	Previous Reading	= Total Used	Multiplier	Billing Period
1000811522	09/23/2024	24,873	21,314	3,559 kWh	1	33 Days

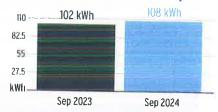
Charge Details

Electric Charges		
Daily Basic Service Charge	33 days @ \$0.75000	\$24.75
Energy Charge	3,559 kWh @ \$0.08192/kWh	\$291.55
Fuel Charge	3,559 kWh @ \$0.03157/kWh	\$112.36
Storm Protection Charge	3,559 kWh @ \$0.00775/kWh	\$27.58
Clean Energy Transition Mechanism	3,559 kWh @ \$0.00427/kWh	\$15.20
Storm Surcharge	3,559 kWh @ \$0.00225/kWh	\$8.01
Florida Gross Receipt Tax	, , , , , , , , , , , , , , , , , , , ,	\$12.29
Electric Service Cost		\$491.74

Total Current Month's Charges

\$491.74

Avg kWh Used Per Day



Important Messages

Removing Your Envelope. We've noticed that you have been paying your bill electronically lately. To help cut down on clutter and waste, we are no longer including a remittance envelope with your bill. Should you want to mail in your payment, you can request a payment envelope by calling 813-223-0800 or simply use a regular envelope and address it to TECO P.O. Box 31318, Tampa, Florida 33631-3318.

Hearing Impaired/TTY:

Energy-Saving Programs:

Power Outage:

877-588-1010

813-275-3909

7-1-1

For more information about your bill and understanding your charges, please visit TampaElectric.com

Ways To Pay Your Bill



Bank Draft

Visit TECOaccount.com for free recurring or one time payments via checking or savings account.



In-Person

Find list of Payment Agents at TampaElectric.com



Mall A Check

Payments: TECO

P.O. Box 31318 Tampa, FL 33631-3318 Mail your payment in

All Other

P.O. Box 111

Contact Us

Online:

TampaElectric.com Phone:

Commercial Customer Care: 866-832-6249

Residential Customer Care: 813-223-0800 (Hillsborough)

863-299-0800 (Polk County) 888-223-0800 (All Other Counties)



Credit or Debit Card

Pay by credit Cardusing KUBRA EZ-Pav

at TECOaccount.com. Convenience fee will be charged.

Phone Toll Free:

866-689-6469

the enclosed envelope.

Correspondences: Tampa Electric

Tampa, FL 33601-0111

Please Note: If you choose to pay your bill at a location not listed on our website or provided by Tampa Electric, you are paying someone who is not authorized to act as a payment agent at Tampa Flectric. You bear the risk that this unauthorized party will relay the payment to Tampa Electric and do so in a timely fashion. Tampa Electric is not responsible for payments made to unauthorized agents, including their failure to deliver or timely deliver the payment to us. Such failures may result in late payment



COUNT ON TAMPA ELECTRIC TO GET YOU THROUGH THE STORM.

We prepare for severe weather year-round by undergrounding vulnerable overhead lines, maintaining vegetation, hardening our infrastructure and modernizing our equipment to restore your power as safely and quickly as possible.

BE #STORMREADY:

To report an outage and get restoration updates:



Sign up at TECOaccount.com



Text OUT, UPDATE or **STATUS** to **27079***



Go to TampaElectric.com/Outage



Call us at 877-588-1010**

BE #STORMSAFE:



Avoid downed/damaged power lines. Move away. Cali 911 then 877-588-1010.



Stay out of floodwaters. They can hide energized power lines.

BE #STORMWISE:



Scan code or visit TampaElectric.com/StormCenter for hurricane preparation tips, safety reminders and more.

For the most current information, follow us on:











MIRA LAGO WEST Community Development District

Financial Report - No Meeting

July 31, 2024

Prepared by:



Balance Sheet

July 31, 2024

ACCOUNT DESCRIPTION	GENERAL FUND		GENERAL FUND RESERVES		SERIES 2022/2016 DEBT SERVICE FUND		TOTAL
<u>ASSETS</u>							
Cash - Checking Account	\$	56,260	\$	-	\$	-	\$ 56,260
Due From Other Funds		-		21,948		-	21,948
Investments:							
Money Market Account		306,043		-		-	306,043
Revenue Fund		-		-		52,442	52,442
Deposits		633		-		-	633
TOTAL ASSETS	\$	362,936	\$	21,948	\$	52,442	\$ 437,326
LIABILITIES							
Accounts Payable	\$	4,172	\$	-	\$	-	\$ 4,172
Due To Other Funds		21,948		-		-	21,948
TOTAL LIABILITIES		26,120		-		-	26,120
FUND BALANCES							
Nonspendable:							
Deposits		633		-		-	633
Restricted for:							
Debt Service		-		-		52,442	52,442
Unassigned:		336,183		21,948		-	358,131
TOTAL FUND BALANCES	\$	336,816	\$	21,948	\$	52,442	\$ 411,206
TOTAL LIABILITIES & FUND BALANCES	\$	362,936	\$	21,948	\$	52,442	\$ 437,326

For the Period Ending July 31, 2024

ACCOUNT DESCRIPTION	ADO	NUAL OPTED DGET	AR TO DATE ACTUAL	YTD ACTUAL AS A % OF ADOPTED BUD	<u> </u>	JUL-24 ACTUAL
REVENUES						
Interest - Investments	\$	-	\$ 10,860	0.00%	\$	1,324
Interest - Tax Collector		-	595	0.00%		44
Special Assmnts- Tax Collector		214,197	214,941	100.35%		-
Other Miscellaneous Revenues		-	660	0.00%		-
TOTAL REVENUES		214,197	227,056	106.00%		1,368
EXPENDITURES						
Administration						
P/R-Board of Supervisors		4,000	3,000	75.00%		-
ProfServ-Engineering		5,000	2,180	43.60%		-
ProfServ-Legal Services		3,500	1,365	39.00%		-
ProfServ-Mgmt Consulting		39,500	32,920	83.34%		3,292
ProfServ-Trustee Fees		3,800	4,041	106.34%		-
Auditing Services		4,050	=	0.00%		=
Insurance - General Liability		3,500	3,458	98.80%		=
Public Officials Insurance		-	3,144	0.00%		-
Legal Advertising		3,075	1,443	46.93%		136
Misc-Web Hosting		2,500	1,300	52.00%		-
Annual District Filing Fee		175	-	0.00%		-
Total Administration		69,100	 52,851	76.48%		3,428
<u>Field</u>						
Contracts-Landscape		29,800	28,053	94.14%		2,500
Electricity - General		11,600	6,898	59.47%		790
R&M-Fountain		1,500	=	0.00%		=
R&M Lake & Pond Bank		6,000	1,125	18.75%		-
Mitigation Area Monitoring & Maintenance		2,700	-	0.00%		-
Aquatic Maintenance		16,470	15,910	96.60%		1,291
Aquatic Plant Replacement		2,000	-	0.00%		-
Misc-Contingency		75,027	1,835	2.45%		-
Total Field		145,097	 53,821	37.09%		4,581
TOTAL EXPENDITURES		214,197	106,672	49.80%		8,009
Excess (deficiency) of revenues						
Over (under) expenditures			 120,384	0.00%		(6,641)
Net change in fund balance	\$	<u>-</u>	\$ 120,384	0.00%	\$	(6,641)
FUND BALANCE, BEGINNING (OCT 1, 2023)		216,432	216,432			
FUND BALANCE, ENDING	\$	216,432	\$ 336,816			

For the Period Ending July 31, 2024

ACCOUNT DESCRIPTION	A	ANNUAL DOPTED BUDGET	AR TO DATE ACTUAL	YTD ACTUAL AS A % OF ADOPTED BUD	 JUL-24 ACTUAL
REVENUES					
Interest - Investments	\$	-	\$ -	0.00%	\$ -
Special Assmnts- Tax Collector		11,710	11,751	100.35%	-
TOTAL REVENUES		11,710	11,751	100.35%	-
Capital Expenditures & Projects					
Capital Reserve		11,710	-	0.00%	-
Total Capital Expenditures & Projects		11,710	-	0.00%	
TOTAL EXPENDITURES		11,710	-	0.00%	-
Excess (deficiency) of revenues Over (under) expenditures		_	11,751	0.00%	-
Net change in fund balance	\$	-	\$ 11,751	0.00%	\$ -
FUND BALANCE, BEGINNING (OCT 1, 2023)		10,197	10,197		
FUND BALANCE, ENDING	\$	10,197	\$ 21,948		

For the Period Ending July 31, 2024

ACCOUNT DESCRIPTION	ANNUAL ADOPTED BUDGET		YEAR TO DATE ACTUAL		YTD ACTUAL AS A % OF ADOPTED BUD	JUL-24 ACTUAL	
REVENUES							
Interest - Investments	\$	-	\$	2,749	0.00%	\$	196
Special Assmnts- Tax Collector		259,890		259,890	100.00%		-
Special Assmnts- Discounts		(10,396)		(9,711)	93.41%		-
TOTAL REVENUES		249,494		252,928	101.38%		196
<u>EXPENDITURES</u>							
Administration							
Misc-Assessment Collection Cost		5,198		5,004	96.27%		-
Total Administration		5,198		5,004	96.27%		
Debt Service							
Principal Debt Retirement		180,000		180,000	100.00%		_
Interest Expense		63,909		66,096	103.42%		-
Total Debt Service		243,909		246,096	100.90%		
TOTAL EXPENDITURES		249,107		251,100	100.80%		-
Excess (deficiency) of revenues							
Over (under) expenditures		387		1,828	472.35%		196
OTHER FINANCING SOURCES (USES)							
Contribution to (Use of) Fund Balance		387		-	0.00%		-
TOTAL FINANCING SOURCES (USES)		387		-	0.00%		-
Net change in fund balance	\$	387	\$	1,828	472.35%	\$	196
FUND BALANCE, BEGINNING (OCT 1, 2023)		50,614		50,614			
FUND BALANCE, ENDING	\$	51,001	\$	52,442			

MIRA LAGO WEST Community Development District

Financial Report - No Meeting

August 30, 2024

Prepared by:



Table of Contents

FIN	NANCIAL STATEMENTS		<u>Page</u>
	Balance Sheet - All Funds		1
	Statement of Revenues, Expenditures and C	Changes in Fund Balance	
	General Fund		2
	General Fund Reserves		3
	Debt Service Fund		4

Balance Sheet

August 31, 2024

ACCOUNT DESCRIPTION	GENERAL FUND		ENERAL FUND SERVES	-	ES 2022/2016 T SERVICE FUND	TOTAL		
<u>ASSETS</u>								
Cash - Checking Account	\$	44,435	\$ -	\$	=	\$	44,435	
Due From Other Funds		-	21,948		-		21,948	
Investments:								
Money Market Account		307,372	-		=		307,372	
Revenue Fund		-	-		52,649		52,649	
Deposits		633	-		-		633	
TOTAL ASSETS	\$	352,440	\$ 21,948	\$	52,649	\$	427,037	
LIABILITIES								
Accounts Payable	\$	1,295	\$ _	\$	-	\$	1,295	
Due To Other Funds		21,948	-		-		21,948	
TOTAL LIABILITIES		23,243	-		-		23,243	
FUND BALANCES								
Nonspendable:								
Deposits		633	_		-		633	
Restricted for:								
Debt Service		-	_		52,649		52,649	
Unassigned:		328,564	21,948		- -		350,512	
TOTAL FUND BALANCES	\$	329,197	\$ 21,948	\$	52,649	\$	403,794	
TOTAL LIABILITIES & FUND BALANCES	\$	352,440	\$ 21,948	\$	52,649	\$	427,037	

For the Period Ending August 31, 2024

ACCOUNT DESCRIPTION		ANNUAL ADOPTED BUDGET		AR TO DATE ACTUAL	YTD ACTUAL AS A % OF ADOPTED BUD	AUG-24 ACTUAL	
REVENUES							
Interest - Investments	\$	-	\$	12,189	0.00%	\$	1,329
Interest - Tax Collector		-	·	595	0.00%		-
Special Assmnts- Tax Collector		214,197		214,941	100.35%		-
Other Miscellaneous Revenues		-		660	0.00%		-
TOTAL REVENUES		214,197		228,385	106.62%		1,329
EXPENDITURES							
<u>Administration</u>							
P/R-Board of Supervisors		4,000		3,800	95.00%		800
ProfServ-Engineering		5,000		2,180	43.60%		-
ProfServ-Legal Services		3,500		1,365	39.00%		-
ProfServ-Mgmt Consulting		39,500		36,212	91.68%		3,292
ProfServ-Trustee Fees		3,800		4,041	106.34%		-
Auditing Services		4,050		-	0.00%		-
Insurance - General Liability		3,500		3,458	98.80%		-
Public Officials Insurance		-		3,144	0.00%		-
Legal Advertising		3,075		1,443	46.93%		-
Misc-Web Hosting		2,500		1,300	52.00%		-
Annual District Filing Fee		175			0.00%		-
Total Administration		69,100		56,943	82.41%		4,092
Field							
Contracts-Landscape		29,800		30,553	102.53%		2,500
Electricity - General		11,600		7,954	68.57%		1,056
R&M-Fountain		1,500		-	0.00%		-
R&M Lake & Pond Bank		6,000		1,125	18.75%		-
Mitigation Area Monitoring & Maintenance		2,700		-	0.00%		-
Aquatic Maintenance		16,470		17,201	104.44%		1,291
Aquatic Plant Replacement		2,000		-	0.00%		-
Misc-Contingency		75,027		1,844	2.46%		9
Total Field		145,097		58,677	40.44%		4,856
TOTAL EXPENDITURES		214,197		115,620	53.98%		8,948
Excess (deficiency) of revenues							
Over (under) expenditures		-		112,765	0.00%		(7,619)
Net change in fund balance	\$	-	\$	112,765	0.00%	\$	(7,619)
FUND BALANCE, BEGINNING (OCT 1, 2023)		216,432		216,432			
FUND BALANCE, ENDING	\$	216,432	\$	329,197			

For the Period Ending August 31, 2024

ACCOUNT DESCRIPTION	Α	ANNUAL DOPTED BUDGET	Y	EAR TO DATE ACTUAL	YTD ACTUAL AS A % OF ADOPTED BUD	AUG-24 ACTUAL
REVENUES						
Interest - Investments	\$	-	\$	-	0.00%	\$ -
Special Assmnts- Tax Collector		11,710		11,751	100.35%	-
TOTAL REVENUES		11,710		11,751	100.35%	-
<u>EXPENDITURES</u>						
Capital Expenditures & Projects						
Capital Reserve		11,710			0.00%	-
Total Capital Expenditures & Projects		11,710			0.00%	
TOTAL EXPENDITURES		11,710		-	0.00%	-
Excess (deficiency) of revenues						
Over (under) expenditures				11,751	0.00%	 <u> </u>
Net change in fund balance	\$	-	\$	11,751	0.00%	\$
FUND BALANCE, BEGINNING (OCT 1, 2023)		10,197		10,197		
FUND BALANCE, ENDING	\$	10,197	\$	21,948		

For the Period Ending August 31, 2024

ACCOUNT DESCRIPTION	Α	ANNUAL DOPTED BUDGET	AR TO DATE ACTUAL	YTD ACTUAL AS A % OF ADOPTED BUD	AUG- ACTU	
REVENUES						
Interest - Investments	\$	-	\$ 2,956	0.00%	\$	207
Special Assmnts- Tax Collector		259,890	259,890	100.00%		-
Special Assmnts- Discounts		(10,396)	(9,711)	93.41%		-
TOTAL REVENUES		249,494	253,135	101.46%		207
EXPENDITURES						
<u>Administration</u>						
Misc-Assessment Collection Cost		5,198	5,004	96.27%		
Total Administration		5,198	 5,004	96.27%		
Debt Service						
Principal Debt Retirement		180,000	180,000	100.00%		-
Interest Expense		63,909	66,096	103.42%		
Total Debt Service		243,909	 246,096	100.90%		
TOTAL EXPENDITURES		249,107	251,100	100.80%		-
Excess (deficiency) of revenues						
Over (under) expenditures		387	 2,035	525.84%		207
OTHER FINANCING SOURCES (USES)						
Contribution to (Use of) Fund Balance		387	-	0.00%		-
TOTAL FINANCING SOURCES (USES)		387	-	0.00%		-
Net change in fund balance	\$	387	\$ 2,035	525.84%	\$	207
FUND BALANCE, BEGINNING (OCT 1, 2023)		50,614	50,614			
FUND BALANCE, ENDING	\$	51,001	\$ 52,649			

MIRA LAGO WEST Community Development District

Financial Report

September 30, 2024

Prepared by:



Table of Contents

FINANCIAL STATEMENTS		<u>Page</u>
Balance Sheet - All Funds		1
Statement of Revenues, Expenditures and C	hanges in Fund Balance	
General Fund		2
Notes to the Financial Statements		3 - 4
General Fund Reserves		5
Debt Service Fund		6
SUPPORTING SCHEDULES		
Hillsborough County Assessment Schedule		7
Cash & Investment Report		8
Check Register		9 - 10

MIRA LAGO WEST Community Development District

Financial Statements

(Unaudited)

September 30, 2024

Balance Sheet

September 30, 2024

ACCOUNT DESCRIPTION	GEN	ERAL FUND	 ERAL FUND ESERVES	DEB	S 2022/2016 T SERVICE FUND	TOTAL	
ASSETS							
Cash - Checking Account	\$	61,505	\$ -	\$	-	\$	61,505
Due From Other Funds		-	21,948		-		21,948
Investments:							
Money Market Account		280,610	-		-		280,610
Revenue Fund		-	_		52,878		52,878
Deposits		633	-		-		633
TOTAL ASSETS	\$	342,748	\$ 21,948	\$	52,878	\$	417,574
LIABILITIES							
Accounts Payable	\$	1,411	\$ -	\$	-	\$	1,411
Due To Other Funds		21,948	-		-		21,948
TOTAL LIABILITIES		23,359	-		-		23,359
FUND BALANCES							
Nonspendable:							
Deposits		633	-		-		633
Restricted for:							
Debt Service		-	-		52,878		52,878
Unassigned:		318,756	21,948		-		340,704
TOTAL FUND BALANCES	\$	319,389	\$ 21,948	\$	52,878	\$	394,215
TOTAL LIABILITIES & FUND BALANCES	\$	342,748	\$ 21,948	\$	52,878	\$	417,574

For the Period Ending September 30, 2024

ACCOUNT DESCRIPTION		ANNUAL ADOPTED BUDGET		YEAR TO DATE BUDGET		YEAR TO DATE ACTUAL		RIANCE (\$) V(UNFAV)	YTD ACTUAL AS A % OF ADOPTED BUD	
REVENUES										
Interest - Investments	\$	-	\$	-	\$	13,427	\$	13,427	0.00%	
Interest - Tax Collector		-		=		595		595	0.00%	
Special Assmnts- Tax Collector		214,197		214,197		214,941		744	100.35%	
Other Miscellaneous Revenues		-		-		660		660	0.00%	
TOTAL REVENUES		214,197		214,197		229,623		15,426	107.20%	
<u>EXPENDITURES</u>										
Administration										
P/R-Board of Supervisors		4,000		4,000		3,800		200	95.00%	
ProfServ-Engineering		5,000		5,000		2,180		2,820	43.60%	
ProfServ-Legal Services		3,500		3,500		1,365		2,135	39.00%	
ProfServ-Mgmt Consulting		39,500		39,500		39,504		(4)	100.01%	
ProfServ-Trustee Fees		3,800		3,800		4,041		(241)	106.34%	
Auditing Services		4,050		4,050		3,250		800	80.25%	
Insurance - General Liability		3,500		3,500		3,458		42	98.80%	
Public Officials Insurance		-		-		3,144		(3,144)	0.00%	
Legal Advertising		3,075		3,075		1,513		1,562	49.20%	
Misc-Web Hosting		2,500		2,500		1,300		1,200	52.00%	
Annual District Filing Fee		175		175		<u>-</u>		175	0.00%	
Total Administration		69,100		69,100		63,555		5,545	91.98%	
<u>Field</u>										
Contracts-Landscape		29,800		29,800		33,053		(3,253)	110.92%	
Electricity - General		11,600		11,600		8,597		3,003	74.11%	
R&M-Fountain		1,500		1,500		-		1,500	0.00%	
R&M Lake & Pond Bank		6,000		6,000		1,125		4,875	18.75%	
Mitigation Area Monitoring & Maintenance		2,700		2,700		-		2,700	0.00%	
Aquatic Maintenance		16,470		16,470		18,492		(2,022)	112.28%	
Aquatic Plant Replacement		2,000		2,000		-		2,000	0.00%	
Misc-Contingency		75,027		75,027		1,844		73,183	2.46%	
Total Field		145,097		145,097		63,111		81,986	43.50%	
TOTAL EXPENDITURES		214,197		214,197		126,666		87,531	59.14%	
Excess (deficiency) of revenues										
Over (under) expenditures	-					102,957		102,957	0.00%	
Net change in fund balance	\$	<u>-</u>	\$	<u>-</u>	\$	102,957	\$	102,957	0.00%	
FUND BALANCE, BEGINNING (OCT 1, 2023)		216,432		216,432		216,432				
FUND BALANCE, ENDING	\$	216,432	\$	216,432	\$	319,389				

Notes to the Financial Statements

September 30, 2024

General Fund	
--------------	--

► Assets

- Cash and Investments The District has one Money Market and Checking account with Bank United.
- **Deposits** TECO deposits.

► <u>Liabilities</u>

■ Accounts Payable - Invoices for current month not paid in current month.

Notes to the Financial Statements

September 30, 2024

Financial Overview / Highlights

- ▶ Total Non-Ad valorem special assessments are 100% collected.
- ▶ General Fund expenditures are 59% of the Adopted budget.
- ► Significant variances explained below.

Variance Analysis

Account Name	Annual YTD % YTD Budget Actual Budget					Explanation
Expenditures						
<u>Administrative</u>						
ProfServ-Trustee Fees	\$	3,800	\$	4,041	106%	Trustee fees paid in full for 2022 series.
<u>Field</u>						
Contracts-Landscape	\$	29,800	\$ 3	33,053	111%	Scarlet Grove Landscape & Pine Lake Nursery fees YTD. Additional services in January were done.
Aquatic Maintenance	\$	16,470	\$ 1	18,492	112%	Fish kill cleanup and disposal for pond #8.

Page 4

For the Period Ending September 30, 2024

ACCOUNT DESCRIPTION		ANNUAL ADOPTED BUDGET		YEAR TO DATE BUDGET		YEAR TO DATE ACTUAL		RIANCE (\$) .V(UNFAV)	YTD ACTUAL AS A % OF ADOPTED BUD	
REVENUES										
Interest - Investments	\$	-	\$	-	\$	-	\$	-	0.00%	
Special Assmnts- Tax Collector		11,710		11,710		11,751		41	100.35%	
TOTAL REVENUES		11,710		11,710		11,751		41	100.35%	
Capital Expenditures & Projects										
Capital Reserve		11,710		11,710		-		11,710	0.00%	
Total Capital Expenditures & Projects		11,710		11,710		-		11,710	0.00%	
TOTAL EXPENDITURES		11,710		11,710		-		11,710	0.00%	
Excess (deficiency) of revenues										
Over (under) expenditures		-		-		11,751		11,751	0.00%	
Net change in fund balance	\$	-	\$	-	\$	11,751	\$	11,751	0.00%	
FUND BALANCE, BEGINNING (OCT 1, 2023)		10,197		10,197		10,197				
FUND BALANCE, ENDING	\$	10,197	\$	10,197	\$	21,948				

MIRA LAGO WEST Community Development District

Debt Service Schedules

September 30, 2024

For the Period Ending September 30, 2024

ACCOUNT DESCRIPTION	ANNUAL ADOPTED BUDGET		YEAR TO DATE BUDGET		YEAR TO DATE ACTUAL		VARIANCE (\$) FAV(UNFAV)		YTD ACTUAL AS A % OF ADOPTED BUD	
REVENUES										
Interest - Investments	\$	-	\$	-	\$	3,185	\$	3,185	0.00%	
Special Assmnts- Tax Collector		259,890		259,890		259,890		=	100.00%	
Special Assmnts- Discounts		(10,396)		(10,396)		(9,711)		685	93.41%	
TOTAL REVENUES		249,494		249,494		253,364		3,870	101.55%	
<u>EXPENDITURES</u>										
<u>Administration</u>										
Misc-Assessment Collection Cost		5,198		5,198		5,004		194	96.27%	
Total Administration		5,198		5,198		5,004		194	96.27%	
Debt Service										
Principal Debt Retirement		180,000		180,000		180,000		-	100.00%	
Interest Expense		63,909		63,909		66,096		(2,187)	103.42%	
Total Debt Service		243,909		243,909		246,096		(2,187)	100.90%	
TOTAL EXPENDITURES		249,107		249,107		251,100		(1,993)	100.80%	
Excess (deficiency) of revenues										
Over (under) expenditures		387		387		2,264		1,877	585.01%	
OTHER FINANCING SOURCES (USES)										
Contribution to (Use of) Fund Balance		387		-		-		-	0.00%	
TOTAL FINANCING SOURCES (USES)		387		-		-		-	0.00%	
Net change in fund balance	\$	387	\$	387	\$	2,264	\$	1,877	585.01%	
FUND BALANCE, BEGINNING (OCT 1, 2023)		50,614		50,614		50,614				
FUND BALANCE, ENDING	\$	51,001	\$	51,001	\$	52,878				

Supporting Schedules

September 30, 2024

Non-Ad Valorem Special Assessments - Osceola County Tax Collector (Monthly Collection Distributions) For the Fiscal Year Ending September 30, 2024

						AL	FUI	ND		
Date Received	Net Amount Received	Discount / (Penalties) Amount	Collection Costs	Gross Amount Received		General Fund		General Fund Reserve	_	Series 2022 Sebt Service Fund
Assessments Allocation %	s Levied FY 2	024		\$ 500,185 100%	\$	227,840 45.55%	\$	12,456 2.49%	\$	259,890 51.96%
11/14/23	\$ 4,335	\$ 247	\$ 88	\$ 4,671	\$	2,128	\$	116	\$	2,427
11/17/23	16,596	706	339	17,640		8,035		439		9,165
11/22/23	16,373	696	334	17,403		7,927		433		9,042
12/07/23	346,887	14,749	7,079	368,715		167,954		9,182		191,580
12/05/23	40,337	1,715	823	42,876		19,530		1,068		22,278
12/15/23	12,297	480	251	13,028		5,934		324		6,769
01/05/24	7,166	220	146	7,532		3,431		188		3,914
02/06/24	4,997	129	102	5,228		2,381		130		2,716
03/05/24	4,443	44	91	4,577		2,085		114		2,378
04/03/24	7,094	-	145	7,239		3,297		180		3,761
05/03/24	5,179	(113)	106	5,172		2,356		129		2,687
06/06/24	799	(24)	16	791		360		20		411
06/14/24	5,365	(159)	109	5,315		2,421		132		2,762
TOTAL	\$ 471,867	\$ 18,689	\$ 9,630	\$ 500,187	\$	227,840	\$	12,456	\$	259,890
% COLLECTI	ED			100%		100%		100%		100%
Total O/S				\$ (2)	\$	(1)	\$	(0)	\$	(1)

Note(s)

⁽¹⁾ General funds are shown gross on this schedule but are netted on the financials since cost / discount are not budgeted.

^{(2) 06/14/24} collection is a Tax Sale Certificate.

Cash and Investment Report

September 30, 2024

ACCOUNT NAME	BANK NAME	INVESTMENT TYPE	MATURITY	YIELD	<u>B</u> .	<u>ALANCE</u>
GENERAL FUND						
Checking Account - Operating	Bank United	Public Funds Checking	N/A	0.00%	\$	61,505
PF Relationship Priced MMA	Bank United	Money Market	N/A	5.25%	\$	280,610
			GF Su	btotal	\$	342,115
Debt Service						
Series 2022 Revenue Fund	US Bank	Global Corp Trust Svcs	N/A	5.35%	\$	52,878
			Grand	Total	\$	394,993

MIRA LAGO WEST COMMUNITY DEVELOPMENT DISTRICT

Payment Register by Fund

For the Period from 07/01/2024 to 09/30/2024 (Sorted by Check / ACH No.)

Fund No.	Date	Payee	Invoice No.	Payment Description	Invoice / GL Description	G/L Account #	Amount Paid
GENE	ERAL F	<u>UND - 001</u>					
	# 100003 08/15/24	PINE LAKE NURSERY INC	4620	Invoice 000292	MAINTENANCE	534050-53901	\$2,499.99
CHECK	# 100004					Check Total	\$2,499.99
001	08/26/24	CROSSCREEK ENVIROMENTAL INC	18124	AUG 2024 STORMWATER MAINT	Aquatic Maintenance	546995-53901	\$1,291.00
CHECK	# 100005					Check Total	\$1,291.00
001	08/26/24	INFRAMARK LLC	#129902	Invoice 000296	JUNE 2024 POSTAGE MGMNT SVCS	549900-53901	\$2.56
	# 100006					Check Total	\$2.56
001	08/30/24	INFRAMARK LLC	#130341	JULY 2024 MGMNT SVCS - POSTAGE	JULY 2024 MGMN SVCS POSTAGE	549900-53901	\$4.48
	# 100008					Check Total	\$4.48
001	09/19/24	CROSSCREEK ENVIROMENTAL INC	18515	SEPT 2024 STORMWATER POND MAINT	Aquatic Maintenance	546995-53901 	\$1,291.00
	# 100009					Check Total	\$1,291.00
001	09/19/24	PINE LAKE NURSERY INC	4806	SEPT 2024 MAINT	MAINTENANCE SEPT 2024	534050-53901	\$2,499.99
	# 100010					Check Total	\$2,499.99
001	09/26/24	BERGER, TOOMBS, ELAM, GAINES & FRANK	368593	AUDIT FY23	AUDIT FY 09/30/23	532002-51301	\$3,250.00
CHECK						Check Total	\$3,250.00
001	07/08/24	INFRAMARK LLC	124821	MANAGEMENT FEE MAY 2024	ProfServ-Mgmt Consulting	531027-51201	\$3,292.00
CHECK						Check Total	\$3,292.00
001	07/08/24	INFRAMARK LLC	126206	MANAGEMENT FEE JUNE 2024	ProfServ-Mgmt Consulting	531027-51201	\$3,292.00
	# 1095	NIED MADICULO	400000			Check Total	\$3,292.00
001	07/08/24	INFRAMARK LLC	123356	Postage and Freight	Postage and Freight	541006-51301	\$3.20
	# 100007	INFRAMARKU	400000	MANAGEMENT FFF, IUNE 0004	De (Octo Maria Octobalia	Check Total	\$3.20
001	09/19/24	INFRAMARK LLC	126206	MANAGEMENT FEE JUNE 2024	ProfServ-Mgmt Consulting	531027-51201	\$3,294.02
	# 1096	UO DANIK	700070	FFFO FOR OFRIFO 2000 DEVENUE FUND	De (Ocea Taraba Fara	Check Total	\$3,294.02
001	07/08/24	US BANK	7303872	FEES FOR SERIES 2022 REVENUE FUND	ProfServ-Trustee Fees	531045-51301	\$4,040.63
CHECK					WALE DOUB WANTENANDS	Check Total	\$4,040.63
001	07/15/24	CROSSCREEK ENVIROMENTAL INC	17573	Invoice 000278	JUNE POND MAINTENANCE	546995-53901	\$1,291.00
CHECK		DINE LAKE NUDGEDVING	4474	Javaica 000070	MAINTENANCE HILLO	Check Total	\$1,291.00
UU1	07/15/24	PINE LAKE NURSERY INC	4471	Invoice 000279	MAINTENANCE - JUL'24	534050-53901	\$2,499.99
CHECK		HEOTOD ODTIZ	000004	Luci's access	DOADD DAY 0/0/04	Check Total	\$2,499.99
001	U8/14/24	HECTOR ORTIZ	080624	Invoice 000289	BOARD PAY 8/6/24	511001-51101	\$200.00
						Check Total	\$200.00

MIRA LAGO WEST COMMUNITY DEVELOPMENT DISTRICT

Payment Register by Fund

For the Period from 07/01/2024 to 09/30/2024 (Sorted by Check / ACH No.)

No. Dat	e Payee	Invoice No.	Payment Description	Invoice / GL Description	G/L Account #	Amount Paid
HECK # 1101		400007	HILLY GOOD MONT FEED	Designary March Constalling	504007 54004	#0.000.5
	1/24 INFRAMARK LLC 1/24 INFRAMARK LLC	128887 130524	JULY 2024 MGMT FEES Invoice 000293	ProfServ-Mgmt Consulting MANAGEMENT FEE MAY 2024	531027-51201 531027-51201	\$3,292.0 \$3,292.0
					Check Total	\$6,584.00
HECK # 1102 001 08/14	2 H/24 JENNIFER RAE PARRA	080624	Invoice 000288	BOARD PAY 8/11/24	511001-51101	\$200.0
	_				Check Total	\$200.00
HECK # 1103 001 08/14	3 1/24 LENNIE FINE	080624	Invoice 000290	BOARD PAY 8/6/24	511001-51101	\$200.0
					Check Total	\$200.00
HECK # 1104 001 08/14	4 1/24 SIMON J. SCHMIEDER	080624	Invoice 000294	BOARD PAY 8/6/24	511001-51101	\$200.0
					Check Total	\$200.00
HECK # DD1 001 07/15	038 5/24 TECO ACH	062724-7989	Invoice 000276	SERVICE PERIOD 05/23 - 06/21/24	543006-53901	\$172.0
					Check Total	\$172.00
HECK # DD1 001 07/15	039 5/24 TECO ACH	062724-7815	Invoice 000277	SERVICE PERIOD 05/23 - 06/21/24	543006-53901	\$436.2
UEOK # DD4	040				Check Total	\$436.23
HECK # DD1 001 08/19	040 0/24 TECO ACH	072924-7815	Invoice 000287	BILL PRD 6/22-7/23/24	543006-53901	\$461.4
UEOK # DD4	044				Check Total	\$461.49
HECK # DD1 001 08/19	041 0/24 TECO ACH	072924-7989	Invoice 000291	BILLPRD 6/22-7/23/24	543006-53901	\$181.4
HECK # DD1	040				Check Total	\$181.47
	7/24 TECO ACH	082724-7989 ACH	SVC PRD 07/24/24-08/21/24	Electricity - General	543006-53901	\$165.7
HECK # DD1	042				Check Total	\$165.79
	7/24 TECO ACH	082724-7815	SVC PRD 07/24/24-08/21/24	Electricity - General	543006-53901	\$429.0
					Check Total	\$429.0
					Fund Total	\$37,781.9
EDIEC O	000/0046 DERT CERVICE FUND	004				
	022/2016 DEBT SERVICE FUND	<u>- 201</u>				
HECK # 1099 201 07/30	9 0/24 US BANK	071724 - 2022 SERIES	Invoice 000283	TRANSFERT ASSESSMENTS-2022 SERIES FY23-24	131000-51301	\$5,893.5
					Check Total	\$5,893.5
					Fund Total	\$5,893.5

Financial Report

October 31, 2024

Prepared by:



Table of Contents

FINANCIAL STATEMENTS		Page
Balance Sheet - All Funds		1
Statement of Revenues, Expenditures and C	hanges in Fund Balance	
General Fund		2
Notes to the Financial Statements		3 - 4
General Fund Reserves		5
Debt Service Fund		6
SUPPORTING SCHEDULES		
Cash & Investment Report		7
Check Register		8

Financial Statements

(Unaudited)

Balance Sheet

		GEN	ERAL FUND	_			
GEN	ERAL FUND	RE	RESERVES		FUND		TOTAL
\$	50,710	\$	-	\$	-	\$	50,710
	780		-		-		780
	-		21,948		-		21,948
	281,710		-		-		281,710
	-		-		53,097		53,097
	633		-		-		633
\$	333,833	\$	21,948	\$	53,097	\$	408,878
\$	2,271	\$	-	\$	-	\$	2,271
	116		-		-		116
	21,948		-		-		21,948
	24,335		-		-		24,335
	633		-		-		633
	-		-		53,097		53,097
	308,865		21,948		-		330,813
\$	309,498	\$	21,948	\$	53,097	\$	384,543
\$	333,833	\$	21 0/18	•	53,097	\$	408,878
	\$ \$	\$ 2,271 116 21,948 24,335 633 \$ 308,865 \$ 309,498	\$ 50,710 \$ 780	\$ 50,710 \$ - 21,948 281,710	GENERAL FUND GENERAL FUND RESERVES DEB RESERVES \$ 50,710 \$ - \$ \$ \$ \$ \$ \$ \$ \$ \$ \$ \$ \$ \$ \$ \$ \$ \$ \$	GENERAL FUND RESERVES FUND \$ 50,710 \$ - \$ - \$ - \$ - \$ - \$ - \$ - \$ - \$ - \$ -	GENERAL FUND RESERVES DEBT SERVICE FUND \$ 50,710 \$ - \$ - \$ 780

Statement of Revenues, Expenditures and Changes in Fund Balances

For the Period Ending October 31, 2024

ACCOUNT DESCRIPTION		ANNUAL ADOPTED BUDGET		YEAR TO DATE BUDGET		YEAR TO DATE ACTUAL		RIANCE (\$) V(UNFAV)	YTD ACTUAL AS A % OF ADOPTED BUD	
REVENUES										
Interest - Investments	\$	-	\$	-	\$	1,100	\$	1,100	0.00%	
Special Assmnts- Tax Collector		214,197		-		-	·	-	0.00%	
TOTAL REVENUES		214,197				1,100		1,100	0.51%	
EXPENDITURES		·						·		
Administration										
P/R-Board of Supervisors		4,000		_		_		_	0.00%	
ProfServ-Engineering		5,000		417		_		417	0.00%	
ProfServ-Legal Services		3,500		292		16		276	0.46%	
ProfServ-Legal Services ProfServ-Mgmt Consulting		39,500		3,292		3,292		270	8.33%	
ProfServ-Trustee Fees		3,800		5,252		5,252		_	0.00%	
Auditing Services		3,250		_		_		_	0.00%	
Insurance - General Liability		3,804		3,804		3,596		208	94.53%	
Public Officials Insurance		3,458		3,458		3,270		188	94.56%	
Legal Advertising		3,075		3,430		3,210		100	0.00%	
Misc-Web Hosting		2,500				_			0.00%	
Annual District Filing Fee		175		175		175		_	100.00%	
Total Administration	-	72,062		11,438		10,349		1,089	14.36%	
		•		· · · · · · · · · · · · · · · · · · ·		· · · · · · · · · · · · · · · · · · ·		· · · · · · · · · · · · · · · · · · ·		
<u>Field</u>										
Contracts-Landscape		29,800		2,483		2,500		(17)	8.39%	
Electricity - General		11,600		967		116		851	1.00%	
R&M-Fountain		1,500		125		-		125	0.00%	
R&M Lake & Pond Bank		6,000		500		-		500	0.00%	
Mitigation Area Monitoring & Maintenance		2,700		225		-		225	0.00%	
Aquatic Maintenance		16,470		1,373		1,291		82	7.84%	
Aquatic Plant Replacement		2,000		167		-		167	0.00%	
Misc-Contingency		72,065		6,005		-		6,005	0.00%	
Total Field		142,135		11,845		3,907		7,938	2.75%	
TOTAL EVDENDITUDES		214 107		22 202		14 256		9,027	6 669/	
TOTAL EXPENDITURES		214,197		23,283		14,256		9,027	6.66%	
Excess (deficiency) of revenues										
Over (under) expenditures		-		(23,283)		(13,156)		10,127	0.00%	
Net change in fund balance	\$	-	\$	(23,283)	\$	(13,156)	\$	10,127	0.00%	
FUND BALANCE, BEGINNING (OCT 1, 2024)		322,654		322,654		322,654				
FUND BALANCE, ENDING	\$	322,654	\$	299,371	\$	309,498				
				<u></u>		<u></u>				

Notes to the Financial Statements

October 31, 2024

General Fund	
--------------	--

► <u>Assets</u>

- Cash and Investments The District has one Money Market and Checking account with Bank United.
- Accounts Receivable Overpayment on Burr & Forman invoice #1447186.
- **Deposits -** TECO utility deposits.

► <u>Liabilities</u>

■ Accounts Payable - Invoices for current month not paid in current month.

Notes to the Financial Statements

October 31, 2024

Financial Overview / Highlights

- ► General Fund expenditures are 7% of the Adopted budget.
- ► Significant variances explained below.

Variance Analysis

Account Name	nnual udget	A	YTD ctual	% YTD Budget	Explanation
Expenditures					
<u>Administrative</u>					
Insurance - General Liability	\$ 3,804	\$	3,596	95%	Egis insurance renewal for FY25.
Public Officials Insurance	\$ 3,458	\$	3,270	95%	Egis insurance renewal for FY25.
Annual District Filing Fee	\$ 175	\$	175	100%	Annual district filing fee paid in full.

Page 4

Statement of Revenues, Expenditures and Changes in Fund Balances

For the Period Ending October 31, 2024

ACCOUNT DESCRIPTION	AD	NNUAL DOPTED UDGET	YEAR TO DATE BUDGET	R TO DATE	VARIANCE (,	YTD ACTUAL AS A % OF ADOPTED BUD
REVENUES							
Interest - Investments	\$	-	\$ -	\$ -	\$	-	0.00%
Special Assmnts- Tax Collector		5,000	-	-		-	0.00%
TOTAL REVENUES		5,000	-	-		-	0.00%
<u>EXPENDITURES</u>							
Capital Expenditures & Projects							
Capital Reserve		11,684		 -		-	0.00%
Total Capital Expenditures & Projects		11,684		 -			0.00%
TOTAL EXPENDITURES		11,684	-	-		-	0.00%
Excess (deficiency) of revenues							
Over (under) expenditures		(6,684)	<u>-</u>	 -			0.00%
OTHER FINANCING SOURCES (USES)							
Contribution to (Use of) Fund Balance		(6,684)	-	-		-	0.00%
TOTAL FINANCING SOURCES (USES)		(6,684)		-		-	0.00%
Net change in fund balance	\$	(6,684)	\$ -	\$ <u>-</u>	\$		0.00%
FUND BALANCE, BEGINNING (OCT 1, 2024)		21,948	-	21,948			
FUND BALANCE, ENDING	\$	15,264	\$ -	\$ 21,948			

Debt Service Schedules

Statement of Revenues, Expenditures and Changes in Fund Balances

For the Period Ending October 31, 2024

ACCOUNT DESCRIPTION	ANNUAL ADOPTED BUDGET		YEAR TO DATE BUDGET		YEAR TO DATE ACTUAL		IANCE (\$) (UNFAV)	YTD ACTUAL AS A % OF ADOPTED BUD	
REVENUES									
Interest - Investments	\$	-	\$	-	\$	219	\$ 219	0.00%	
Special Assmnts- Tax Collector		259,890		-		-	-	0.00%	
Special Assmnts- Discounts		(10,396)		-		-	-	0.00%	
TOTAL REVENUES		249,494		-		219	219	0.09%	
EXPENDITURES									
<u>Administration</u>									
Misc-Assessment Collection Cost		5,198				-	<u>-</u>	0.00%	
Total Administration		5,198		-		-	 	0.00%	
Debt Service									
Principal Debt Retirement		185,000		-		-	-	0.00%	
Interest Expense		61,722				=	-	0.00%	
Total Debt Service		246,722		-		-	 -	0.00%	
TOTAL EXPENDITURES		251,920		-		-	-	0.00%	
Excess (deficiency) of revenues									
Over (under) expenditures		(2,426)				219	 219	-9.03%	
OTHER FINANCING SOURCES (USES)									
Contribution to (Use of) Fund Balance		(2,426)		-		-	-	0.00%	
TOTAL FINANCING SOURCES (USES)		(2,426)		-		-	-	0.00%	
Net change in fund balance	\$	(2,426)	\$		\$	219	\$ 219	-9.03%	
FUND BALANCE, BEGINNING (OCT 1, 2024)		52,878		-		52,878			
FUND BALANCE, ENDING	\$	50,452	\$		\$	53,097			

Supporting Schedules

Cash and Investment Report

ACCOUNT NAME	BANK NAME	INVESTMENT TYPE	MATURITY	YIELD	<u>B</u> .	<u>ALANCE</u>
GENERAL FUND						
Checking Account - Operating	Bank United	Public Funds Checking	N/A	0.00%	\$	50,710
PF Relationship Priced MMA	Bank United	Money Market	N/A	4.75%	\$	281,710
			GF Su	btotal	\$	332,420
Debt Service						
Series 2022 Revenue Fund	US Bank	Global Corp Trust Svcs	N/A	5.35%	\$	53,097
			Grand	Total	\$	385,517

MIRA LAGO WEST COMMUNITY DEVELOPMENT DISTRICT

Payment Register by Fund

For the Period from 10/01/24 to 10/31/24 (Sorted by Check / ACH No.)

Fund No.	Date	Payee	Invoice No.	Payment Description	Invoice / GL Description	G/L Account #	Amount Paid
GENERAL FUND - 001							
CHECK 001 001		EGIS INSURANCE ADVISORS EGIS INSURANCE ADVISORS	24430 24430	INSURANCE POLICY 100124634 INSURANCE POLICY 100124634	INSURANCE POLICY 10/01/24-10/01/25 INSURANCE POLICY	545002-51301 545008-51301	\$3,596.00 \$3,270.00
CHECK	# 100012					Check Total	\$6,866.00
001	10/09/24	OBSERVER MEDIA GROUP,INC.	24-02861H	LEGAL AD	LEGAL AD 09/20/24	548002-51301	\$70.00
	# 100013					Check Total	\$70.00
001	10/09/24	PINE LAKE NURSERY INC	5122	MAINTENANCE OCT 2024	Contracts-Landscape	534050-53901	\$2,499.99
CHECK	# 100014					Check Total	\$2,499.99
001	10/31/24	CROSSCREEK ENVIROMENTAL INC	18711	STORMWATER POND MAINT	Aquatic Maintenance	546995-53901	\$1,291.00
CHECK	# 100015					Check Total	\$1,291.00
001	10/31/24	INFRAMARK LLC	135436	OCT 2024 MGMNT SVCS	MANAGEMENT FEE OCT 2024	531027-51201	\$3,292.00
CHECK	# DD1044					Check Total	\$3,292.00
001	10/18/24	TECO ACH	092724-7989 ACH	SVC PRD 08/22/24-09/23/24	Electricity - General	543006-53901	\$150.91
CHECK	# DD1045					Check Total	\$150.91
001	10/18/24	TECO ACH	092724-7815 ACH	SVC PRD 08/22/24-09/23/24	Electricity - General	543006-53901	\$491.74
						Check Total	\$491.74
						Fund Total	\$14,661.64

Total Checks Paid \$14,661.64